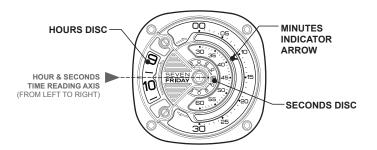
INSTRUCTIONS - M2B

DISPLAY

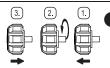


> All 3 discs rotate clockwise

AUTOMATIC MOVEMENT - MIYOTA 8215 - MADE IN JAPAN

WINDING THE MAINSPRING

Automatic winding watch can also be hand winded by turning the crown clockwise in normal position. Wind 15-20 times and it will start to move, after slightly shaking.

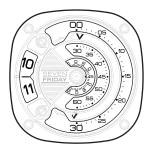


SETTING THE TIME

- 1. Pull the crown out to the 2nd Click Time setting position.
- 2. Turn the crown to set hour and minute disc.
- 3. After the time has been set, push the crown back to the normal position.

TIME READING DISPLAY (12h)

EXAMPLE 1



(10:30:45)

HOURS: (10AM OR PM)

MINUTES: (30MIN

SECONDS: (45S)

EXAMPLE 2



6:40:15)

HOURS: (GAM OR PM

MINUTES: (40MIN

SECONDS: (155)