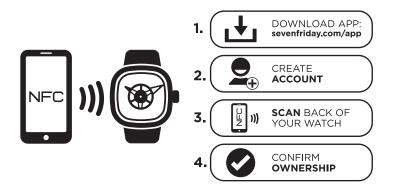
## INDUSTRIAL SKILLS by:

# SEVEN FRIDAY

# **M-SERIES**

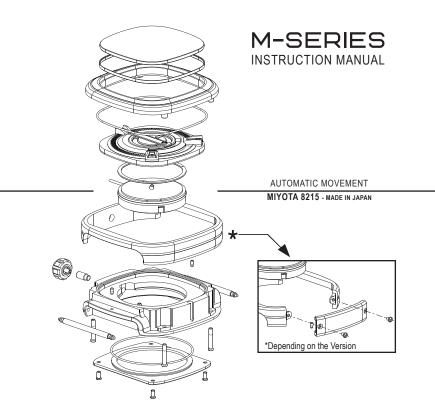
# NFC AUTHENTICATION & REGISTRATION:

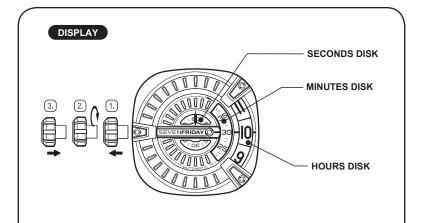


**SEVENFRIDAY** watches guarantee authenticity through scanning the integrated NFC chip, which is readable by NFC enabled devices\*.

Download the **SEVENFRIDAY** app, scan to ensure authenticity, create your account and register as the official owner.

\*The chip is completely passive, data exchange is activated and powered by the device from close distance of 2-5mm. iPhones are not NFC enabled devices.



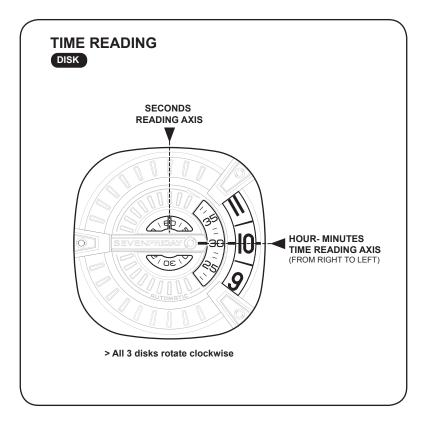


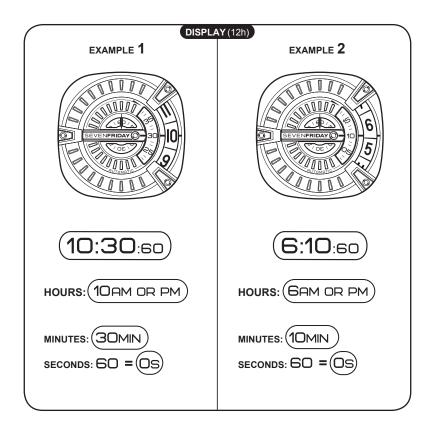
#### WINDING THE MAINSPRING

Automatic winding watch can also be hand winded by turning the crown clockwise in normal position. Wind 15-20 times and it will start to move, after slightly shaking.

### SETTING THE TIME

- 1. Pull the crown out to the 2nd Click Time setting position.
- 2. Turn the crown to set hour and minute disk.
- 3. After the time has been set, push the crown back to the normal position.





## WWW.SEVENFRIDAY.COM

All rights reserved to SEVENFRIDAY®, unless stated otherwise, this manual is forbidden to be duplicated, published or modified for any purpose or reason.