

PRODUCT CATALOG





For over 50 years, Correll has been manufacturing the highest quality folding tables and other innovative products at our headquarters located in Charleston, Arkansas. Whether for schools, medical, education, or hospitality, you can be sure of the strictest quality control and best customer care in the industry.

With Correll's Quick Ship Program, eligible products are shipped within one to three days for time-sensitive orders.

At Correll, our outstanding customer service and helpful sales staff make it easy to place orders for all your product needs.

CONTACT US

479.965.2247 local 800.654.8583 toll free P.O. Box 417, Charleston, Arkansas 72933 info@correllinc.com www.correllinc.com







QUICK-SHIP PROGRAM: QUICK-SHIP PROGRAM: QUICK-SHIP PROGRAM: All Quick-Ship items are normally in stock, and will be shipped within 1 to 3 business days from receipt of order. Most of our Quick-Ship orders go out within 1 business day. Quick-Ship quantities are limited to 12 per SKU, however, larger quantities of some items may be available, or we may be able to expedite your order, depending on the product and season. Please contact us for availability. All Quick-Ship orders must specify "Quick-Ship" or "QSP", otherwise, normal lead time will apply.



CUSTOM BUILT-TO-ORDER: Built-to-Order products are NOT in stock, but are instead built from stock components to each customer's specified size, and Standard or Optional color combination. Items listed as Custom BTO will normally ship in 5 Business Days from receipt of order, but due to the wide variety of possible combinations available, order sizes, carrier pickup schedules, and seasonal variations in lead times, shipment in 5 days is not guaranteed. BTO order priority will be given to customers promoting Correll Items as Custom BTO in their Catalogs or Web Sites.



Special Order Colors, or Custom Features,

eks	2–21
ables	22–25
	26–29
	30–37
& Desks	38–55
	56–59
	60–67

STANDARD LEAD TIME: All other Standard Color Combinations in this Price List will normally ship within 5 to 10 Business Days from receipt of order. Allow approximately 5 additional days for Optional Colors or Features. Lead time will be quoted for



- For lightweight, easy-handling, heavy duty commercial use, where top may be exposed to food, crayons, markers, paints, chemicals, and other stains
- Lightweight, waterproof, & virtually indestructible with a one piece plastic top
- Top color fully permeates the plastic and will not wear off
- Mar-proof plastic foot caps and automatic lock-open mechanism on all tables
- Strong steel "ladder" frame
- 30" x 60", 30" x 72", 30" x 96", and 60" round tables use 11/4" skirt clips, other sizes require "stick-on" Velcro tape or spots



FOLDING TABLES & CHAIRS Commercial Blow-Molded Plastic

QSP
SIZE
18 x 72
24 x 48
30 x 60
30 x 72
30 x 96
60 Round



ADJUSTABLE HE	
22" to 32" in 1" inc	rements
MODEL	SIZE
RA2448	24 x 48
RA3060	30 x 60
RA3072	30 x 72
RA3096*	30 x 96

QSP 12 units or less, normally ship in 1-3 business days. 3-5 business days for short adjustable leg.

Heavy Duty, Commercial Injection Molded Chairs

- Injection molded seat & back, 7/8" round tube frame with front & rear double riveted leg stretcher
- Seat is fully supported by steel frame
- Nest for stacking
- Same stain resistance as our tables



TOP FRAME

top Frame







STANDARD COLOR COMBINATIONS

GRAY GRANITE	MOCHA GRANITE	*R1872, R60, F & RA3095 ava	, ,
BLACK	BROWN	GRAY GRANITE or	
RED	BLUE	YELLOW	GREEN
BLACK	BLACK	BLACK	BLACK

COUNTER/STANDING HEIGHT FOLDING TABLES Commercial Blow-Molded Plastic



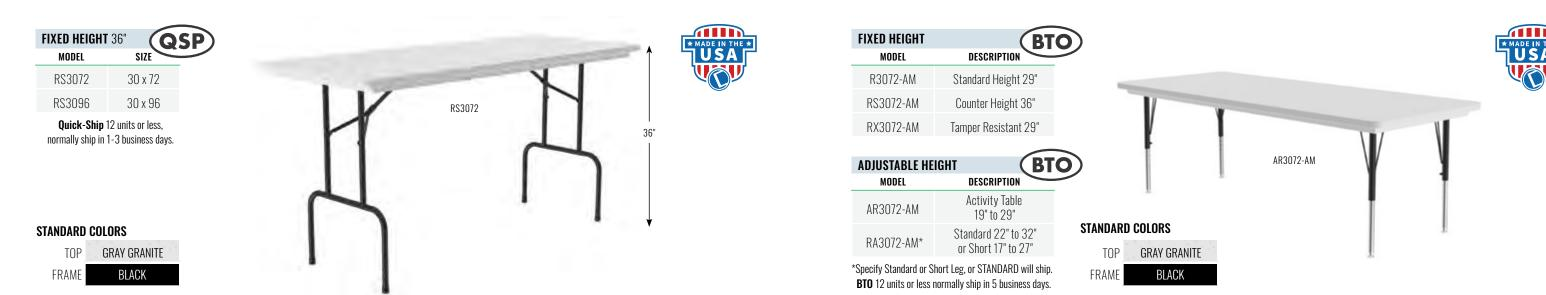
Standard Table Features

- Heavy-duty plastic table design for tough, commercial use
- Waterproof, scratch, and stain resistant for years of service
- 36" height is comfortable standing height for laundry, office, food prep, shop, or mail room

The one-piece R-Series plastic top tables are designed for heavy-duty rigorous commercial use making them the perfect choice for food preparation, and laundry room or shop use. The R-Series ables are waterproof and resistant to oil, acids, cleaning compounds, and chemicals. The color fully permeates the plastic and will not scratch or wear off. The heavy-duty R-Series tables are also available with a permanent anti-microbial treatment for food service use.

Standard Table Features

- Designed for heavy-duty commercial use day in and day out
- Anti-microbial compound is not a coating and will not wear off
- Available in multiple heights including fixed and adjustable options.





Correll uses an Anti-Microbial compound that is FDA and EU approved and is specifically designed to be mixed with plastic prior to molding. This compound provides homogeneous protection throughout the entire structure of the top material, just not the surface. It will never wear off, scratch off, or wash off. This compound includes silver which is known to kill 99% of bacteria within 24 hours of contact and remains in effect over the lifetime of the product. Silver does not harm human tissue.



- Tamper Resistant Folding Tables for use in correctional facilities, offices, schools, and other adverse environments
- One-piece blow molded plastic tops are waterproof, chemical, stain, and impact resistant, more durable than ABS at half the cost
- Legs are welded & riveted, with non-removable foot caps
- Tops are attached to steel ladder frame with tamper-proof screws
- Meets ANSI-BIFMA, California Air Quality (CARB) (CPSIA)
 Product Safety Standards
- Matching color chairs have injection-molded seats and backs, with steel frames, fold for handling and storage. NOTE: chairs are not tamper resistant



TAMPER RESISTANT FOLDING TABLES Commercial Blow-Molded Plastic



FIXED HEIGHT	
Standard 29"	
MODEL	SIZE
RX1872	18 x 72 Seminar
RX2448	24 x 48
RX3060	30 x 60
RX3072	30 x 72
RX3096	30 x 96
RX60R	60 Round

TABLE & CHAIR TR	UCKS
MODEL	STYLE-CAPACITY
T3072	Flat Stack, 12–16
T3096	Flat Stack, 12–16
T6060	Flat Stack, 7 Round
T3648	Edge Stack, 7–10
C84	Hanging, 60–84 Chairs

INJECTION-MOLDED FOLDING CHAIRS		
MODEL	PACK	
RC350	4	


STANDARD COLOR COMBINATIONS

TOP	GRAY GRANITE	MOCHA GRANITE
FRAME	BLACK	BROWN

WARNING: While these tables are designed to be tamper-resistant, they are NOT indestructible. Not recommended for use in high security, unsupervised, or potentially violent environments. Correll Inc. assumes no liability for use of this product. Chairs and trucks are not tamper-resistant.







- Tables have plastic tops and steel frames
- Chairs have seats and backs, with steel frames
- Plastic top is waterproof, stain and chemical resistant
- Top color fully permeates the plastic and will not wear off
- The Econoline Plastic Fold-in-Half Table folds to only 30" x 36" for easier handling, storage, and transportation, and fits in most car trunks or behind the seat

These durable yet lightweight plastic folding tables are waterproof. The plastic tops are scratch, stain, and chemical resistant. These tables have a variety of uses and are convenient to have on hand for parties, tailgating, picnics, games, and even camping. The CP3072FM table folds in the middle to easily fit in most vehicle trunks or behind the seat and features a convenient carrying handle.

FOLDING TABLES & CHAIRS Economy Blow-Molded Plastic






FIXED HEIGHT		(Q.
Standard 29"		
MODEL	STYLE	SIZE
CP2448	Folding	24 x 48
CP3060	Folding	30 x 60
CP3072	Folding	30 x 72
CP3096	Folding	30 x 96
CP48	Folding	48 Round
CP60	Folding	60 Round
CP72	Folding	71 Round
CP3072FM	Fold-in-Half	30 x 72
FOLDING CHA	IRS	Q
MODEL	SIZE	PACK
RC400	30 x 72	4
QSP Any quantity	normally ships in	1-3 business days.
STANDARD CO	LORS	
TOP	GRAY GRANIT	ſE

FRAME

CHARCOAL



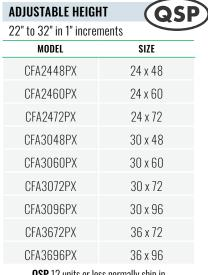


- High-pressure top on 3/4" high density particle board core, with backer sheet
- 1" 18 gauge steel pedestal legs on rectangular tables
- 11/8" 14 gauge steel wishbone legs on round tables
- 1 ⁵/8" one-piece steel apron
- Mar-proof plastic foot caps and edge molding

- Automatic lock-open mechanism
- Custom fixed height, 22" to 39" (not available on 18" wide or round tables)
- Short adjustable height leg, 17" to 27" Same price, not quick-ship, add –S to model #

We can also provide any other, currently available, high-pressure laminates. Call factory for prices.

FIXED HEIGHT	(QSP)
Standard 29"	
MODEL	SIZE
CF1848PX	18 x 48
CF1860PX	18 x 60
CF1872PX	18 x 72
CF1896PX	18 x 96
CF2448PX	24 x 48
CF2460PX	24 x 60
CF2472PX	24 x 72
CF2496PX	24 x 96
CF3048PX	30 x 48
CF3060PX	30 x 60
CF3072PX	30 x 72
CF3096PX	30 x 96
CF3672PX	36 x 72
CF3696PX	36 x 96
CF48PX	48 Round
CF60PX	60 Round



QSP 12 units or less normally ship in 1–3 business days. Select sizes in Walnut.

STANDARD COLOR COMBINATIONS

ТОР	WALNUT	MEDIUM OAK	BLACK GRANITE	GRAY GRANITE	FUSION MAPLE	NEW ENGLAND DRIFTWOOD	COLONIAL HICKORY
T-MOLD	BLACK	BROWN	BLACK	GRAY	BROWN	BLACK	BLACK
FRAME	BROWN	BROWN	BLACK	GRAY	BROWN	BLACK	BLACK
TOP	SAVANNAH SAND	MONTANA GRANITE	RED	WHITE	BLUE	YELLOW	GREEN
T-MOLD	BLACK	BLACK	BLACK	BLACK	BLACK	BLACK	BLACK
FRAME	BLACK	BLACK	BLACK	BLACK	BLACK	BLACK	BLACK


FOLDING TABLES Deluxe High-Pressure











Commercial ³/₄" Top Folding Table Features

- ¾" two-sided, dent, scratch, & water resistant thermal fused laminate top
- 1" 18 gauge steel pedestal legs on rectangular tables
- 1" 18 gauge wishbone legs on round tables
- 1 ⁵/8" one piece stee<u>l</u> apron
- Mar-proof plastic foot caps & edge molding

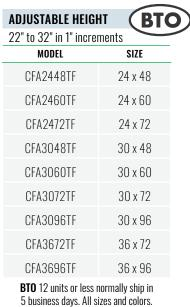
- Automatic lock-open mechanism
- Custom fixed height, 22" to 39" (not available on 18" wide or round tables)
- Short adjustable height leg, 17" to 27" Same price. No QSP. Add –S to model #

FOLDING TABLES Commercial Laminate

GRAY

GRAY

	\sim
FIXED HEIGHT	BTO
Standard 29" MODEL	SIZE
CF1848TF	18 x 48
CF1860TF	18 x 60
CF1872TF	18 x 72
CF1896TF	18 x 96
CF2448TF	24 x 48
CF2460TF	24 x 60
CF2472TF	24 x 72
CF2496TF	24 x 96
CF3048TF	30 x 48
CF3060TF	30 x 60
CF3072TF	30 x 72
CF3096TF	30 x 96
CF3672TF	36 x 72
CF3696TF	36 x 96
CF48TF	48" Round
CF60TF	60" Round



STANDARD COLOR COMBINATIONS

TOP	WALNUT	MEDIUM OAK	BLACK GRANITE
T-MOLD	BLACK	BROWN	BLACK
FRAME	BROWN	BROWN	BLACK







FOLDING TABLES Solid Plywood Core, Deluxe High-Pressure

FIXED HEIGHT		
Standard 29"		
MODEL	SIZE	
PC1860P	18 x 60	
PC1872P	18 x 72	
PC1896P	18 x 96	
PC2448P	24 x 48	
PC2460P	24 x 60	
PC2472P	24 x 72	
PC2496P	24 x 96	
PC3060P	30 x 60	
PC3072P	30 x 72	
PC3096P	30 x 96	
PC3672P	36 x 72	
PC3696P	36 x 96	
PC60P	60 Round	



ADJUSTABLE HEIGHT		
22" to 32" in 1"	increments	
MODEL SIZE		
PCA3060P	30 x 60	
PCA3072P	30 x 72	
PCA3096P	30 x 96	
PCA3672P	36 x 72	
PCA3696P	36 x 96	



Standard Table Features

- ¾" thick plywood core, with .08" premium high-pressure top and Masonite backer sheet
- Lightest weight wood core table available
- \cdot 7/8" total top thickness
- 1" 18 gauge steel pedestal legs on rectangular tables
- 11/8" 14 gauge steel wishbone legs on round and oval tables
- Mar-proof plastic foot caps & edge molding
- Automatic lock-open mechanism

Our premium folding tables are ideal for catering and banquet uses where durability and reliability are a must. These tables feature a heavy duty 3/4" plywood core and will provide years of rigorous service for restaurants, catering, banquet facilities, and a variety of other hospitality uses.

STANDARD COLOR COMBINATIONS

TOP	WALNUT	MEDIUM OAK
T-MOLD	BLACK	BROWN
FRAME	BROWN	BROWN



FOLDING TABLES Econoline Melamine

FIXED HEIGHT	Q
Standard 29"	G
MODEL	SIZE
CF1848M	18 x 48
CF1860M	18 x 60
CF1872M	18 x 72
CF1896M	18 x 96
CF2448M	24 x 48
CF2460M	24 x 60
CF2472M	24 x 72
CF2496M	24 x 96
CF3048M	30 x 48
CF3060M	30 x 60
CF3072M	30 x 72
CF3096M	30 x 96
CF3672M	36 x 72
CF3696M	36 x 96
CF48MR	48 Round
CF60MR	60 Round

ADJUSTABLE HEIGH		SP)
22" to 32" in 1" increi		
MODEL	SIZE	
CFA2448M	24 x 48	
CFA2460M	24 x 60	
CFA2472M	24 x 72	
CFA3048M	30 x 48	
CFA3060M	30 x 60	
CFA3072M	30 x 72	
CFA3096M	30 x 96	
CFA3672M	36 x 72	
CFA3696M	36 x 96	
NSP 12 units or loss	normally ship	

QSP 12 units or less normally ship in 1-3 business days. Walnut only.

STANDARD COLOR COMBINATIONS

TOP	WALNUT	MEDIUM OAK	BLACK GRANITE
T-MOLD	BLACK	BROWN	BLACK
FRAME	BROWN	BROWN	BLACK



Standard Table Features

- Melamine top on ⁵/8" high density particle board core
- 1" 18 gauge steel pedestal legs on rectangular tables
- 11/8" 14 gauge steel wishbone legs on round tables
- 1 ⁵/₈" one-piece steel apron
- Mar-proof plastic foot caps & edge molding

- Automatic lock-open mechanism
- Custom fixed height, 22" to 39" (not available on 18" wide or round tables)
- Short adjustable height leg, 17" to 27". Same price, not quick-ship, add –S to model #





KEYBOARD HEIGHT FOLDING TABLES Commercial Laminate

KEYBOARD HEIGHT FOLDING TABLES Econoline Melamine

Standard Table Features

- Same features as our Commercial Laminate Tables on Page 12, but in convenient 26 1/2" keyboard height
- Nylon faced leveling glides instead of foot caps
- 24" x 36" also available in 29" table height
- Heavy duty, commercial grade tables two-sided thermal fused laminate tables
- Optional locking casters available (Caster Kit adds 2" to height)



Standard Table Features

- Same features as our Econoline Melamine Tables on Page 16, but in convenient 261/2" keyboard height
- Nylon faced leveling glides instead of foot caps
- 24" x 36" also available in 29" table height
- These tables are ideal for multiple applications
- Optional locking casters available (Caster Kit adds 2" to height)







Standard Table & Chair Truck Features

- Heavy gauge 2" x 2" welded angle iron construction
- 2 fixed, and 2 swivel casters, with 4" diameter no-mar industrial plastic wheels
- 16 gauge 1" diameter steel handles

C84 and C84-C Only

- 1" x 2" steel tube frame, with 1" diameter hanging rods, 72" tall, holds high-back chairs
- Same casters as above, but all four swivel
- If purchased separately, the coat rack kit may require drilling four holes to field-install

TABLE TRUCKS		QSP
Rectangular Tab	oles, FLAT STAC	CKING
MODEL	SIZE	APROX CAPACITY
T3072	30 x 72	12 – 16
T3096	30 x 96	12 – 16

Rectangular Tables, EDGE STACKING			
MODEL	SIZE	APROX CAPACITY	
T282	28 x 72	10	
T288	28 x 98	10	
T3648	36 x 48	7 – 10	

Round Tables, EDGE STACKING

MODEL	SIZE	APROX CAPACITY
T6060	24 x 48	7 – 10
T456	28 x 55	7 – 10
T4896U	28 x 48	7 – 10

T6060 holds 4' & 5' round tables only T456 holds 4', 5', & 6' round tables T4896U holds 4' & 5' round tables, & rectangular tables from 18" x 60" to 36" x 96" (patent pending). T6060, T456 and T4896U trucks hold approximately 7 R-Series, 8 wood core, or 10 CP-Series tables, each.

CHAIR TRUCK	QSE		
Folding Chairs,	STANDING		
MODEL	SIZE	APROX CAPACITY	
C1972	19 x 72	26 - 29	
C1996	19 x 96	35 - 38	
Folding Chairs, STACKING			
MODEL	SIZE	APROX CAPACITY	
C1940	18 x 40	16 – 20	
Folding Chairs, HANGING			
MODEL	SIZE	APROX CAPACITY	
C84	31 x 68 x 72H	60 – 84 Chairs	
C84-C	31 x 68 x 72H	60 - 84 Coats	
QSP 12 units or less normally ship in 1-3 business days.			

Table & Chair Truck Colors

FRAME	GRAY	BROWN
	C84 & C84C	All others

TRUCKS for Folding Tables & Chairs









OFF-SET LEG FOLDING SEMINAR TABLES Deluxe High-Pressure



Standard Table Features

- making underneath the table completely open, and leaving nothing to interfere with the user's leg room



STANDARD COLOR COMBINATIONS

TOP	WALNUT	MEDIUM OAK	BLACK GRANITE	GRAY GRANITE	FUSION MAPLE	NEW ENGLAND DRIFTWOOD	COLONIAL HICKORY	SAVANNAH SAND	MONTANA GRANITE
T-MOLD	BLACK	BROWN	BLACK	GRAY	BROWN	BLACK	BLACK	BLACK	BLACK
FRAME	BROWN	BROWN	BLACK	GRAY	BROWN	BLACK	BLACK	BLACK	BLACK

OFF-SET LEG FOLDING SEMINAR TABLES Commercial Laminate

FIXED HEIGHT Standard 29"		BTO
MODEL	SIZE	SEATS
ST1860TF	18 x 60	2
ST1872TF	18 x 72	3
ST1896TF	18 x 96	4
ST2460TF	24 x 60	2
ST2472TF	24 x 72	3
ST2496TF	24 x 96	4



BTO 12 Units or less normally ship in 5 business days. All colors and sizes.

STANDARD COLOR COMBINATIONS

TOP	WALNUT	MEDIUM OAK	BLACK GRANITE	
T-MOLD	BLACK	BROWN	BLACK	
FRAME	BROWN	BROWN	BLACK	

Standard Table Features

- These tables have a knife-lock folding mechanism which is attached to the back upright, making underneath the table completely open,

OFF-SET LEG FOLDING SEMINAR TABLES Dry Erase Markerboard

FIXED HEIGHT			
Standard 29"			
MODEL	SIZE	SEATS	
ST1860DE	18 x 60	2	
ST1872DE	18 x 72	3	STANDARD COLORS
ST1896DE	18 x 96	4	
ST2460DE	24 x 60	2	TOP FROSTY WHIT
ST2472DE	24 x 72	3	T-MOLD BLACK
ST2496DE	24 x 96	4	FRAME BLACK

Standard Table Features

- Same features and construction as our deluxe high-pressure ³/₄" commercial laminate
- making underneath the table completely open,
- Dry Erase top for fun and function!







- mechanism, which makes underneath the table completely open,

Standard Table Features

FIXED HEIGHT	(BTC
Standard 29"		
MODEL	SIZE	SEATS
SP1860TF	18 x 60	2
SP1872TF	18 x 72	3
SP1896TF	18 x 96	4
SP2460TF	24 x 60	2
SP2472TF	24 x 72	3
SP2496TF	24 x 96	4
ADJUSTABLE H		BTO
22" to 30" in 1" in	ncrements	
MODEL	SIZE	SEATS
SPA1860TF	18 x 60	2
SPA1872TF	18 x 72	3
SPA1896TF	18 x 96	4
SPA2460TF	24 x 60	2
SPA2472TF	24 x 72	3
SPA2496TF	24 x 96	4
BTO 12 units or l 5 business days.		





*Available ONLY on 24" Adjustable Height Tables Adds 2" to height

STANDARD COLOR COMBINATIONS

TOP	WALNUT	MEDIUM OAK	BLACK GRANITE
T-MOLD	BLACK	BLACK	BLACK
FRAME	BLACK	BLACK	BLACK

FIXED HEIGHT Standard 29" MODEL	SIZE	BTC
SP1860PX	18 x 60	2
SP1872PX	18 x 72	3
SP1896PX	18 x 96	4
SP2460PX	24 x 60	2
SP2472PX	24 x 72	3
SP2496PX	24 x 96	4
ADJUSTABLE		BTC
22" to 30" in 1" MODEL	increments SIZE	SEATS
SPA1860PX	18 x 60	2
SPA1872PX	18 x 72	3
SPA1896PX	18 x 96	4
SPA2460PX*	24 x 60	2
SPA2472PX*	24 x 72	3
SPA2496PX*	24 x 96	4
BTO 12 units or 5 busi Walnut, Black Gra	ness days.	

STANDARD COLOR COMBINATIONS

TOP	WALNUT	MEDIUM OAK	BLACK GRANITE	GRAY GRANITE	FUSION MAPLE	NEW ENGLAND DRIFTWOOD	COLONIAL HICKORY	SAVANNAH SAND	MONTANA GRANITE
T-MOLD	BLACK	BLACK	BLACK	BLACK	BLACK	BLACK	BLACK	BLACK	BLACK
FRAME	BLACK	BLACK	BLACK	BLACK	BLACK	BLACK	BLACK	BLACK	BLACK

- mechanism, which makes underneath the table completely open,







FLIP TOP NESTING TABLES Deluxe High-Pressure

FLIP TOP NESTING TABLES Commercial Laminate



Standard Table Features

- 1¼" high-pressure top, with backer sheet and extra support on 60" and longer sizes
- Modesty panel frame with wire management
- Adjustable height. Can be set at keyboard or desk height, or any of 9 heights, from 23" to 31" in 1" increments
- Comes with both large, easy to use height adjustment knobs for fast height changes, and set screws for maximum tamper resistance. Set screw wrench included
- 2 regular and 2 locking casters
- Tops fold to less than 4" for compact storage



Standard Table Features

- 1¹/₄" double-sided commercial thermal fused laminate and extra support on 60" and longer sizes
- Modesty panel frame with wire management
- Adjustable height. Can be set at keyboard or desk height, or any of 9 heights, from 23" to 31" in 1" increments



ADJUSTABLE	HEIGHT (BTO				
23" to 31" in 1" increments						
MODEL	SIZE	SEATS				
FT2448TF	24 x 48	2				
FT2448TFHR	24 x 48 Half Rnd	3				
FT2460TF	24 x 60	2				
FT2472TF	24 x 72	3				
	ts or less normally shi days. All sizes and colo					



STANDARD COLORS COMBINATIONS

TOP	WALNUT	MEDIUM OAK	BLACK GRANITE
T-MOLD	BLACK	BLACK	BLACK
FRAME	BLACK	BLACK	BLACK

- Comes with both large, easy to use height adjustment knobs for fast height changes, and set screws for maximum tamper resistance. Set screw wrench included
- 2 regular and 2 locking casters
- Tops fold to less than 4" for compact storage

INE ARTS **FLIP TOP NESTING TABLES** Econoline Melamine The second second 1

Standard Table Features

- ¾" melamine top, with extra support on 60" and longer sizes
- H-frame
- Adjustable height, can be set at keyboard or desk height, or any of 9 heights, from 23" to 31" in 1" increments
- Height adjusts with set screws for secure and tamper resistant height changes, wrench included
- $\,\cdot\,$ Two regular and two locking casters tops fold to less than 3 $^{1\!/\!2''}$ for compact storage

Standard Table Features

- 11/4" high-pressure dry erase markerboard top, with backer sheet and extra support on 60" and longer sizes
- Modesty panel frame with wire management
- Adjustable height. Can be set at keyboard or desk height, or any of 9 heights, from 23" to 31" in 1" increments

3

	1" increments	BTO				-	* MADE IN THE *
MODEL	SIZE	SEATS					
FT2448M	24 x 48	2			r		C
FT2448MR	24 X 48 Half Rnd	3		FT2472M			
FT2460M	24 x 60	2			-		
FT2472M	24 x 72	3					
	ck Granite, and Gray Gi				J	FT2448MR	Y
ТОР	WALNUT	MEDIUM OAK	BLACK GRANITE	GRAY GRANITE			
T-MOLD	BLACK	BLACK	BLACK	BLACK			
FRAME	BLACK	BLACK	BLACK	BLACK			

ADJUSTABL	E HEIGHT	
23" to 31" in	1″ increments	
MODEL	SIZE	SEATS
FT2448DE	24 x 48	2
FT2448DEHR	24 x 48 Half Rnd	3
FT2460DE	24 x 60	2

FT2472DE 24 x 72



МІХ	TOP	FROSTY WHI	TE DRY ERASE
&	L	BLACK	GRAY
	Select T-MOLD	RED	BLUE
MATCH		YELLOW	GREEN
		If T-Mold color not spe	cified, BLACK will ship.
	FRAME	BLACK	ALL have a BLACK FRAM



- Comes with both large, easy to use height adjustment knobs for fast height changes, and set screws for maximum tamper resistance. Set screw wrench included
- 2 regular and 2 locking casters
- Tops fold to less than 4" for compact storage



IXED HEIGHT	BTO
3i-Level*	\bigcirc
MODEL	SIZE
BL3048	30 x 48
BL3060	30 x 60
BL3072	30 x 72
*specify keyboar	d on L, R, or Cntr
Standard Heigh	t 29"
MODEL	SIZE
WS2436	24 x 36
WS2448	24 x 48
WS2460	24 x 60
WS2472	24 x 72
WS3048	30 x 48
WS3060	30 x 60
WS3072	30 x 72
WS3060TR	30 x 60 Trap
Keyboard Heigh	nt 26½"
MODEL	SIZE
CS2436	24 x 36
CS2448	24 x 48

24 x 60

24 x 72

30 x 48

30 x 60

30 x 72

CS3060TR 30 x 60 Trap BTO 12 units or less normally ship in 5 business days. Black Granite and Gray Granite.

CS2460 CS2472

CS3048

CS3060

CS3072



	HEIGHT (BTC
21" to 29" in 1" i	ncrements
MODEL	SIZE
CSA2436	24 x 36
CSA2448	24 x 48
CSA2460	24 x 60
CSA2472	24 x 72
CSA3048	30 x 48
CSA3060	30 x 60
CSA3072	30 x 72
CSA3060TR	30 x 60 Trap



Standard Table Features

- High-pressure tops with backer sheet, 1 1/4" thick.
- Tops match our high-pressure folding tables and activity tables.
- Sturdy all steel frames, with adjustable nylon glides.
- Fixed height desks have steel modesty panels with wire management trough on inside bottom edge.
- Modesty panels have one wire management hole on all 36" and 48" long desks, and two holes on 60" and 72" desks.
- Adjustable height desks come with both tamper proof set screws and large easy to use, plastic knobs.
- Bi-level desks come with one 10"x22" keyboard tray, a second tray is available on the 30"x60" and the 30"x72" units

These computer and student desks have the features and benefits our customers ask for and appreciate: sturdy 1¼" thick high-pressure top with backer sheet and all steel frames. Many models* feature a steel modesty panels with cord management channel on the inside bottom edge.

*The adjustable desks do not have modesty panels.



Optional Features: Casters (4) Second keyboard tray on BL3060 or BL3072 • Wire management grommet in top (2 required on 60" & 72")

AII	hav

COMPUTER & STUDENT DESKS Deluxe High-Pressure



Select T-MOLD If not specified, BLACK will ship.

GRAY	BLACK		
GRANITE	GRANITE	BLACK	WALNUT
COLONIAL HICKORY	SAVANNAH SAND	MEDIUM OAK	FUSION MAPLE
CHERRY	RED	NEW ENGLAND DRIFTWOOD	COLONIAL HICKORY
YELLOW	GREEN	MAHOGANY	CHERRY
ave a BLACK FRAME	BLACK		

COMPUTER & STUDENT DESKS Commercial Laminate



Standard Table Features

- Two-sided commercial grade thermal fused laminate, 1 ¼" thick.
- Tops match our commercial laminate folding tables and activity tables.
- Sturdy all steel frames, with adjustable nylon glides.
- Fixed height desks have steel modesty panels with wire management trough on inside bottom edge.
- Modesty panels have one wire management hole on all 36" and 48" long desks, and two holes on 60" and 72" desks.
- Adjustable height desks come with both tamper proof set screws and large easy to use, plastic knobs.
- Bi-level desks come with one 10"x22" keyboard tray, a second tray is available on the 30"x60" and the 30"x72" units.

These computer and student desks have the features and benefits our customers ask for and appreciate: sturdy 1¼" thick two-sided thermal fused laminate top with backer sheet and all steel frames. Many models* feature a steel modesty panels with cord management channel on the inside bottom edge.

*The adjustable desks do not have modesty panels.

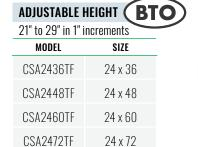


Optional Features: • Casters (4) • Second keyboard tray on BL3060TF or BL3072TF

• Wire management grommet in top (2 required on 60" & 72")

FIXED HEIGHT	BTO
Bi-Level*	
MODEL	SIZE
BL3048TF	30 x 48
BL3060TF	30 x 60
BL3072TF	30 x 72
Specify keyboard	on L, R, or Center
Standard Heigh	t 29"
MODEL	SIZE
WS2436TF	24 x 36
WS2448TF	24 x 48
WS2460TF	24 x 60
WS2472TF	24 x 72
WS3048TF	30 x 48
WS3060TF	30 x 60
WS3072TF	30 x 72
WS3060TFTR	30 x 60 Trap
Keyboard Heigh	it 26½"
MODEL	SIZE
CS2436TF	24 x 36
CS2448TF	24 x 48
CS2460TF	24 x 60
CS2472TF	24 x 72
CS3048TF	30 x 48
CS3060TF	30 x 60
CS3072TF	30 x 72
CS3060TFTR	30 x 60 Trap





CSA3048TF

CSA3060TF

CSA3072TF

CSA3060TFTR 30 x 60 Trap

BTO 12 units or less normally ship in

5 business days. All sizes and colors.

30 x 48

30 x 60

30 x 72

TOP T-MOLD

FRAME



STANDARD COLOR COMBINATIONS

WALNUT	MEDIUM OAK	BLACK GRANITE	GRAY GRANITE
BLACK	BLACK	BLACK	BLACK
BLACK	BLACK	BLACK	BLACK



COMPUTER & STUDENT DESKS Econoline Melamine

	\frown
FIXED HEIGHT	(BTO)
Standard Height 2	9"
MODEL	SIZE
WS2448M	24 x 48
WS2460M	24 x 60
WS3060M	30 x 60
WS3072M	30 x 72
WS3060MTR	30 x 60 Trap
Keyboard Height 2	261⁄2"
MODEL	SIZE
CS2448M	24 x 48
CS2460M	24 x 60

MODEL	SIZE
CS2448M	24 x 48
CS2460M	24 x 60
CS3060M	30 x 60
CS3072M	30 x 72
CS3060MTR	30 x 60 Trap

ADJUSTABLE HE	IGHT BTO
21" to 29" in 1" incl	rements
MODEL	SIZE
CSA2448M	24 x 48
CSA2460M	24 x 60
CS3060M	30 x 60
CSA3072M	30 x 72
CSA3060MTR	30 x 60 Trap
BTO 12 units or les 5 busines Walnut, Black Granit	ss days.

CSA3060MTF

Standard Table Features

- Melamine top on $1^{1/8}$ high-density particle board core
- Melamine tops have a harder and smoother writing surface than real wood furniture
- Sturdy all steel frames with adjustable leveling glides
- Desk & keyboard height tables have steel modesty panels with 1 wire management hole on 24 x 48 and 30 x 60 trapezoid, and 2 on all other sizes, plus wire management trough on inside bottom edge
- Adjustable height (CSA) tables have H-frames, and adjust from 21" to 29" in 1" increments, with tamper resistant set screws

Correll is an industry leader in the production of our melamine table tops for computer and training. These econoline tables feature a 11/8" high-density particle board core. Our melamine tops provide a firm and smooth writing surface. The desk and keyboard height tables feature a steel modesty panel with either one or two cord management openings, depending on the size. With proper care, these tables will provide years of useful service.

STANDARD COLOR COMBINATIONS

TOP	WALNUT	MEDIUM OAK	BLACK GRANITE
T-MOLD	BLACK	BLACK	BLACK
FRAME	BLACK	BLACK	BLACK





ADJUSTABLE STANDING HEIGHT WORK STATIONS Deluxe High-Pressure



ADJUSTABLE STANDING HEIGHT WORK STATIONS Commercial Laminate



Standard Table Features

- Adjustable standing height, 34" to 42"
- High-pressure, 1¼" thick, laminate top with a backer sheet for added strength
- Steel frames with adjustable nylon glides to protect floors and carpets, and to provide a stable work surface
- Each table comes with large easy to use plastic knobs, and tamper resistant set screws with wrench
- Optional locking casters available, adds 2" to height Adjustable standing height with casters, 36" to 44"

Standard Table Features

- Adjustable standing height 36" to 44"
- Two-sided commercial grade thermal fused laminate 1 ¼" thick
- Steel frames with adjustable nylon glides to protect floors and carpets, and to provide a stable work surface

ADJUSTABLE STANDING HEIGHT (B' 36" to 44" in 1" increments	
MODEL	SIZE
CST2024	20 x 24
CST2436	24 x 36
	217.00
CST2448	24 x 48
CST3060	30 x 60
CASTERS (4)	2"

BTO 12 units or less normally ship in 5 business days. Walnut, Black Granite, and Gray Granite.

Select TOP





Select **T-MOLD** If not specified, BLACK will ship.

MIX & Match	WALNUT	MEDIUM OAK	GRAY GRANITE	BLACK GRANITE	BLACK	WALNUT
	FUSION MAPLE	NEW ENGLAND DRIFTWOOD	COLONIAL HICKORY	SAVANNAH SAND	MEDIUM OAK	FUSION MAPLE
	MONTANA GRANITE	MAHOGANY	CHERRY		NEW ENGLAND DRIFTWOOD	COLONIAL HICKORY
	FRAME	BLACK	All have a BLACK FRAME		MAHOGANY	CHERRY

ADJUSTABLE STANDING HEIGHT BTO				
36" to 44" in 1" incren				
MODEL	SIZE			
CST2024TF	20 X 24			
CST2436TF	24 X 36			
CST2448TF	24 X 48			
CST3060TF	30 X 60			
CASTERS (4)	2"			
BTO 12 units or les 5 business days. A				
1	25			



STANDARD COLOR COMBINATIONS

Caster Kit

TOP	WALNUT	MEDIUM OAK	BLACK GRANITE
T-MOLD	BLACK	BLACK	BLACK
FRAME	BLACK	BLACK	BLACK

- Each table comes with large easy to use plastic knobs, and tamper resistant set screws with wrench
- Optional locking casters available (Caster Kit adds 2" to height)

ACTIVITY TABLES Deluxe High-Pressure

ADJUSTABLE HEI	GHT	BTC
19" to 29" in 1" incr		
MODEL	SHAPE	SIZE
A3636-SQ	Square	36 x 36
A4242-SQ	Square	42 x 42
A4848-SQ	Square	48 x 48
A2436-REC	Rectangle	24 x 36
A2445-REC	Rectangle	24 x 48
A2460-REC	Rectangle	24 x 60
A3048-REC	Rectangle	30 x 48
A3060-REC	Rectangle	30 x 60
A3072-REC	Rectangle	30 x 72
A3660-REC	Rectangle	36 x 60
A3672-REC	Rectangle	36 x 72
A2448-TRP	Trapezoid	24 x 24 x 48
A3060-TRP	Trapezoid	30 x 30 x 60
BTO 12 units or less	normally shin in 5	husiness davs.

BTO 12 units or less normally ship in 5 business days. All sizes and colors.





Standard Table Features

- Designed for heaviest school and church use, Correll activity tables meet or exceed specs for all major brands
- 1¼" thick high density particle board top
- High-pressure laminate top, resists scratches, paint, markers, crayons, and food and juice stains far better than melamine
- Backer sheet to resist warping, plus extra bracing on larger sizes
- Leg mounting brackets pre-attached with 7 screws. Five additional screws in leg plate

- Shoulder on leg set screw provides an extra margin of safety, even if not properly tightened, making these the safest activity tables you can buy
- Free speed-wrench with every table, for fast, easy, height adjustments
- Universal legs adjust from 19" to 29" in 1" increments

NOTE: Legs and Top ship in separate cartons







Select T-MOLD If not specified, BLACK will ship.

GRAY GRANITE	BLACK GRANITE	BLACK	GRAY
COLONIAL	SAVANNAH	WALNUT	MEDIUM OAK
HICKORY	SAND	FUSION MAPLE	NEW ENGLAND DRIFTWOOD
RED	BLUE	RED	COLONIAL HICKORY
YELLOW	GREEN	BLUE	YELLOW
			GREEN

ACTIVITY TABLES Deluxe High-Pressure

	ADJUSTABLE HEIGHT		
19" to 29" in 1" incr			
MODEL	SHAPE	SIZE	
A6066-HOR	Horseshoe	60 x 66	
A4872-KID	Kidney	48 x 72	
A48-OCT	Octagonal	48 x 48	
A48-CLO	Clover	48 x 48	
A60-FLR	Flower	60 x 60	
A36-RND	Round	36"	
A42-RND	Round	42"	
A48-RND	Round	48"	
A60-RND	Round	60"	

BTO 12 units or less normally ships within 5 business days. Black Granite & Gray Granite







Standard Table Features

- Designed for heaviest school and church use, Correll activity tables meet or exceed specs for all major brands
- 1¼" thick high density particle board top
- High-pressure laminate top, resists scratches, paint, markers, crayons, and food and juice stains far better than melamine
- Backer sheet to resist warping, plus extra bracing on larger sizes
- Leg mounting brackets pre-attached with 7 screws. Five additional

screws in leg plate

- Shoulder on leg set screw provides an extra margin of safety, even if not properly tightened, making these the safest activity tables you can buy
- Free speed-wrench with every table, for fast, easy, height adjustments
- Universal legs adjust from 19" to 29" in 1" increments

NOTE: Legs and Top ship in separate cartons



Select T-MOLD If not specified, BLACK will ship.

GRAY GRANITE	BLACK GRANITE	BLACK	GRAY
COLONIAL	SAVANNAH	WALNUT	MEDIUM OAK
HICKORY	SAND	FUSION MAPLE	NEW ENGLAND DRIFTWOOD
RED	BLUE	RED	COLONIAL HICKORY
YELLOW	GREEN	BLUE	YELLOW
			GREEN

ACTIVITY TABLES Commercial Laminate

ADJUSTABLE HEI	GHT	BTC
19" to 29" in 1" incre		0175
MODEL	SHAPE	SIZE
A3636TF-SQ	Square	36 x 36
A4242TF-SQ	Square	42 x 42
A4848TF-SQ	Square	48 x 48
A2436TF-REC	Rectangle	24 x 36
A2448TF-REC	Rectangle	24 x 48
A2460TF-REC	Rectangle	24 x 60
A3048TF-REC	Rectangle	30 x 48
A3060TF-REC	Rectangle	30 x 60
A3072TF-REC	Rectangle	30 x 72
A3660TF-REC	Rectangle	36 x 60
A3672TF-REC	Rectangle	36 x 72
A2448TF-TRP	Trapezoid	24 x 24 x 48
A3060TF-TRP	Trapezoid	30 x 30 x 60
BTO 12 units or less		





omeworkDue nglish-Chpt 5 Workbook Summary Opelling Test - FRIDAYI 1ath-Chot. 7 pgs 120-125 Show your work

Standard Table Features

• Built to withstand heavy school and church use

RECTANGLE

- Two-sided commercial grade thermal fused laminate, 1 ¼" thick
- Commercial grade laminate on ultra-density board is scratch, stain, and dent resistant
- Two-sided laminate helps to resist warping, plus provides extra bracing
- Leg mounting brackets pre-attached with seven screws. Five additional

screws in leg plate

HORSESHOE

- Shoulder on leg screw provides an extra margin of safety, even if not properly tightened, making these the safest activity tables you can buy
- Free speed wrench with every table, for fast, easy, height adjustments
- Universal leg adjusts from 19" to 29" in 1" increments

NOTE: Legs and Top ship in separate cartons



ACTIVITY TABLES Commercial Laminate

ADJUSTABLE HEI	BTC	
<u>19" to 29" in 1" incr</u> MODEL	SHAPE	SIZE
A6066TF-HOR	Horseshoe	60 x 66
A4872TF-KID	Kidney	48 x 72
A48TF-OCT	Octagonal	48 x 48
A48TF-CLO	Clover	48 x 48
AGOTF-FLR	Flower	60 x 60
A36TF-RND	Round	36"
A42TF-RND	Round	42"
A48TF-RND	Round	48"
A60TF-RND	Round	60"





SQUARE RECTANGLE	TRAPEZOID HORSESHOE	KIDNEY OCTAGONAL CLOVER	FLOWER ROUND

347

Standard Table Features

- Two-sided commercial grade thermal fused laminate, 1 ¼" thick
- Commercial grade laminate on ultra-density board is scratch, stain, and dent resistant
- Two-sided laminate helps to resist warping, plus provides extra bracing on larger sizes
- Leg mounting brackets pre-attached with seven screws. Five additional screws in leg plate
- Shoulder on leg screw provides an extra margin of safety, even if not properly tightened, making these the safest activity tables you can buy
- Free speed wrench with every table, for fast, easy, height adjustments
- Universal leg adjusts from 19" to 29" in 1" increments

NOTE: Legs and Top ship in separate cartons

LINES TRUTH RAND BIST COLUMNS BIS DOLUMNS BIS DUTION



ADJUSTABLE HEIGHT					
19" to 29" in 1" increments					
MODEL	SHAPE	SIZE			
A3636DE-SQ	Square	36 x 36			
A4242DE-SQ	Square	42 x 42			
A4848DE-SQ	Square	48 x 48			
A2436DE-REC	Rectangle	24 x 36			
A2448DE-REC	Rectangle	24 x 48			
A2460DE-REC	Rectangle	24 x 60			
A3048DE-REC	Rectangle	30 x 48			
A3060DE-REC	Rectangle	30 x 60			
A3072DE-REC	Rectangle	30 x 72			
A3660DE-REC	Rectangle	36 x 60			
A3672DE-REC	Rectangle	36 x 72			
A2448DE-TRP	Trapezoid	24 x 24 x 48			
A3060DE-TRP	Trapezoid	30 x 30 x 60			
A6066DE-HOR	Horseshoe	60 x 66			
A4872DE-KID	Kidney	48 x 72			
A48DE-OCT	Octagonal	48 x 48			
A48DE-CLO	Clover	48 x 48			
A60DE-FLR	Flower	60 x 60			
A36DE-RND	Round	36			
A42DE-RND	Round	42			
A48DE-RND	Round	48			
A60DE-RND	Round	60			

	TOP	FROSTY	(WHITE
MIX &		BLACK	GRAY
MATCH	Select T-MOLD	RED	BLUE
		YELLOW	GREEN
	If T-MOLI	D or LEG color not specifie	d, BLACK will ship.
	Select LEGS	BLACK CHROME	GRAY CHROME

Standard Table Features

- Designed for heaviest school and church use, Correll activity tables meet or exceed specs for all major brands
- 1¼" thick high density particle board top
- High-pressure laminate top, resists scratches, paint, markers, crayons,
- Add fun and functionality to learning with markerboard top
- Backer sheet to resist warping, plus extra bracing on larger sizes

- Leg mounting brackets pre-attached with 7 screws. Five additional screws in leg plate
- Shoulder on leg set screw provides an extra margin of safety, even if not properly tightened, making these the safest activity tables you can buy
- Free speed-wrench with every table, for fast, easy, height adjustments
- Universal legs adjust from 19" to 29" in 1" increments

ACTIVITY TABLES Dry Erase Markerboard



ACTIVITY TABLES Econoline Melamine

ADJUSTABLE HEIGHT		BTO
19" to 29" in 1" increments		\smile
MODEL	SHAPE	SIZE
AM2448-REC	Rectangle	24 x 48
AM2460-REC	Rectangle	24 x 60
AM3060-REC	Rectangle	30 x 60
AM3072-REC	Rectangle	30 x 72
AM3060-TRP	Trapezoid	30 x 30 x 60
AM6066-HOR	Horseshoe	60 x 66
AM4872-KID	Kidney	48 x 72
AM60DE-FLR	Flower	60 x 60
AM48E-RND	Round	48"
AM60DE-RND	Round	60"
BTO 12 units or less, normally ship in 5 business days. All colors & sizes.		



MIX &	Select	WALNUT	MEDIUM OAK
MATCH	ТОР	BLACK GRANITE	GRAY GRANITE
	T-MOLD	BLACK	If LEG not specified, BLACK will ship.
	Select LEG	BLACK CHROME	GRAY CHROME



Standard Table Features


- Melamine top on 1 1/8" high-density particle board core
- Additional top bracing on larger sizes, for maximum strength
- Melamine tops have a harder and smoother writing surface than real wood furniture, for years of service with proper care
- Crayon and permanent marker can be removed without damage
- Heavy-duty adjustable height legs and shouldered set screws for maximum safety. Speedwrench included for fast and secure height adjustments. Chrome inner leg resists scratches
- Legs attach to top with 8 screws per leg
- NOTE: Legs and Top ship in separate cartons




ACTIVITY TABLES Heavy Duty Commercial Plastic

ADJUSTABLE HEIGHT		BTO
19" to 29" in 1" increm MODEL	ents Shape	SIZE
AR2448-REC	Rectangle	24 x 48
AR3060-REC	Rectangle	30 x 60
AR3072-REC	Rectangle	30 x 72
*AR3096-REC	Rectangle	30 x 96
*AR60-RND	Round	60"
AR4872-KID	Kidney	48 x 72







Standard Table Features

- Colors go all the way through, will not wear or scrape off

RECTANGLE

• Free-Standing, full perimeter welded steel frames

- Free Speed Wrench for fast height adjustments
- Universal legs adjust from 19" to 29" in 1" increments





COLLABORATIVE DESK COLLECTION High-Pressure Laminate

ADJUSTABLE HE	IGHT	BTO
25" to 35" in 1" incr MODEL	ements SHAPE	SIZE
AD3420-REC	Rectangle	34 x 20
AD3041-WING	Wing	30 x 41
AD2333-TRP	Trapezoid	23 x 33
AD4242-SWV	Swerve	42 x 42
BTO 12 units or less normally ship in 5 business days. All colors and sizes.		





Standard Table Features

- High-pressure laminate on 1 ¼" high density particle board top with backer sheet designed for heavy use
- Robust oval leg design with swivel glides
- Leg adjusts from 25" to 35" in 1" increments
- Hex wrench included for easy height adjustment

- Choice of Black/Chrome or Gray/Chrome legs
- Leg mounting brackets pre-attached with seven screws. Five additiona screws in leg plate
- Optional deluxe caster for easy mobility. Add 3" to table height

NOTE: Legs and Top ship in separate cartons



Desks designed in shapes that can easily come together for collaborative learning.









Shown with optional Caster Set.

BLACK GRANITE	BLACK	GRAY
SAVANNAH SAND	WALNUT	MEDIUN OAK
	FUSION MAPLE	NEW ENGL DRIFTWO
BLUE	RED	COLONIA

BLUE

GREEN

Select T-MOLD If not specified, BLACK will ship.

HICKORY

YELLOW

GREEN

COLLABORATIVE DESK COLLECTION Commercial Laminate

COLLABORATIVE DESK COLLECTION Dry Erase Markerboard

Standard Table Features

- Two-sided commercial grade thermal fused laminate, 1 ¼" thick
- Commercial grade laminate on ultra-density board is scratch, stain, and dent resistant
- Robust oval leg design with swivel glides
- Hex wrench included for easy height adjustment

- Choice of Black/Chrome or Gray/Chrome legs
- Leg mounting brackets pre-attached with seven screws. Five additional screws in leg plate
- Optional deluxe caster for easy mobility. Add 3" to table height

NOTE: Legs and Top ship in separate cartons

Standard Table Features

- High-pressure markerboard laminate on 1 ¼" high density particle board top with backer sheet
- Dry erase adds fun and function to the classroom
- Robust oval leg design with swivel glides
- Hex wrench included for easy height adjustment

ADJUSTABLE HE	IGHT	
25" to 35" in 1" incre	ements	
MODEL	SHAPE	SIZE
AD3420DE-REC	Rectangle	34 x 20
AD3041DE-WING	Wing	30 x 41
AD2333DE-TRP	Trapezoid	23 x 33
AD4242DE-SWV	Swerve	42 x 42



MIX &	TOP	FROSTY WHITE	
MATCH	Select LEGS	BLACK CHROME	GRAY CHROME
		If LEGS or T-MOLD not s	specified, BLACK will ship.





- Choice of Black/Chrome or Gray/Chrome legs
- Leg mounting brackets pre-attached with seven screws. Five additional screws in leg plate
- Optional deluxe caster for easy mobility. Add 3" to table height

NOTE: Legs and Top ship in separate cartons



UTILITY, LAB, & LIBRARY TABLES Deluxe High-Pressure

	\frown
LAB HEIGHT	36" (BTO)
MODEL	SIZE
LT2448	24 x 48
LT2460	24 x 60
LT2472	24 x 72
LT3048	30 x 48
LT3060	30 x 60
LT3072	30 x 72
LT3672	36 x 72

LIBRARY HEIG	HT 29" BTO
MODEL	SIZE
LR2448	24 x 48
LR2460	24 x 60
LR2472	24 x 72
LR3048	30 x 48
LR3060	30 x 60
LR3072	30 x 72
LR3672	36 x 72

BTO 12 units or less normally ship in 5 business days. Black Granite and Gray Granite.





- These economical Utility, Lab, & Library Tables are rock-solid, with 2" steel legs bolted into corner sockets in the 3" wide steel apron with over 3,000 pounds of clamping force
- Top is high-pressure laminate on 1 1/8" high-density core with backer sheet. Rounded corners
- Work surface resists wear, scratches, burns, stains, & most chemicals
- T-mold edge with safety rounded corners
- Plastic feet to protect all floor surfaces

Our economically priced Utility, Lab & Library Tables are very attractive and exceptionally durable. They feature a work surface that is high-pressure laminate on $1^{1/8"}$ high-density core with backer sheet for balanced construction. They are resistant to wear, scratches, burns, stains, and most chemicals. This table is constructed with two-inch square steel legs bolted onto corner sockets of the three-inch wide steel apron. Our Lab Tables are set at a 36" height for a comfortable working position while standing or seated on a lab stool. Library tables are standard 29" seated height.

ART &

LANT MILLIN

HISTORY





Select T-MOLD If not specified, BLACK will ship.

GRAY GRANITE	BLACK GRANITE	BLACK	WALNUT
Colonial Hickory	SAVANNAH SAND	MEDIUM OAK	FUSION MAPLE
All have a BLACK FRAME		NEW ENGLAND DRIFTWOOD	COLONIAL HICKORY

UTILITY, LAB & LIBRARY TABLES Commercial Laminate



	00" D	
LAB HEIGHT Model	36" SIZE	9
LT2448TF	24 x 48	
LT2460TF	24 x 60	
LT2472TF	24 x 72	
LT3048TF	30 x 48	
LT3060TF	30 x 60	
LT3072TF	30 x 72	
LT3672TF	36 x 72	
	_	

	\frown
LIBRARY HEIG	HT 29" (BTO)
MODEL	SIZE
LR2448TF	24 x 48
LR2460TF	24 x 60
LR2472TF	24 x 72
LR3048TF	30 x 48
LR3060TF	30 x 60
LR3072TF	30 x 72
LR3672TF	36 x 72
DTO 10	en e

BTO 12 units or less normally ship in 5 business days. All colors and sizes.



Standard Table Features

- These economical Utility, Lab & Library Tables are rock-solid, with 2" steel legs bolted into corner sockets in the 3" wide steel apron with over 3,000 pounds of clamping force
- Commercial grade top is two-sided thermal fused laminate on 1¹/8" high density core board.
- Resists stains, scratches, and dents
- Work surface resists wear, scratches, burns, stains, & most chemicals.
- T-mold edge with safety rounded corners
- Plastic feet to protect all floor surfaces

Our economically priced Utility, Lab & Library tables are attractive and exceptionally durable. They feature a work surface that is a two-sided thermal fused laminate on 1¹/₈" high-density core with backer sheet for balanced construction. These tables are resistant to wear, scratches, burns, stains, and most chemicals. Sturdy two-inch square steel legs are bolted onto each corner socket of the table's three-inch wide steel apron.



STANDARD COLOR COMBINATIONS

TOP	WALNUT	MEDIUM OAK	BLACK GRANITE	GRAY GRAM
T-MOLD	BLACK	BLACK	BLACK	BLACK
FRAME	BLACK	BLACK	BLACK	BLACK











NIT


SEATED HEIGH	IT 29" BTO	
MODEL	DESCRIPTION	# CTNS
BXT24R	24" Round, 22" X-Base, Column	3
BXT30R	30" Round, 22" X-Base, Column	3
BXT36R	36" Round, 30" X-Base, Column	3
BXT42R	42" Round, 33" X-Base, Column	3
BXT48R	48" Round, 33" X-Base, Column	3
BCT60R	60" Rnd, 2 Cross Bases, 2 Columns	5
BXT24S	24" Square, 22" X-Base, Column	3
BXT30S	30" Square, 22" X-Base, Column	3
BXT36S	36" Square, 30" X-Base, Column	3
BXT42S	42" Square, 33" X-Base, Column	3
BCT3042	30" X 42", Cross Base, Column	3
BCT3048	30" X 48", Cross Base, Column	3
BTT3048	30" X 48", T-Bases, 2 Columns	4
BTT3060	30" X 60",T-Bases, 2 Columns	4

BAR STOOL/STANDING HEIGHT 42" (BTO)			
MODEL	DESCRIPTION	# CTN	
BXB30R	30" Round, 22" X-Base, Column	3	
BXB36R	36" Round, 30" X-Base, Column	3	
BXB42R	42" Round, 33" X-Base, Column	3	

BXB30R	30" Round, 22" X-Base, Column	3	
BXB36R	36" Round, 30" X-Base, Column	3	
BXB42R	42" Round, 33" X-Base, Column	3	
BXB48R	48" Round, 33" X-Base, Column	3	
BXB24s	24" Square, 22" X-Base, Column	3	
BXB30s	30" Square, 22" X-Base, Column	3	
BXB36S	36" Square, 30" X-Base, Column	3	
BXB42S	42" Square, 33" X-Base, Column	3	
BTO 12 units or less normally ship in 5 business days. Black Granite and Gray Granite.			

MIX &





Standard Table Features

- 1¼" high-pressure top with backer sheet and t-mold
- Cast iron base and top spider
- 3" diameter steel column in table or bar stool/standing height
- Nylon leveling glides
- All metal parts have black textured finish
- Bases and spiders packed together
- Tops and columns are packed separately (3 boxes, min)

Our line of café and breakroom tables are ideal for restaurant, education, and business uses. These tables will create the ambiance you are looking for in any restaurant setting; be it a café, coffee shop, or al fresco dining area. In school and college settings, we have colorful and durable options to create a high-energy, pleasing dining or lounge environment, and our corporate and business customers know we will work with them to create the perfect space for their employees to eat, relax, recharge, and collaborate.

CAFÉ & BREAKROOM TABLES Deluxe High-Pressure



Select T-MOLD If not specified, BLACK will ship.

GRAY GRANITE	BLACK GRANITE	BLACK	WALNUT
COLONIAL HICKORY	SAVANNAH SAND	MEDIUM OAK	FUSION MAPLE
CHERRY	WHITE	NEW ENGLAND DRIFTWOOD	COLONIAL HICKORY
YELLOW	GREEN	MAHOGANY	CHERRY
BLACK	All have BLACK LEGS		



- 1 ¼" double sided commercial thermal fused laminate
- Cast iron base and top spider
- 3" diameter steel column in table or bar stool/standing height
- Nylon leveling glides
- Bases and spiders packed together
- Tops and columns are packed separately (3 boxes, min)

A lower cost alternative to our deluxe high-pressure laminate, while still featuring the same durable qualities. These café table are ideal for restaurant, education, and business uses. Used by corporations and educational facilities to create a space to relax, recharge, and collaborate.

SEATED HEIGH	IT 29" BTO)
MODEL	DESCRIPTION	# CTNS
BXT24TFR	24" Round, 22" X-Base, Column	3
BXT30TFR	30" Round, 22" X-Base, Column	3
BXT36TFR	36" Round, 30" X-Base, Column	3
BXT42TFR	42" Round, 33" X-Base, Column	3
BXT48TFR	48" Round, 33" X-Base, Column	3
BCT60TFR	60" Rnd, 2 Cross Bases, 2 Columns	5
BXT24TFS	24" Square, 22" X-Base, Column	3
BXT30TFS	30" Square, 22" X-Base, Column	3
BXT36TFS	36" Square, 30" X-Base, Column	3
BXT42TFS	42" Square, 33" X-Base, Column	3
BCT304TFS	30" x 42", Cross Base, Column	3
BCT3048TF	30" x 48", Cross Base, Column	3
BTT3048TF	30" x 48", T-Bases, 2 Columns	4
BTT3060TF	30" x 60", T-Bases, 2 Columns	4

BAR STOOL/STANDING HEIGHT 42" (BTO)				
MODEL	DESCRIPTION	# CTNS		
BXB30TFR	30" Round, 22" X-Base, Column	3		
BXB36TFR	36" Round, 30" X-Base, Column	3		
BXB42TFR	42" Round, 33" X-Base, Column	3		
BXB48TFR	48" Round, 33" X-Base, Column	3		
BXB24TFS	24" Square, 22" X-Base, Column	3		
BXB30TFS	30" Square, 22" X-Base, Column	3		
BXB36TFS	36" Square, 30" X-Base, Column	3		
BXB42TFS	42" Square, 33" X-Base, Column	3		

BTO 12 units or less normally ship in 5 business days. All sizes and colors.

TOP	WALNUT	MEDIUM OAK	BLACK GRANITE	GRAY GRA
T-MOLD	BLACK	BLACK	BLACK	BLACK
FRAME	BLACK	BLACK	BLACK	BLACK

CAFÉ & BREAKROOM TABLES Commercial Laminate





Popular with education campuses and corporate environments, our

line of café and breakroom tables are ideal for numerous settings. From college coffee shop and high-energy restaurants to corporate

meeting rooms, these table provide space to be creative and

collaborate.

SEATED HEIGHT 29" MODEL

MODEL	DESCRIPTION	# CTNS
BXT24DER	24" Round, 22" X-Base, Column	3
BXT30DER	30" Round, 22" X-Base, Column	3
BXT36DER	36" Round, 30" X-Base, Column	3
BXT42DER	42" Round, 33" X-Base, Column	3
BXT48DER	48" Round, 33" X-Base, Column	3
BCT60DER	60" Rnd, 2 Cross Bases, 2 Columns	5
BXT24DES	24" Square, 22" X-Base, Column	3
BXT30DES	30" Square, 22" X-Base, Column	3
BXT36DES	36" Square, 30" X-Base, Column	3
BXT42DES	42" Square, 33" X-Base, Column	3
BCT3042DE	30" x 42", Cross Base, Column	3
BCT3048DE	30" x 48", Cross Base, Column	3
BTT3048DE	30" x 48", 2 T-Bases, 2 Columns	4
BTT3060DE	30" x 60", 2 T-Bases, 2 Columns	4

BAR STOOL/STANDING HEIGHT 42"				
MODEL	DESCRIPTION	# CTNS		
BXB30DER	30" Round, 22" X-Base, Column	3		
BXB36ER	36" Round, 30" X-Base, Column	3		
BXB42DER	42" Round, 33" X-Base, Column	3		
BXB48DER	48" Round, 33" X-Base, Column	3		
BXB24DES	24" Square, 22" X-Base, Column	3		
BXB30DES	30" Square, 22" X-Base, Column	3		
BXB36DES	36" Square, 30" X-Base, Column	3		
BXB42DES	42" Square, 33" X-Base, Column	3		

MIX &	TOP	FROST	(WHITE
	Select	BLACK	GRAY
MATCH	T-MOLD If not specified, BLACK will ship.	RED	BLUE
		YELLOW	GREEN
	LEGS	BLACK	All have BLACK LEC

Standard Table Features

- 1¼" high-pressure top with backer sheet
- Dry erase markerboard top adds fun and functionality to table use
- Cast iron base and top spider
- 3" diameter steel column in table or bar stool/standing height
- Nylon leveling glides
- Bases and spiders packed together
- Tops and columns are packed separately (3 boxes, min)

CAFÉ & BREAKROOM TABLES Dry Erase Markerboard



CAFÉ & BREAKROOM Tops

Deluxe High-Pressure TOPS ONLY				
MODEL	SHAPE	SIZE		
CT24R	Round	24"		
CT30R	Round	30"		
CT36R	Round	36"		
CT42R	Round	42"		
CT48R	Round	48"		
CT60R	Round	60"		
CT24S	Square	24"		
CT30S	Square	30"		
CT36S	Square	36"		
CT42S	Square	42"		
CT3042	Rectangle	30" x 42"		
CT3048	Rectangle 30" x 48"			
CT3060	Rectangle	30" x 60"		



	Select TOP				Select T-MOLD If not specified, BLACK will ship.	
MIX & MATCH WALNUT		MEDIUM OAK	GRAY GRANITE	BLACK GRANITE	BLACK	WALNUT
	FUSION MAPLE	NEW ENGLAND DRIFTWOOD	COLONIAL HICKORY	SAVANNAH SAND	MEDIUM OAK	FUSION MAPLE
	MONTANA GRANITE	MAHOGANY	CHERRY	RED	NEW ENGLAND DRIFTWOOD	COLONIAL HICKORY
	WHITE	BLUE	YELLOW	GREEN	MAHOGANY	CHERRY



	Dry Erase Markerboard TOPS ONLY			
-	MODEL	SHAPE		
	CT24RDE	Round		
	CT30RDE	Round		
	CT36RDE	Round		
	CT42RDE	Round		
	CT48RDE	Round		

CT24RDE	Round	24"
CT30RDE	Round	30"
CT36RDE	Round	36"
CT42RDE	Round	42"
CT48RDE	Round	48"
CT6ORDE	Round	60"
CT24SDE	Square	24"
CT30SDE	Square	30"
CT36SDE	Square	36"
CT42SDE	Square	42"
CT3042DE	Rectangle	30" x 42"
CT3048DE	Rectangle	30" x 48"
CT3060DE	Rectangle	30" x 60"

MA

CT42TFS

CT42TFR

SIZE



MIX &	TOP	WHITE DRY ERASE	
MATCH	Select	BLACK	GRAY
	T-MOLD If not specified,	RED	BLUE
	BLACK will ship.	YELLOW	GREEN

BASE SETS with 29" Table Height Column					
MODEL	DESCRIPTION	HEIGHT	# CTNS		
BX22-T	22" X-base	Table	2		
BX30-T	30" X-base	Table	2		
BX33-T	33" X-base	Table	2		
BC2230-T	22" x 30" Cross base	Table	2		
BT222-2T	Two 22" T bases	Table	3		

BASE SETS with 42" Standing Height Column				
MODEL	DESCRIPTION	HEIGHT	# CTNS	
BX22-B	22" X-base	Standing	2	
BX30-B	30" X-base	Standing	2	
BX33-B	33" X-base	Standing	2	
BC2230-B	22" x 30" Cross base	Standing	1	



CORRELL COLOR COLLECTION

DELUXE HIGH-PRESSURE LAMINATE



DRY ERASE MARKERBOARD LAMINATE

FROSTY WHITE

COMMERCIAL THERMAL FUSED LAMINATE



ECONOLINE MELAMINE

WALNUT MEDIUM GRAY BLACK OAK GRANITE GRANITE

COMMERCIAL BLOW-MOLDED PLASTIC



ECONOMY BLOW-MOLDED PLASTIC

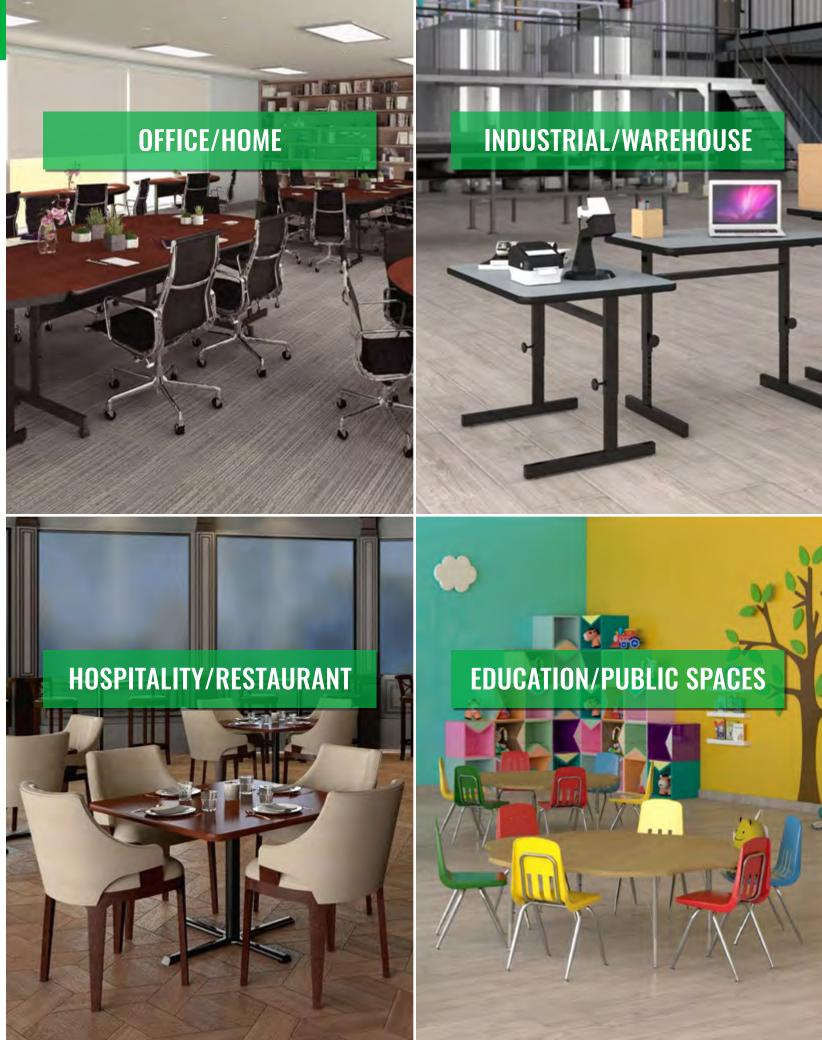
GRAY GRANITE

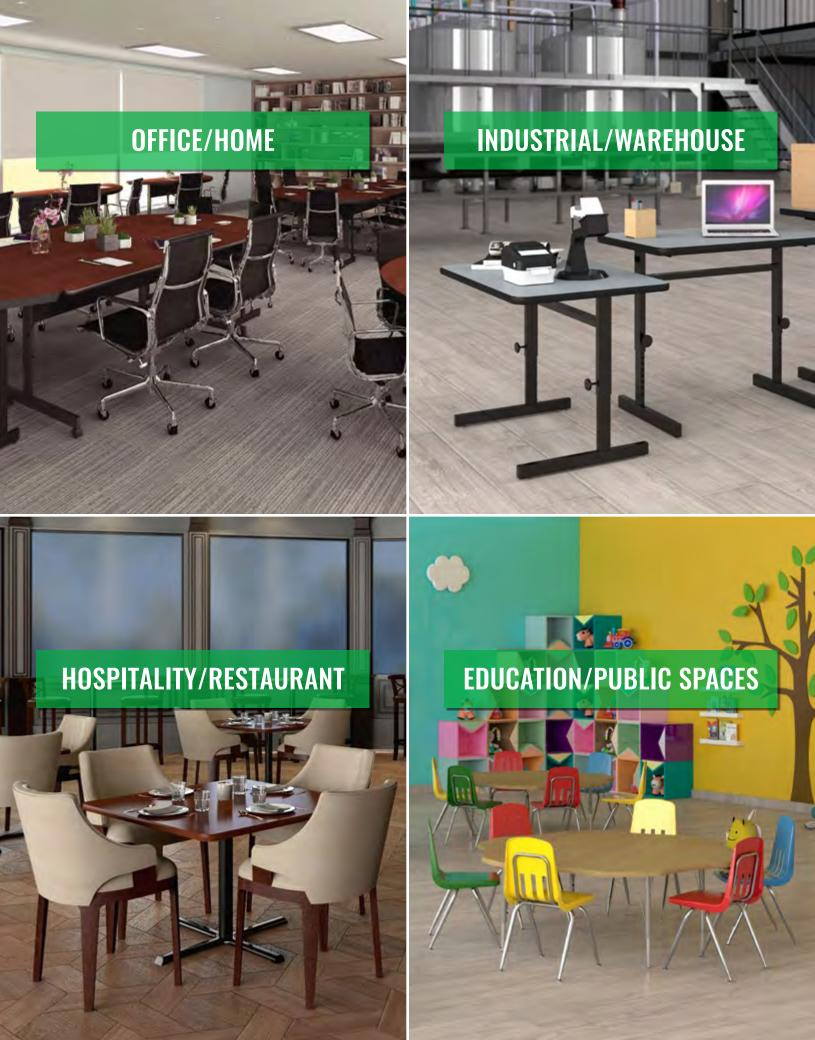
T-MOLD



FRAME

BLACK	BROWN	GRAY	CHARCOAL	BLACK CHROME	GRAY CHROME
-------	-------	------	----------	--------------	-------------







P.O. Box 417, Charleston, AR 72933 correllinc.com • info@correllinc.com