teamí

5 DAY SMOOTHIE DETOX CHALLENGE!



TABLE OF CONTENTS





Healthy Superfood Smoothie Recipes 7-32



Welcome	3	Smoothies on-the-go!	33
Benefits of Drinking Smoothies	4	More FREE Teami Ebooks	34
5 Day Smoothie Detox Challenge	5	You did it!	35
Success Checklist	6	Want to be a Teami Communitea VIP?	36



TO THE TEAM! COMMUNITEA!

Welcome to the Teami Communitea! My name is Adi Arezzini and I created this 5
Day Smoothie Detox Challenge just for you! A few years ago I suffered from terrible digestive/stomach issues and that is what got me on the path of researching natural remedies, teas, herbs, and superfoods!



Throughout my journey, I started experimenting with different foods, diets, and methodologies. One of the healthy habits that have stayed consistent through it all is drinking a smoothie for breakfast every day before work!

I am so excited for you to do this 5 Day Smoothie Detox Challenge with me and the entire Teami Communitea and see how you feel at the end!

There is no better way to know what works for YOUR unique body then by doing experiments and challenges.

SHARE YOUR JOURNEY WITH US BY TAGGING @TEAMIBLENDS
#THANKYOUTEAMI + #TEAMISMOOTHIECHALLENGE

CO-FOUNDER & CEO @ A D I A R E Z Z I N I

benefits

OF DRINKING SMOOTHIES FOR BREAKFAST

Smoothies are a great way to start your day off on a healthy note! Here are 5 of my favorite reasons to drink a smoothie as your breakfast every day!



7. Fast + efficient for your busy lifestyle!

Smoothies take under 5 minutes to make!

Z Stay full longer!

Because smoothies include real fruits and veggies, they are bursting with fiber that keep hunger at bay.

3. Reduce cravings naturally!

Because smoothies keep you full longer, it also comes with the added benefit of less cravings for snacks or unhealthy foods, especially if you add fruits to your recipes!

4 Full of antioxidants!

Fruits, veggies and superfoods are high in antioxidants, drinking a smoothie is a great way to get your dose of antioxidants in the morning!

5. Better Digestion!

Consuming fruits and vegetables in liquid form makes it easier for your body to break down nutrients and digest them.

5 DAY SMOOTHIE DETOX

challenge!

As a Certified Nutrition Health Coach, I understand how important it is to get FRESH fruits, veggies, and superfoods into your diet. Easier said than done, I know!

I personally believe that if you start your morning with real foods your day will be more productive, your energy will be elevated and you will feel more vibrant overall!



THE 5 DAY SMOOTHIE DETOX CHALLENGE IS SIMPLE:



✓ Make a smoothie every morning for breakfast instead of your usual meal (or lack thereof).



✓ Check-in with us on your social media and show us what you made!



Tag @teamiblends, #thankyouteami + #teamismoothiechallenge



You can use our Healthy Smoothie Recipes in this ebook, or make your own! Feel free to change our recipes to fit your own liking! Add more superfoods, add your choice of protein powder, just have fun with it!

CO-FOUNDER & CEO

@ A D I A R E Z Z I N I

5 DAY SMOOTHIE DETOX CHALLENGE

success checklist

	Get your ingredients! Pick out which recipes you want to make for the
	week and get the ingredients at your local grocery store! You can always
	order them on insta-cart as well!
	Frozen really is better! Frozen fruits + veggies stay fresh longer, which
	means they won't go bad on you mid-week. There's nothing worse than
	having to throw away produce! If you already purchased fresh produce, I
	suggest putting them in Ziploc bags and storing them in your freezer!
	Stock up on your Teami Wellness Powders! You're going to love adding
Ш	our wellness powder into your smoothies for a nutrient boost!
	Superfood Greens - 16 Green Superfoods in every scoop! Orders yours HERE!
	Wellness Protein - 17g of plant-based protein! Available in 3 delicious flavors:
	Rich Chocolate, Smooth Vanilla, and Triple Berry!
	Beauty Butterfly Collagen - 10g of wild caught marine collagen! Orders yours HERE!
	Matcha Green Tea - Bursting with powerful antioxidants! Orders yours HERE!
	Gut Love - Includes 7 Strains + 20 Billion Probiotics Order yours HERE!
	Drink Water! Don't neglect your water intake! While doing the 5 Day
	Smoothie Detox Challenge it is important to also stay hydrated! Take a 1/2
	gallon or gallon jug with you to work to help you stay on track! (You can
	also use and refill your Teami Tumbler!)
	also ass and remit year realm rannels,
	Inspire Others! It's AWESOME that you decided to do the 5 Day Detox
	Smoothie Challenge, but now it's your turn to inspire your friends, family,
	and co-workers to do the same! Invite them to do the challenge with you!





GLOW GREEN

INGREDIENTS:

- 2 handfuls of spinach
- 1 scoop <u>Teami Greens Superfood Powder</u>
- 2 cups organic apple juice
- 1/2 cucumber sliced
- 1/2 lemon squeezed
- 1 banana sliced
- Handful of ice

INSTRUCTIONS:

Add all ingredients to blender. Blend until smooth.

ACHIEVE GRAPENESS

INGREDIENTS:

- 1 cup almond milk
- 1 scoop **Teami Greens Superfood Powder**
 - 1/2 cucumber peeled & sliced
 - 1 cup seedless grapes
 - 2 celery stalks peeled & sliced
 - 2 teaspoons honey

INSTRUCTIONS:

Add all ingredients to blender.

Blend until smooth.



VACAY VIBES

INGREDIENTS:

- 1 scoop **Teami Greens Superfood Powder**
 - 1 cups spinach
 - 1 cup coconut milk
 - 1 cup chopped mango
 - 1/2 cup chopped fresh pineapple
 - Handful of ice

INSTRUCTIONS:

Add all ingredients to blender.

Blend until smooth.






INGREDIENTS:

- 1 cup coconut milk
- 1 scoop Teami Greens Superfood Powder
- 1-2 frozen bananas
- 1-2 kiwis, peeled
- 1 cup pineapple
- Handful of ice

INSTRUCTIONS:

Add all ingredients to blender.

Blend until smooth. Top with your favorite fruits and enjoy!





INGREDIENTS:

- 1 cup water
- 1 cup frozen or fresh strawberries
- 1 medium-sized beet, cooked and peeled
- 2 tbsp chia seeds
- Half an avocado

INSTRUCTIONS:

- Add one whole beet, skin on, to a pot of boiling water and boil for about 40 minutes until fork can easily pierce through flesh.
- 2. Let cool, and remove skin (skin will peel easily once cooked).
- 3. Add all ingredients to blender and blend until smooth, about 30 seconds.

For sweetness, add honey or half a banana!





ORANGE DREAMSICLE

INGREDIENTS:

- 1 cup milk of choice
- 1 frozen banana
- 1 small-medium navel orange
- 1 small carrot
- 1-inch chunk fresh ginger, peeled (or use 1 tsp ground ginger)
- 1/4 tsp ground turmeric

INSTRUCTIONS:

LEAN GREEN

INGREDIENTS:

- 3/4 cup water
- 1 frozen banana
- 1 large handful baby spinach
- 1/4 tsp wheat grass
- 1 tbsp Teami Ceremonial Matcha
- Handful of ice

INSTRUCTIONS:

Blend all ingredients together until smooth. Blend all ingredients together until smooth.



GREEN SUPER-FOOD BOWL

INGREDIENTS:

- 1-2 frozen bananas
- 6-8 frozen strawberries
- 1 cup pineapple chunks
- 1 scoop <u>Teami Greens Superfood Powder</u>
- 1 tbsp almond butter
- 1 cup almond milk
- 1 handful of ice

INSTRUCTIONS:

Blend all of your ingredients together in your blender. The texture should be on the thicker side! Pour into a bowl and top with coconut, fruit, granola, and any other desired toppings!

AÇAÍ BOWL

INGREDIENTS:

- 1 frozen banana
- 1/2 cup of almond milk
- 1 handful of frozen blueberries
 - 1 tbsp of açaí berry powder
 - 1 tbsp almond butter

INSTRUCTIONS:

Blend all ingredients together. Pour into a bowl and add desired toppings.




GREEN MATCHA BOWL

INGREDIENTS:

- 1/2 tsp **Teami Ceremonial Matcha**
 - 1 handful baby spinach
 - 1/4 avocado 💋
 - 1 frozen banana 🥏
 - 3/4 cup almond milk Ø
 - 1/2 cup frozen pineapple 🥖
 - 1 cup ice 🥖

INSTRUCTIONS:

Blend all ingredients together. Pour into a bowl and add toppings.



CANTALOUPE BOWL



INGREDIENTS:

- 1 frozen banana
- 3-5 cantaloupe chunks
- 1/2 cup almond milk
- 1/2 an avocado
- 1 tsp turmeric
- 1 tbsp almond butter

INSTRUCTIONS:

Blend all ingredients together.

Texture should be on the thicker side! Pour into a bowl and add desired toppings.



HEALTHY PIÑA COLADA

INGREDIENTS:

- 1 cup frozen pineapple
- 1 frozen banana
- 1 cup coconut milk
- 1 tbsp unsweetened shredded coconut flakes

HEALTHY GREEN MACHINE

INGREDIENTS:

- 1 cup spinach
- 1 cup fresh/frozen mango
- 1 frozen banana
- 1/4 cup orange juice

ALMOND BUTTER DELIGHT

INGREDIENTS:

- 1 frozen banana
- 1 cup almond milk
- 2 tbsp almond butter
- 1 tbsp honey
- 1 scoop <u>Teami Wellness</u>

Protein-Chocolate

INSTRUCTIONS:

For each smoothie, blend all ingredients until smooth. Pour in your favorite glass and enjoy!



HEALTHY CHAI

INGREDIENTS:

- 3/4 cup coconut or nut milk
- 1/2 cup Teami Chai
- 1 frozen banana
- 1 pinch of cayenne
- 1/8 tsp turmeric
- 1 tbsp almond butter

INSTRUCTIONS:

Add all ingredients to your blender. Blend until smooth and enjoy!

LEMON-GINGER

INGREDIENTS:

- 1 cup baby spinach 🥏
 - 1 cup kale leaves
 - 1 frozen banana 🥏
 - 1 pear, cored
- 1/4 1/2 inch chunk fresh ginger, peeled
 - 1 lemon, juiced
 - 1/2 cup water

INSTRUCTIONS:

Blend all ingredients together until smooth.





CARROT ON

INGREDIENTS:

- 1 large sliced carrot
- 1 orange, peeled
- 1/2 cup pineapple
- 1 tsp white chia seeds
- 1 cup milk of choice
- Squeeze of lime
- Handful of ice

INSTRUCTIONS:

Blend all ingredients together until smooth. Enjoy!

MAPLE SWEET POTATO

INGREDIENTS:

- 1 tsp ginger 🥖
- 1 tsp cinnamon
 - 1 tsp nutmeg /
- 1 tbsp black chia seeds 🥏
- 1 tbsp organic maple syrup
 - 1 frozen banana 🥒
 - 1 tbsp almond butter 🥥
 - 1 cup sweet potato puree 🥒
 - 1 cup almond milk
 - Handful of ice

INSTRUCTIONS:

Blend all ingredients together.





COCONUT VANILLA MATCHA

INGREDIENTS:

- 1 can light coconut milk
- 1 tbsp Teami Ceremonial Matcha
- 1 tbsp vanilla extract
- 2 1/2 tbsp agave nectar
- 1/2 cup shredded coconut
- 1 cup frozen pineapple
- 1/2 ripe banana
- 1/2 cup ice
- 1 tbsp chia seeds
- Small pinch salt

INSTRUCTIONS:

Add all ingredients to blender. Blend until smooth and enjoy!

CLEAN CHOCOLATE

INGREDIENTS:

- Handful of blueberries Ø
 - 1 frozen banana 🥏
 - 1/2 avocado
 - 1 tbsp raw cacao
 - 1 tsp cinnamon
- 1 tbsp raw almond butter 🥏
 - 1 cup milk of choice
 - Handful of Ice

INSTRUCTIONS:

Add all ingredients to your blender.

Blend until smooth and enjoy!





BLUEBERRY MUFFIN

INGREDIENTS:

- 2/3 cup fresh or frozen blueberries
- 1/2 cup rolled oats
- 2 tbsp flax oil
- 11/2 cups orange juice
- 1 scoop <u>Teami Wellness Protein Triple Berry</u>
 <u>or Vanilla!</u>
- 1/2 tsp cinnamon
- 1 cup ice

INSTRUCTIONS:

Add all ingredients to your blender. Blend until smooth and enjoy!



BERRY BUTTERFLY

INGREDIENTS:

- 1/2 cup steeped <u>Teami Butterfly</u>
- 1 scoop <u>Teami Beauty Butterfly</u>
 <u>Collagen</u>
- 3/4 cup almond milk
- 2-3 frozen bananas
- 3-4 blackberries
- 1 dragon fruit, peeled

INSTRUCTIONS:

- 1. Add 1 tbsp of Teami Butterfly tea to 1/4 cup of boiling water and let steep for 5-10 mins (until you see a rich blue color!).
- 2. Add all ingredients to blender and blend until smooth, about 30 seconds. Texture should be on the thicker side.
- 3. Pour into a bowl and add desired toppings.

Tip: Steep your butterfly tea and refrigerate overnight so it is nice and cold!



BLUEBERRY BEAUTY

INGREDIENTS:

- 1 cup nut milk of choice
- 1 tbsp greek yogurt
- 1 tbsp chia seeds
- 1 cup blueberries
- 1 scoop <u>Teami Beauty Butterfly Collagen</u>
- 2-3 ice cubes

INSTRUCTIONS:

Blend until creamy and enjoy!

CHOCO-HAZELNUT

INGREDIENTS:

- 1 frozen banana 🥏
- Handful frozen blackberries
 - 1 tbsp hazelnut butter
 - 1/4 cup raw cacao powder 🥒
 - 1/2 tsp cinnamon powder
- 1 scoop **Teami Beauty Butterfly Collagen**
 - 1 scoop **Teami Gut Love Unflavored**
 - 1 cup ice or as desired

INSTRUCTIONS:

Blend until smooth and enjoy!




GLOWING CHOCOLATE

INGREDIENTS:

- 1 banana 🥖
- 11/2 cup oat milk or your choice of milk
 - 1 tbsp almond butter 🥏
 - 1 tbsp raw cacao powder 🥖
 - 1/2 tsp cinnamon powder
- 1 scoop **Teami Beauty Butterfly Collagen**
 - 1 cup ice or as desired

INSTRUCTIONS:

Blend until creamy and enjoy!



CHOCOLATE MATCHA



INGREDIENTS:

- 1 banana
- 1 1/2 cup almond milk or your choice of milk
- 1 tsp Teami Matcha Powder
- 1 scoop Teami Beauty Butterfly Collagen
- 1 scoop <u>Teami Wellness Protein Chocolate</u>
- 1/2 tsp pure vanilla extract optional
- 1/2 tsp cinnamon optional
- 1 cup ice or as desired

INSTRUCTIONS:



KETO BEAUTY COLLAGEN

INGREDIENTS:

- 1 cup unsweetened Coconut Milk (or almond milk)
- 1 scoop <u>Teami Beauty Butterfly Collagen</u>
- 1 tsp stevia optional
- 1 tbsp cocoa powder (unsweetened natural)
- 5 ice cubes

INSTRUCTIONS:

Blend until creamy and enjoy!

SUPER GREEN COLLAGEN

INGREDIENTS:

- 2 cups baby spinach
 - 1 cup pineapple 🥖
 - 1/4 avocado
- 1 scoop **Teami Beauty Butterfly Collagen**
 - 2 inch piece ginger root
 - 1 tsp turmeric /
 - 1 cup water or 1 cup pineapple juice // your choice!

INSTRUCTIONS:





OCEAN BEAUTY

INGREDIENTS:

- 1 cup frozen/fresh blueberries
- 1/2 frozen banana
- 1/2 avocado
- 1 tbsp almond butter
- 1 tbsp chia seeds
- 1 scoop <u>Teami Beauty Butterfly Collagen</u>
- 1 1/2 cups milk any kind you want!
- 1 cup ice

INSTRUCTIONS:

Blend until creamy and enjoy!



CREAMY COLLAGEN

INGREDIENTS:

- 1/2 avocado
- Handful blackberries
- 1/2 tbsp almond butter
- 1 cup milk your choice
- 1 scoop <u>Teami Beauty Butterfly Collagen</u>
- 1 scoop Teami Superfood Greens
- 1 scoop <u>Teami Gut Love Unflavored</u>
- Ice optional!

INSTRUCTIONS:







TRIPLE BERRY SUNSHINE COLLAGEN

INGREDIENTS:

- 1/2 cup strawberries
- 1/2 cup blueberries
- 1/2 cup raspberries
- 1 1/2 cups milk your choice
- 1 scoop Teami Beauty **Butterfly Collagen**
- 1 scoop <u>Teami Wellness</u> **Protein - Chocolate**
- 1 scoop Teami Gut Love **Triple Berry**
- Ice optional

BEAUTY

INGREDIENTS:

- 1 cup of milk of choice (almond milk, hemp milk)
- 1 banana
- ∅ 1 small-medium navel orange ∅ 1/2 cup rolled oats
 - 1 small carrot
 - 1-inch chunk fresh ginger peeled (or 1 tsp ground)
 - 1 scoop <u>Teami Beauty</u> **Butterfly Collagen**
 - 1/4 tsp ground turmeric

STRAWBERRY MUFFIN

INGREDIENTS:

- 1 1/2 cups orange juice
- 2/3 cup fresh or frozen strawberries
- 2 tbsp flax oil
- 1/2 tsp cinnamon
- 1 scoop <u>Teami Beauty</u> **Butterfly Collagen**
- 1 cup ice

INSTRUCTIONS:

ON VACAY COLLAGEN

INGREDIENTS:

- 1 cup water
- 2 tbsp greek yogurt
- 1/2 cup frozen pineapple
 - 1/2 cup frozen mango
- 1 scoop **Teami Beauty Butterfly Collagen**
 - 1 tbsp almond butter 🥏

INSTRUCTIONS:

Blend until creamy and enjoy!



SUPER BEAUTY (27G PROTEIN)!



INGREDIENTS:

- 1 scoop <u>Teami Wellness Protein Chocolate</u>
- 1 scoop <u>Teami Beauty Butterfly Collagen</u>
- 1-2 cups milk of choice
- 1 banana
- 1/2 tsp cinnamon powder
- Ice

INSTRUCTIONS:



SUPER IMMUNITY

INGREDIENTS:

- 2/3 cup spinach blend
- 1/2 medium avocado
- 1 scoop Teami Greens Superfood Powder
- 1 scoop <u>Teami Wellness Protein Smooth Vanilla</u>
- 1 scoop <u>Teami Gut Love Unflavored</u>
- 1 tsp pure vanilla extract
- 1/2 cup coconut milk
- 1/2 tsp turmeric
- 2/3 cup water
- 5 ice cubes

INSTRUCTIONS:

Blend all of your ingredients together in your blender at home OR take your smoothie on the go in your new **Teami MIXit!**

TROPICAL KALE

INGREDIENTS:

- 1/2 cup yogurt plain or Greek
 - 2 cups kale chopped 🥒
 - 1 banana 🥖
 - 1 cup pineapple chopped 🥏
 - 1 tablespoon flax seeds
 - 1 cup milk //
 - 1 scoop **Teami Greens**

Superfood Powder



MORNING SUPERFOOD BOOST

INGREDIENTS:

- 1/2 frozen banana 🥏
- 1/2 cup frozen blackberries
 - Handful frozen spinach
- 1 cup unsweetened almond milk
- 1/2 tablespoon ground chia seeds 🥖
 - 1 cup water / ice

1 scoop **Teami Greens Superfood Powder**

INSTRUCTIONS:

Add all ingredients to blender.

Blend until smooth.



HEALTHY CHOCOLATE GREENS



INGREDIENTS:

- 1/2 frozen banana
- 1 tablespoon almond butter
- 1 scoop <u>Teami Wellness Protein- Chocolate</u>
- 1 cup unsweetened almond milk
- 1 scoop <u>Teami Greens Superfood Powder</u>
- 1 cup water / ice
- Top with shaved coconut

INSTRUCTIONS:

Add all ingredients to blender. Blend until smooth.



CHOCO RASPBERRY PROTEIN BOWL

INGREDIENTS:

- 2 frozen bananas
- 1/2 cup frozen raspberries
- 1/4 cup nut milk of your choice
- 1 scoop <u>Teami Wellness Protein</u> Chocolate
- 1 scoop Teami Gut Love Unflavored

INSTRUCTIONS:

- Add frozen bananas and raspberries to a food processor or high powered blender, add a splash of milk and blend.
- 2. Slowly add the rest of the milk until the desired consistency.
- 3. Top with whatever you want. (We topped ours with chocolate chunks, raspberries, pistachios & dragon fruit.)



SNICKERDOODLE PROTEIN SHAKE

INGREDIENTS:

- 1 scoop <u>Teami Wellness Protein Vanilla</u>
- 1 tsp peanut butter
- 1/2 banana
- 1 tbsp honey
- 10 oz almond milk
- 1 cup ice or as desired
- 1 tsp ground cinnamon
- 1 tsp vanilla extract

INSTRUCTIONS:

Blend until creamy and enjoy!

MANGO BLUEBERRY PROTEIN SMOOTHIE

INGREDIENTS:

- 1 cup unsweetened almond milk
 - 1/2 cup frozen blueberries
 - 1/2 cup frozen mango 🥒
- 1 scoop **Teami Wellness Protein Vanilla**
 - 1 tbsp chia seeds 🥒

INSTRUCTIONS:

Blend until smooth and enjoy!





VANILLA CHAI SHAKE

INGREDIENTS:

- 1 cup almond milk or water
- 1 scoop <u>Teami Wellness Protein- Vanilla</u>
- 1/4 cup strong brewed, <u>Teami Chai Tea</u>
- 1/4 tsp vanilla extract
- pinch of ground cinnamon, cloves and cardamom
- handful of ice cubes
- sprinkle of chia seeds

INSTRUCTIONS:

- Add your almond milk or water and 1 scoop of Teami Wellness Protein- Vanilla to your blender
- 2. Steep 1/4 cup Teami Chai Tea and add to the blender
- 3. Pour in 1/4 tsp of vanilla extract
- 4. Add a pinch of ground cinnamon, cloves and cardamom.
- 5. Throw in a handful of ice cubes and a sprinkle of chia seeds
- 6. Blend until creamy and enjoy!

PUMPKIN PIE SMOOTHIE

INGREDIENTS:

- 1 cup unsweetened almond milk
- 1 scoop **Teami Wellness Protein Vanilla**
 - 1 banana, frozen 🥏
 - 3 tbsp pumpkin puree 🥖
 - 1/4 tsp pumpkin pie spice 🥒

INSTRUCTIONS:

Blend until creamy and enjoy!



OATMEAL COOKIE PROTEIN SHAKE



INGREDIENTS:

- 1/4 cup dry oats
- 1 1/2 cups water or almond milk
- 1 scoop Teami Wellness Protein Vanilla
- 1/2 frozen banana, peeled and chopped
- 1 tsp honey
- 1/2 tsp ground cinnamon
- 1/2 tsp vanilla extract
- pinch of ground ginger, nutmeg and salt

INSTRUCTIONS:



GUT LOVIN' SMOOTHIE BOWL

INGREDIENTS:

- 1 scoop <u>Teami Gut Love Unflavored</u>
- 1 scoop <u>Teami Wellness Protein</u>
 Chocolate
- 1 scoop <u>Teami Wellness Protein</u>
 <u>Vanilla</u>
- 2 frozen bananas
- 1/4 cup nut milk of your choice
- Nut Butter of your choice
- Chia Seeds

INSTRUCTIONS:

- Combine Proteins, Gut Love, nut butter, bananas, milk, in blender and blend until desired thickness.
- 2. Pour into bowl and top with nut butter, chia seeds, almonds or nut mix!
- 3. Enjoy!

MAKE YOUR SMOOTHIES on the go!

Our Mixit Portable Smoothie Blender helps you make your superfood creations ON THE GO!



Add in your ingredients and make your smoothie in the car, office, gym, basically everywhere!

WELLNESS POWDER FAVES



Teami Greens Superfood Powder



Teami Wellness Protein Rich Chocolate



Teami Wellness Protein Smooth Vanilla



Teami Wellness Protein Triple Berry

LEARN MORE

LEARN MORE

LEARN MORE

LEARN MORE



Teami Beauty
Butterfly Collagen

LEARN MORE



Teami Matcha Tea Powder

LEARN MORE



Gut Love Unflavored

LEARN MORE




Gut Love Triple Berry

LEARN MORE

WANT MORE FREE


teami ebooks





CHALLENGE





Click **HERE** or head to

https://www.teamiblends.com/blogs/ebooks to get yours!



I am so proud of you! It can be daunting to try new morning routines, new recipes and new habits, but you DID IT!

So, how do you feel?

Check-in with yourself and see if you saw any improvements.

ASK YOURSELF THESE QUESTIONS:
Did your mood change?
How were your energy levels?
Did you have less or more cravings?
How was your appetite?
Did you see any changes in your digestion?
Were there improvements in your skin complexion?

Feel free to DM <u>@teamiblends</u> or me directly <u>@adiarezzini</u> and share what changes you saw and felt!

CO-FOUNDER & CEO @ A D I A R E Z Z I N I

WANT TO BE A TEAMI COMMUNITEA VIP?!

ways to get involved

Join our Communitea Rewards Program to earn \$ points, get rewards and refer your friends!

SIGN UP



Join our exclusive

Communitea Group to

connect + share feedback

JOIN NOW



Join our text message VIP communitea!

TEXT 69551 TO JOIN!





Post a selfie with your favorite Teami products on social media! Tag @teamiblends #thankyouteami

BE ACTIVE ON SOCIAL



WE LOVE YOU,

Teami Communitea!

teamí

FIND MORE RECIPES AT TEAMIBLENDS.COM

f @ 🛗 💆 Ø & @TEAMIBLENDS