

Technical Datasheet

Graphene Field-Effect Transistor Chip: S-22

General Description

The GFET S-22 chip from Graphenea is designed for measurements in liquid medium. The new version provides 4 independent set of graphene devices, each set with 3 individual channels, with encapsulation on the metal pads to avoid degradation and reduce leakage currents; the probe pads are located near the periphery of the chip. It also includes a non-encapsulated electrode at the center of the chip, which allows liquid gating without the need of an external gate electrode (such as Ag/AgCl probes). This device architecture enables each one of the set of devices to be modified individually, to obtain a multiplexed measurement.

Features

Applications

- State-of-the-art GFETs utilizing Graphenea's established consistently high-quality graphene
- Semiencapsulated geometry + central gate electrode for measurements in liquid environments.
- Perfect platform device for new sensor research and development
- 4x3 GFETs per chip. Multiplexing.
- Mobilities typically in excess of 1000 cm²/V⋅s
- Graphene device research
- Biosensors
- Chemical sensors
- Bioelectronics

Typical Specifications

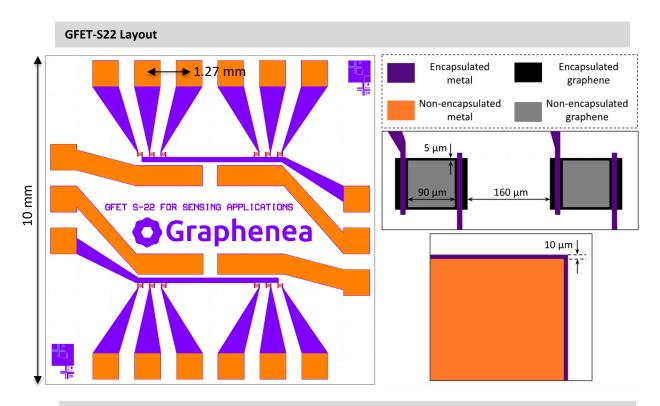
Chip dimensions	10 mm x 10 mm
Chip thickness	675 μm
Number of GFETs per chip	4 sets of 3 channels = 12 channels
Gate Oxide thickness	90 nm
Gate Oxide material	SiO ₂
Resistivity of substrate	1-10 Ω·cm
Metallization	Au contacts
Encapsulation	50 nm Al ₂ O ₃
Graphene field-effect mobility	>1000 cm ² /V·s
Number of graphene channels with integrity	>75 %

Absolute Maximum Ratings

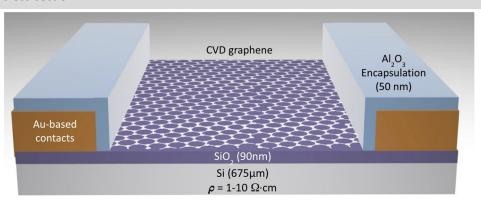
Maximum gate-source voltage (back gating)	± 50V
Maximum gate-source voltage (liquid gating in PBS)	± 2V
Maximum temperature rating	150 °C
Maximum drain-source current density	10 ⁷ A·cm ⁻²

www.graphenea.com

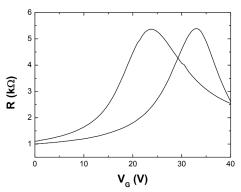




Device cross-section



Typical characteristics



Transfer curve under back gating measured at source-drain voltage of 20mV at room temperature and vacuum conditions.