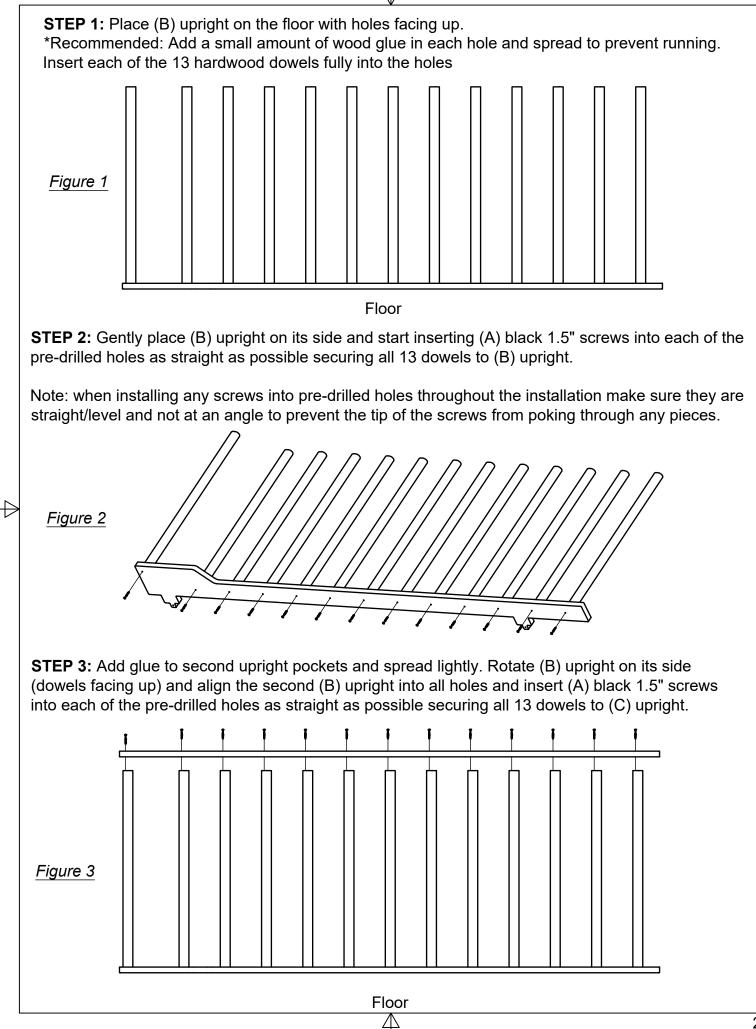


4

¹ of 4

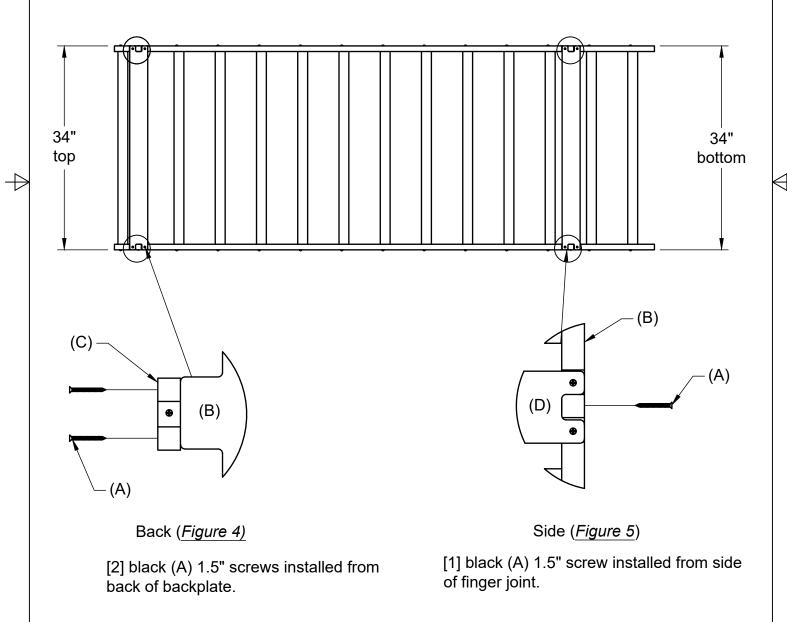


STEP 4: Once all dowels are secured, measure the width of the assembly and confirm 34" at top, middle, and bottom. If the assembly is larger than 34" then all dowels are not seated fully. Loosen, seat fully, and re-tighten screws. Measure to confirm correct dimensions.

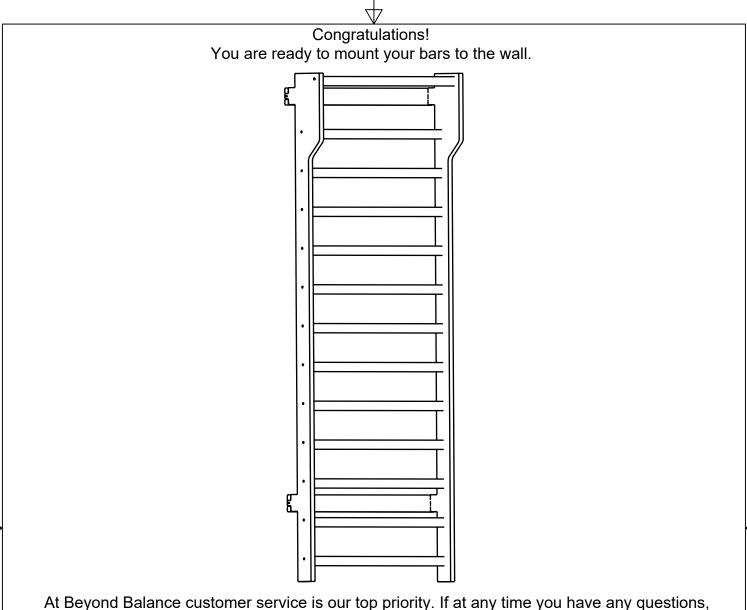
Note: Due to our tight tolerances, dowels can be tapped with a wood block or rubber mallet to fully seat if necessary.

STEP 5: Place assembly facing down in order to install (C) backplates. Two black 1.5" screws are required at each of the (4) locations from the back and one black 1.5" screw is required from the side of the finger joint as striaght as possible. (*Flgures 4 & 5*)

Note: Confirm logo is right side up



Д



comments or concerns please reach out to us at: 281-813-9999 or info@beyond-balance.net

In addition to this instructional packet you can view our instructional assembly video at beyond-balance.net on the product page and installation videos at our FAQ page.



Use of our products is at your own risk. By purchasing this product you are assuming all responsibility for your own safety. As with all exercise equipment, any misuse of this product can result in injury, and by purchasing this product you agree that you are liable for any action taken with the product. Buyer understands and agrees that the use of the goods purchased from Beyond Balance may be dangerous to human safety, may result in injury or death and present a risk of damage to property if not used properly. You must routinely inspect your equipment for any wear or tear which can occur after repeated use. We are not responsible for any mishaps, injuries or damages resulting from your use of our products. As with any training program or other physical activity performed on these items, there is a risk of injury and proper supervision is required. Purchaser assumes responsibility and acknowledgment of all risk factors. For more training and safety information, we recommend online information from qualified coaches, trainers, and therapist or bringing some of your equipment to your gym/coach/trainer/therapist.

4