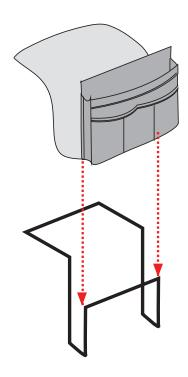
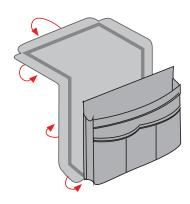
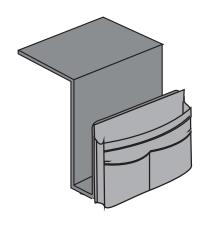
BEDSIDE LAPTOP HOLDER SETUP



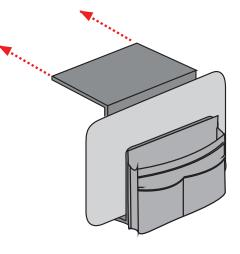
1 - Slide Pocket organizer on front



2 - Wrap velcro tabs around back part of frame, starting from bottom



3 - Setup cords, optional space for powerstrip and adapters in back



4 - Slide Top flap under mattress. Now it is ready for a Laptop and devices!