

Standard Gable




12' x 16' Standard Gable with optional: 4 windows, ramp, paint and site prep



The Standard Gable, simple yet appealing style to fit any backyard, with 6'6" walls providing plenty of wall space and the option of placing the doors on the side or the end. It can also easily accommodate a work bench or a loft.

0			
Size	Standard Siding	Primed Lap Siding	Vinyl
8x8	\$2,977	+\$421	+\$1,034
8x10	\$3,363	+\$432	+\$1,129
8x12	\$3,760	+\$449	+\$1,190
10x10	\$3,971	+\$505	+\$1,232
10x12	\$4,308	+\$534	+\$1,322
10x14	\$4,779	+\$552	+\$1,382
10x16	\$5,331	+\$583	+\$1,453
10x20	\$6,188	+\$601	+\$1,561
12x12	\$5,514	+\$583	+\$1,502
12x14	\$5,763	+\$601	+\$1,561
12x16	\$6,275	+\$649	+\$1,646
12x18	\$7,142	+\$673	+\$1,730
12x20	\$7,790	+\$696	+\$1,862
12x24	\$8,366	+\$721	+\$1,922
14x16	\$7,815	+\$673	+\$1,802
14x20	\$8,585	+\$709	+\$2,012
14x24	\$9,466	+\$732	+\$2,161
16x20	\$9,772	+\$613	+\$2,193
16x24	\$10,592	+\$661	+\$2,343
	5/50 YEAR	5/50 YEAR	

Ultimate Gable



16' x 24' Optional dormer, cupola, extra window, Paint, & site prep. **Ultimate Gable Style**

Pricing

12' x 16' Ultimate Gable with optional vinyl siding and stone.

Ultimate Gable, with its high pitch roof, offers classic style to accent any backyard. The Ultimate Gable can serve many needs. It offers the same benefits as a standard gable *PLUS* 8/12 pitch roof, 7'6" walls, 1' overhangs, 6" Primed LP Trim and 2 windows with shutters.


10' x 14' with many options.



Pricing			
Size	Standard Siding	Primed Lap Siding	Vinyl
8x8	\$4,421	+\$421	+\$1,153
8x10	\$4,609	+\$432	+ \$1,250
8x12	\$5,005	+\$449	+ \$1,310
10 x10	\$5,463	+\$505	+ \$1,412
10 x12	\$5,918	+\$534	+ \$1,502
10 x14	\$6,356	+\$552	+ \$1,561
10 x16	\$6,808	+\$583	+ \$1,561
10 x20	\$7,280	+\$622	+ \$1,635
12 x12	\$6,826	+\$583	+ \$1,556
12 x 14	\$7,135	+\$601	+ \$1,623
12 x16	\$7,459	+\$649	+ \$1,671
12 x18	\$8,341	+\$673	+ \$1,760
12 x20	\$8,883	+\$696	+ \$1,838
12 x24	\$9,483	+\$721	+ \$1,958
14 x16	\$9,127	+\$673	+ \$1,897
14 x20	\$9,866	+\$731	+ \$2,119
14 x24	\$10,621	+\$732	+ \$2,282
16 x20	\$11,032	+\$740	+ \$2,343
16 x24	\$11,773	+\$807	+ \$2,511
•	5/50 YEAR	5/50 YEAR	

Strongest floor system in the industry

Mini Barn SR YOUR SUPPORT!



10' x 14' Mini Barn Style

Our **Mini Barn** storage buildings offer the flexibility you need to keep your lawn equipment, hobby items and outdoor implements out of the weather.

All of our Barn Styles offer a 2" x 8" top plate with the option of a 2' overhang. This option adds style and gives each of our barns added character.



10' x 14' Mini Barn Style

Mini Barn Pricing

Size	Standard Siding	Primed Lap Siding	Vinyl
8 x 8	\$2,497	+\$306	+\$842
8 x 10	\$2,802	+\$318	+\$961
8 x 12	\$3,002	+\$336	+\$1,052
10 x 10	\$3,231	+\$342	+\$1,052
10 x 12	\$3,484	+\$393	+\$1081
10 x 14	\$3,803	+\$423	+\$1,142
	5/50 YEAR	5/50YEAR	

Pinecraft Features

Ridge vent Standard

Lifetime Limited Warranty Shingles

Strongest Floor System Available

Pre-Built or Built on Site, Same Price!

Professional Site Prep Available Upon Request

The Hi-Barn





10' x 14' with optional ramp & paint.

Additional options available...

- Entry Door
- 8' Walls
- Windows

Gutters

- Vinyl Siding
- Garage Doors
- Viriyi SidirigVinyl Windows
- Pine Siding...

...and more

If you are looking for the ultimate storage shed, giving you the *most cubic feet per dollar*, then the Pine Craft **Hi-Barn** is the answer. With plenty of room

to hang pegboard for rakes and other garden tools, you can take

advantage of an optional loft or install a work bench or station for hobbies.

With 6' or 7'6" walls the Hi-Barn can be used for a variety of purposes -Workshop, Detached Garage or Man Cave.

16' x 24' Hi-Barn with many options

Hi-Barn Pricing

Size	Standard Siding	Primed Lap Siding	Vinyl
6'Wall	S		
10 x 12	\$4,623	+\$547	+\$1,412
10 x 14	\$5,331	+\$566	+\$1,502
10 x 16	\$6,018	+\$584	+\$1,592
10 x 20	\$6,721	+\$608	+\$1,682
12 x 12	\$5,817	+\$584	+\$1,623
12 x 14	\$6,432	+\$615	+\$1,712
12 x 16	\$6,839	+\$658	+\$1,801
12 x 20	\$7,505	+\$762	+\$1,892
12 x 24	\$8,180	+\$784	+\$1,995
7′6″Wa	alls (built on-	site only)	
14 x 16	\$9,518	+\$738	+\$2,282
14 x 20	\$10,572	+\$850	+\$2,738
14 x 24	\$11,456	+\$960	+\$2,883
16 x 20	\$11,458	+\$924	+\$2,883
16 x 24	\$12,691	+\$960	+\$3,123
	5/50 ^{YEAR}	5/50 ^{YEAR}	

Limited lifetime dimentional shingles

Pavilions



14' x 16' Pavilions- many sizes to choose from!

Pavilions Pricing

Size	Standard Siding
12 x 16	\$6,675
12 x 20	\$7,265
14 x 20	\$8,155
14 x 24	\$8,871
16 x 20	\$9,470
16 x 24	\$10,130
18 x 20	\$10,245
18 x 24	\$11,025
20 x 20	\$11,800
20 x 24	\$12,910
20 x 32	\$15,130
	5/50 YEAR

Prices include Paint & Built on Site. (No floor included).

The **Retreat**





Retreat Pricing

Size	Standard Siding
12 x 16	\$9,105
12 x 20	\$10,539
14 x 20	\$11,644
14 x 24	\$12,200
16 x 20	\$13,149
16 x 24	\$14,156
·	5/50YEAR

The Retreat is a 6/12 pitch with an enclosed area. 6' depth and width of shed. Includes double doors and wood floor. (Can customize enclosed area size).



The **Timber Frame** is the perfect get-away or fishing cabin, featuring steep roof lines and a solid post frame porch, a 'wow' factor in any yard. Will customize to suit your needs. **7'6" walls, 8/12 pitch, Primed LP Trim facia, 6" x 6" rough sawn pine porch timbers and two windows.**

Timber Frame Pricing

Timber Frame Pricing				
Standard Room Size	Standard Siding	Primed Lap Siding		
8 x 8	\$5,623	+\$567		
8 x 10	\$6,018	+\$621		
8 x 12	\$6,417	+\$653		
10 x 10	\$6,874	+\$738		
10 x 12	\$7,325	+\$797		
10 x 14	\$7,756	+\$838		
10 x 16	\$8,219	+\$869		
10 x 20	\$8,690	+\$914		
12 x 12	\$8,240	+\$904		
12 x 14	\$8,548	+\$947		
12 x 16	\$8,858	+\$1000		
12 x 18	\$9,283	+\$1,064		
12 x 20	\$10,312	+\$1,130		
12 x 24	\$10,894	+\$1,185		
14 x 16	\$10,539	+\$1,880		
14 x 20	\$11,277	+\$1,185		
14 x 24	\$12,030	+\$1,291		
16 x 20	\$12,796	+\$1,291		
16 x 24	\$13,544	+\$1,291		
	5/50 YEAR	5/50 YEAR		

*Note: The porch adds 4' to length

Salt Box



10' x 16' Salt Box with optional:
Man Door,
windows & paint.

If you are looking for a storage barn that offers just a little bit of style, then consider our **Salt Box** storage barns. With a cottage-style roof that steeply descends over the front door, you'll love the way this barn complements your home. **Includes one window.**

Salt Box Pricing

Salt Box Pricing			
Size	Standard Siding	Primed Lap Siding	Vinyl
8 x 8	\$2,862	+\$421	+\$1,034
8 x 10	\$3,619	+\$432	+\$1,129
8 x 12	\$4,071	+\$449	+\$1,189
10 x 10	\$4,254	+\$505	+\$1,232
10 x 12	\$4,508	+\$534	+\$1,322
10 x 14	\$5,106	+\$552	+\$1,382
10 x 16	\$5,671	+\$583	+\$1,453
10 x 20	\$6,153	+\$601	+\$1,561
12 x 12	\$5,826	+\$583	+\$1,502
12 x 14	\$6,300	+\$601	+\$1,561
12 x 16	\$6,843	+\$649	+\$1,646
12 x 18	\$7,573	+\$696	+\$1,730
12 x 20	\$8,299	+\$697	+\$1,862
12 x 24	\$9,756	+\$721	+\$1,922
14 x 16	\$8,016	+\$673	+\$1802
14 x 20	\$9,016	+\$709	+\$2,012
14 x 24	\$9,926	+\$732	+\$2,162
	5/50VEAR	5/50VEAR	

Continuous ridge vent / Cool Shed Ventilation System

Cabin Style





10' x 16' Cabin with these options: paint, extra window, metal roof & site prep.

Our cabins can be used as:

- A perfect playhouse for your children.
- A potting shed for avid gardeners.
- A campsite retreat for the weekend.
- A high-style storage option for upscale homes.
- A convenient pool house for changing or storage.

*Note: Sizes listed are room sizes.

The porch adds an additional 4' in width to the room size. Example: 8'x12' room size = 12'x12' footprint.

10' x 14' Cabin with many options!

The Cabin building is a gable building with an additional 4' porch. Functional, yet very attractive, comes standard with a double door and a single door, which makes it very versatile. It can be upgraded with shutters and flower boxes to give it a more homey feel. Our Cabin Styles are top of the line in design and functionality. One window included.




Cabin Style Pricing

Size	Standard Siding	Primed Lap Siding	Vinyl
8 x 12	\$5,374	+\$480	+\$1,485
10 x 10	\$5,590	+\$506	+\$1,548
10 x 12	\$6,137	+\$532	+\$1,608
10 x 14	\$6,890	+\$550	+\$1,672
10 x 16	\$7,550	+\$570	+\$1,764
10 x 20	\$8,441	+\$607	+\$1,856
12 x 14	\$8,425	+\$607	+\$1,825
12 x 16	\$9,259	+\$633	+\$1,979
12 x 20	\$10,256	+\$667	+\$2,072
12 x 24	\$11,255	+\$697	+\$2,166
	18 Constituted	18 Constitute	

5/50YEAR 5/50YEAR

A-Frame Cabin



The A-Frame Cabin is a cabin style with a dual pitched roof, 1' overhangs, 6" Primed LP Trim fascia boards, and dimensional shingles. The steep roof pitch, 10/12, allows for lots of head room on a half loft or a full loft, making it the preferred choice for a hunting cabin or weekend retreat.

Two windows, double door and single door included.

12' x 20' A-Frame with optional ramp octagon window & paint.



A-Frame Pricing

Size Standard Siding Primed Lap Siding Vinyl 10 x 14 \$8,097 +\$578 +\$1,778 10 x 16 \$8,946 +\$603 +\$1,850 10 x 20 \$10,005 +\$628 +\$1,983 12 x 16 \$10,052 +\$628 +\$1,983 12 x 20 \$11,388 +\$665 +\$2,138 12 x 24 \$12,714 +\$702 +\$2,282 14 x 20 \$13,258 +\$726 +\$2,894			
10 x 16 \$8,946 +\$603 +\$1,850 10 x 20 \$10,005 +\$628 +\$1,983 12 x 16 \$10,052 +\$628 +\$1,983 12 x 20 \$11,388 +\$665 +\$2,138 12 x 24 \$12,714 +\$702 +\$2,282	Size		
10 x 20 \$10,005 +\$628 +\$1,983 12 x 16 \$10,052 +\$628 +\$1,983 12 x 20 \$11,388 +\$665 +\$2,138 12 x 24 \$12,714 +\$702 +\$2,282	10 x 14		
12 x 16 \$10,052 +\$628 +\$1,983 12 x 20 \$11,388 +\$665 +\$2,138 12 x 24 \$12,714 +\$702 +\$2,282	10 x 16		
12 x 20 \$11,388 +\$665 +\$2,138 12 x 24 \$12,714 +\$702 +\$2,282	10 x 20		
12 x 24 \$12,714 +\$702 +\$2,282	12 x 16		
	12 x 20		
14 × 20	12 x 24		
14 X 20 313,236 +3720 +32,694	14 x 20		
14 x 24 \$14,586 +\$764 +\$3,127	14 x 24		
16 x 20 \$15,334 +\$776 +\$3,127	16 x 20		
16 x 24 \$17,015 +\$837 +\$3,445	16 x 24		

5/50^{YIAR} 5/50^{YIA}



50 yr. LP Smartside <u>AND</u> Trim

Porch **Barns**



16' x 24' Porch Barn with optional paint & garage door.

Porch Barn Features

Standard features are the We can customize to suit same as regular barn styles plus:

- Added Benefits of 7'6" Walls
- 4' Covered Porch with **Treated Floors**

Options:

your needs

- **Insulated Windows**
- **Steel Man Door with** 1/2 Glass
- **Garage Door**
- 6' or 8' Porch

Pine Craft's **Porch Barns** may be exactly what you need if you are looking for a place to drink your morning coffee or enjoy a book in the afternoon. These barn style buildings offer a porch with a 4' overhang and posts. With a double door on the end of the building, porch barns are an attractive way to gain a great deal of storage with the option to add a loft on each end of the building. For additional porch area, 6' porches are available. Two windows, man door and double door included.

Porch Barn Pricing Porch Barns Built On-Site Only

Size	Standard Siding	Primed Lap Siding	Vinyl
10 x 14	\$8,097	+\$578	+\$1,778
10 x 16	\$8,946	+\$603	+\$1,850
10 x 20	\$10,005	+\$627	+\$1,983
12 x 16	\$10,046	+\$628	+\$1,983
12 x 20	\$11,388	+\$665	+\$2,138
12 x 24	\$12,715	+\$702	+\$2,282
14 x 20	\$13,258	+\$726	+\$2,894
14 x 24	\$13,891	+\$764	+\$3,127
16 x 20	\$15,332	+\$776	+\$3,127
16 x 24	\$17,015	+\$837	+\$3,445
	5/50 YEAR	5/50 YEAR	

*Note: Sizes listed are room sizes.

The porch adds an additional 4' in width to the room size. Example: 8'x12' room size = 12'x12' footprint.

Budget **Sheds**

pre-built prices only



Budget Gable Pre-built Pricing

Room Size	Standard Siding
8 x 8	\$2,338
8 x 10	\$2,821
8 x 12	\$3,131
10 x 10	\$3,521
10 x 12	\$3,748
10 x 14	\$4,208
10 x 16	\$4,422
12 x 16	\$5,024
	E/EOYEAR

The name says it all.
Our **Budget Barns**are perfect for those
who are looking for
an economical way to
increase their storage.
With the same storage
space as our traditional
barns, these will last for
years.

Budget Barn Pre-built Pricing

Room Size	Standard Siding
8 x 8	\$2,160
8 x 10	\$2,357
8 x 12	\$2,554
10 x 10	\$2,750
10 x 12	\$3,062
10 x 14	\$3,334
10 x 16	\$3,731
12 x 16	\$4,518
	5/50YEAR

These well-constructed barns include:

- 5/8" Plywood Floor Over
 16" On-Center 2' x 4' Joist
- 2' On-Center Studs
- Pressure Treated 4" x 4" Skids
- 40 Year Guaranteed Shingles
- Aluminum Drip Edge on Roof Perimeter
- 55" Double Door
- OSB (Oriente Strand Board) Roof Sheathing

Features Include:

Budget Barn

- 8' x 7' Roll-up door
- 40 Year Guaranteed Metal Siding
- Metal Roof

8' x 8'

Economy GaragePricing

Garage Size	Metal Siding
12 x 14	\$6,511
12 x 16	\$7,086
12 x 18	\$8,070
12 x 20	\$8,707
12 x 24	\$9,450
14 x 16	\$9,055
14 x 20	\$9,755
14 x 24	\$10,690
16 x 20	\$11,167
16 x 24	\$11,970

12' x 20' Economy Garage

Economy Garages





Built on-site or pre-built - Same price!

Options

Windows

24" x 36" Window	\$95
24" x 27" Window	\$95
Transoms	\$95
Octagon 18"	\$110
24" x 36" Vinyl Double Pane	\$160
Flower Box & Shutter Set	\$100



24" x 36" window with shutters



Double 24" x 36" window



24" x 36" window



Transom windows in doors



Octagon 18"

Roofs

Dimensional Shingles	Standard
Ridge Vent Per Foot	Standard
Metal Roof on Barn Styles	\$2 per sq. ft.
Metal Roof on Gable Styles	\$1.50 per sq. ft.
Maintenance-free Cupola16"*	\$320
Maintenance-free Cupola 20"*	\$380
*Add glass to Cupola	+\$80
18" Side Overhang on Gable Style	\$120
Shed Dormer/ 3 Windows	\$1,075



Shed dormer/ 3 windows



Maintenance-free cupolas Copper Black Brown

Flooring

Treated Floor \$1 per sq. ft.

Wall Height

Linear Foot Increments per 1 Ft. (Wooden Bldg)	\$5 per In. ft
Linear Foot per 1 Ft. Increments (Vinyl Bldg)	\$6 per In. ft.



Ramps With Diamond Plate Threshold

4' Long x 60" Wide Ramp	\$150
6' Long x 60" Wide Ramp	\$200

Doors

Extra Wide Door or Extra High Door	\$100
32" Man Door	\$120
Extra Set Double Door	\$150
3' Fiberglass Prehung Door (must have 7' or 8' walls)	\$400
3' Fiberglass Prehung Door with Half Glass (must have 7' or 8' walls)	\$450
8'x 7' Roll Up Door	\$600
Diamond Plated Threshold	\$30
8' x 7' Carriage House Door	\$1,350
Door Awning	\$650

Options



Carriage house door



24 x 27 windows in doors



Transom window in man door



Fiberglass doors



(8x7 rollup door)

Lofts

4' Depth x 8' Wide	\$100
4' Depth x 10' Wide	\$120
4' Depth x 12' Wide	\$160
4' Depth x 14' Wide	\$200
4' Depth x 16' Wide	\$240
Steps & Railings	\$225



4' deep loft







Door Awning

Shelving

16" Shelving	\$5 per ft.
24" Shelving	\$6 per ft.
8'Workbench	\$160

Limited lifetime dimentional shingles

(Chicken Coops)

Large

Up to:

8' x 8'	\$2,879	24 chickens
8'x 10'	\$3,221	30 chickens
8'x 12'	\$3,423	40 chickens

Includes: Mesh Wall, Roost, 4 Nest Boxes, 1 Window



Automatic Door for Chicken Coop.





Eco Coops

Up to:

4' x 6'	\$1,246	12 chickens
6' x 8'	\$1,869	24 chickens





Have an idea?
Call us to
talk about it
440-632-0174

Roofing & Siding Color Options



(Pictures may vary from actual product)

Paint Colors (\$450 minimum) *1st Color Paint - \$3.00 per sq. ft. Measured by Floor Size *2nd Color Paint - Add \$90.00 Pictures may vary.



Pictures may vary.

Metal Roofing



Ramps with diamond plate threshold to protect floors

We Specialize in **Timberframe Pavilions**



If you can dream it, we can build it











More Custom Options













Our 15-year warranty urethane paint (optional)

More Custom Options













More Custom Options











Our 15-year warranty urethane paint (optional)

Delivery & Site Prep



Pre-Built Barns delivered and set up on your prepared site



We use our "Mule" to place your barn on your hard to access site. (Extra charges may apply)



Kit Form Barns delivered & assembled on your prepared site or we can prepare for you

Pre-Built Buildings

Buildings are completely assembled at our shop and delivered with truck and trailer to your prepared site. (*Delivery rates may apply*)

NOTE: Site must be accessible with truck and trailer.

Built On-Site

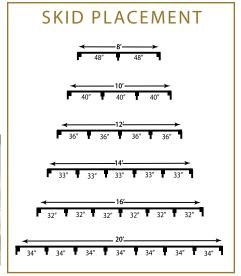
Buildings are built in Kit Form at our shop and delivered to your site on a trailer and assembled on your prepared site by our skilled craftsmen. (*Delivery rates may apply*)

NOTE: All sites are presumed level. If extra leveling is required or crew has to carry materials more than 75', extra charges may apply. NOTE: All prices are subject to change without notice.

Site Prep Options

All sites must be level prior to installation





Pre-Built or Built On-site,
Professional Site Prep
Available Upon Request

Block Base up to 10'x16'




Need a Shed Moved or Removed? Call us, we can help

440-632-0174



Features



- 1. 30-Year Shingles
- **2.** CDX Plywood Roof Sheathing
- Aluminum Drip Edge
- 4. 2"x 8"Top Plate on Barn Styles
- 5. Pre-Primed Smart Side® Siding
- 6. Primed LP Trim
- 7. 16" On Center Wall Studs 2' On Center Trusses
- **8.** Double-Studded Door Jambs for Extra Strength
- Pressure Treated Runners
- 10. 2 x 8 Tongue & Groove Flooring
- 11. Double 2 x 4 Door Header
- 12. 3 Point Locking System
- **13.** Keyed Lock
- **14.** Continuous Ridge vent

Standard Features (Excluding Budget Buildings)

- Pressure Treated Skids
- 2" x 8" Tongue and Groove Pine Floor*
- 2" x 4" Wall Framing 16" On Center
- Pre-Primed Smart Side® Siding
- 2" x 4" Roof Trusses (Connected with Metal Gussets)
 2' On Center
- 1/2" Exterior Plywood Roof Sheathing (H Clips Between Sheets)
- Aluminum Roof Drip Edge
- Lifetime Limited Warranty Shingles*
- Continuous Ridge vent*
- Primed LP Trim 30-Year Warranty
- Key & Lock Latches
- Standard Double Doors (65" width x 72" height)

Why we offer pre-primed

- Durable overlay for a beautiful, clean appearance
- Enhances the quality of any storage building
- SmartGuard® treatment protects against rot and termites

LP SMARTSIDE



WAXES

Special water-resistant waxes coat each strand or fiber of wood for enhanced durability in rainy, humid environments.



ZINC BORATE

Engineered wood products treated with zinc borate have been proven to effectively resist damage from termites and fungal decay.



RESIN-SATURATED OVERLAY

Offers the final layer of protection against the elements, a resin-saturated overlay resists moisture intrusion while providing a durable base for quality paint adhesion and beauty.

ADVANCED BINDERS

Industrial-grade binders and resins offer incredible strength to resist impact damage from everyday airborne objects such as hail, sticks and golf balls.

50 yr. LP Smartside AND Trim



BUILDING RELATIONSHIPS ... ONE BUILDING AT A TIME

Pine Craft is a family owned and operated business in Middlefield, Ohio. We specialize in custom handcrafted buildings of all sizes and designs, and are committed to providing our customers with exceptional quality and service! Pine Craft is focused on helping you to select the best option for your site. We offer professional site preparation, deliver the materials to your location, and complete the storage barn in a short time frame. We will even remove and dispose of your old shed or structure. Whether you need an affordable option to store your lawn and garden equipment, a new hunting shed or an industrial-sized barn for your agricultural equipment, call us today for more information on how we can help.

Thank you!

To our customers and our supply chain. We look forward to the opportunity to help you!

Sales Team: Paul, Adam, Noah, NoahRay

Office: Leanna

Production: James, Sam, Mike, Noah Ray, Aaron, Robbie,

Merlin, Melvin, Willie, Phillip, Nate, Wayne, Kenny

Deliveries: J.R., Mat

Features

Bat & Board Siding



Lap Siding



Standard Siding



Vinyl Siding



•VISION•

To offer services and products that set us apart from others through caring for our customers, as family.

•MISSION•

To provide easy solutions to people in need of structures and outdoor furniture.

•OUR PURPOSE•

To improve the quality of life through the use of God given gifts and talents.

•CORE VALUES•

PUNCTUALITY

IMPROVING CONTINUOUSLY

NON-JUDGEMENTAL

ENGAGED

COMPASSIONATE

RESPECTFUL

ACCOUNTABLE

FULFILLING

TRANSPARENT

WARRANTY

10 Year Warranty on Workmanship 5 Year Limited Warranty on Pine Siding and Budget Barns

Pine Craft Features...

Ridge vent Standard Lifetime Limited Warranty Shingles

Strongest Floor System Available

Pre-Built or Built on Site, **Same Price!**

Professional Site Prep Available Upon Request

STANDARD FLOORING

11/2





Testimonials

GREAT JOB GUYS!!!

We had an awesome experience with Adam and Mike at Pine Craft.

Very friendly, professional and patient while we decided amongst the many options available. We ended up going with a $12 \times 24'$ Gable with the extra high walls. It was finished on time and delivered as stated. We felt bad for Buddy, the delivery guy, it started to thunder storm as he pulled into our driveway at 7:30am. He didnt' seem phased a bit tho, he still did a great job, was polite and friendly. We would and have been recommending them to everyone! What a great company and a great group of Godly men. Was a pleasure doing business with you and God bless you and your families!

Much love - Ed and Vicki Burnett

Excellent Service! Very Happy to have hired you guys. Thank you! Vince S., Hunting Valley, Ohio

Thanks again for sending a great crew to our home. The shed is awesome.

The guys did a great job and I appreciate it. I will definitely refer your company to anyone looking to have work done.

Thank you, Casey T., Mentor, Ohio

I've been using these guys for a few years. Excellent company! I've had a shed built from them and had a playhouse built by them. They have great customization options and work with you to fit all your needs. They had never built a clubhouse like I wanted for my kids but they did it and it turned out wonderful. I've also got a few poly furniture pieces and bird houses from them. I had a skylight ridge on my shed that was coming up after a 2 years so I called on it this morning. Less than 2 hours later they showed up and fixed it and inspected the other seams on the roof. If you need a shed or want any kind of out building or outside furniture I would highly recommend calling Pinecraft. Adam is the best customer service quy I have ever worked with.

Corey Pistone

CONTACT US

15920 Nauvoo Road Middlefield, OH 44062 (440) 632-0174

Email:

pinecraftmiddlefield@gmail.com

HOURS:

Apr.1st through Nov. 15th

Mon-Fri. 7:00 am - 4:00 pm Sat: 9:00 am - 3:00 pm

WINTER HOURS:

Mon-Fri. 8:00 am - 3:00 pm Sat: 8:00 am - Noon

Closed Sundays

Otherwise by Appointment

WE DESIGN to FIT YOUR NEEDS and STYLE

Continuous ridge vent

