

## FLYTE SIT TO STAND DESK

- FLYTE desk is made of imported Flyte base and our standard solid wood tops:  $48 \times 30$  in /  $60 \times 32$  in /  $72 \times 36$  in. The tops can have live edge (Kali style) or straight edge (Lurus style).
- Inquire about custom top sizes; the base is designed to be compatible with the tops 42 72 in wide, and 27 36 in deep.
- Base is electric dual-motor with 4 programmable height presets. It can be adjusted to a total desk height between 26 in and 51.5 in with a touch of a button. The smooth mechanism will stop as soon as the button is released.
- Anti-collision feature stops the motor when there's an obstacle under the desk, like a file cabinet.
- LED display, one-touch height adjustment control.
- UL certified, 60 in long power cord.
- Base is available in black or white powdercoating.
- Wire ties are included. Assembly required.

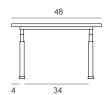
STANDARD DESK WIDTH: 48 / 60 / 72 in STANDARD DESK DEPTH: 30 / 32 / 36 in

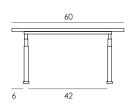
HEIGHT RANGE: 26 - 51.5 in

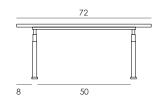
2022 Finishes:
- Teak Natural (TN)
- Teak Tinted (TT)
- Mango Natural (GN)
- Weru Natural (UN)

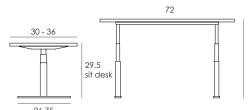












stand

desk



## **WOOD FINISHES**



Teak Natural (TN)



Teak Tinted (TT)



Teak Clear Matte Outdoor Grade (TA)



2022

Teak Pitch (TP)



Reclaimed Teak Matte (XS)



Reclaimed Teak Matte Oil Outdoor Grade (XA)



Tali Natural (LN)



Weru Natural (UN)



Mango Bleached (G2)



Mango Natural (GN)



Mango Mist (G6)



Mango Oxidized (G3)