

winston style

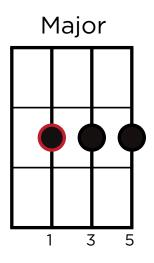
Root Position Triads

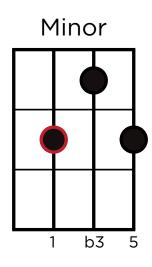
Remember: Throughout this book, the note circled in red is the root note.

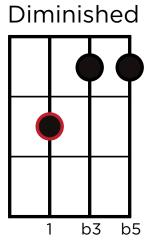
Chord Harmony

Root Position Triads

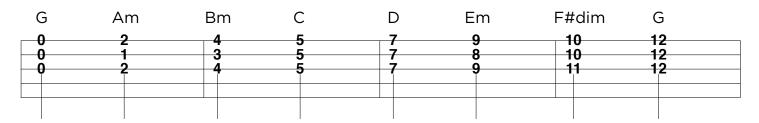
- The term "root position" means the lowest note is the root note (the 1).
- The order of the chord tones will be 1, 3, 5.
- If you put the red note on G and play the major shape, that equals G major.
 If you put the red note on A and play the minor shape, that equals A minor.








Root Position Triads In G Major






Winston Style

Root Position Triads In G Major

Played With Roll Pattern





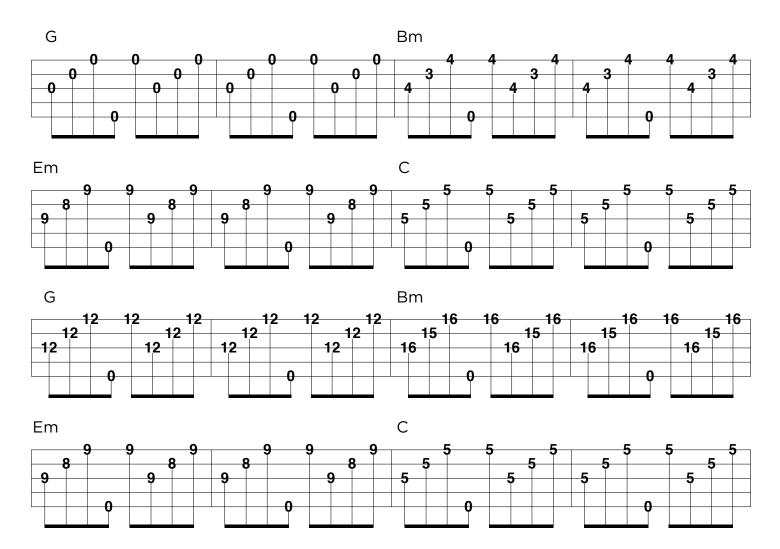
Play these chords one octave higher wherever possible.

Winston Style

- Take as much time as you need to learn each group of chord shapes.
- The secret to mastering the material in this book is simple: play around.
- True learning comes from your own moments of self-discovery.

Root Position Triads In G Major

Playing Around...





Spend one week playing around with these shapes! Use different roll patterns, strum patterns, etc. Write 3 song ideas,