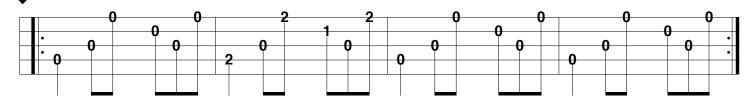
Laundry Room The Avett Brothers

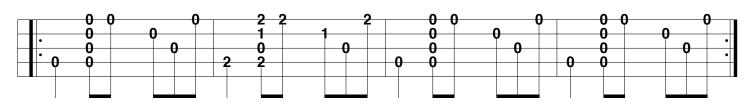
It makes zero sense to tab out a precise version since Scott never plays it the same way twice. Instead we will learn his basic improvisational "moves", and then apply those to this song.

Basic Rhythm

This is Scott's preferred rhythm. Start by playing it with single strings.



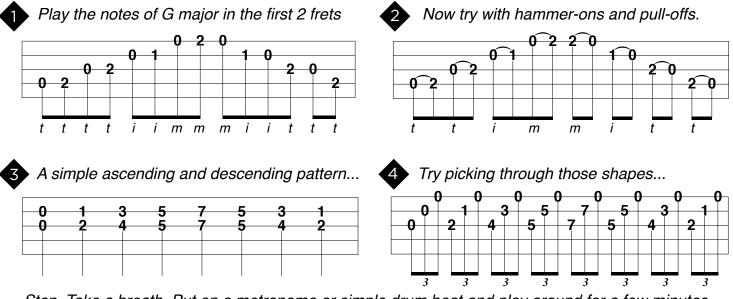
Now add in a strum on the second beat. You don't have to hit all the strings, just "chunk" it.



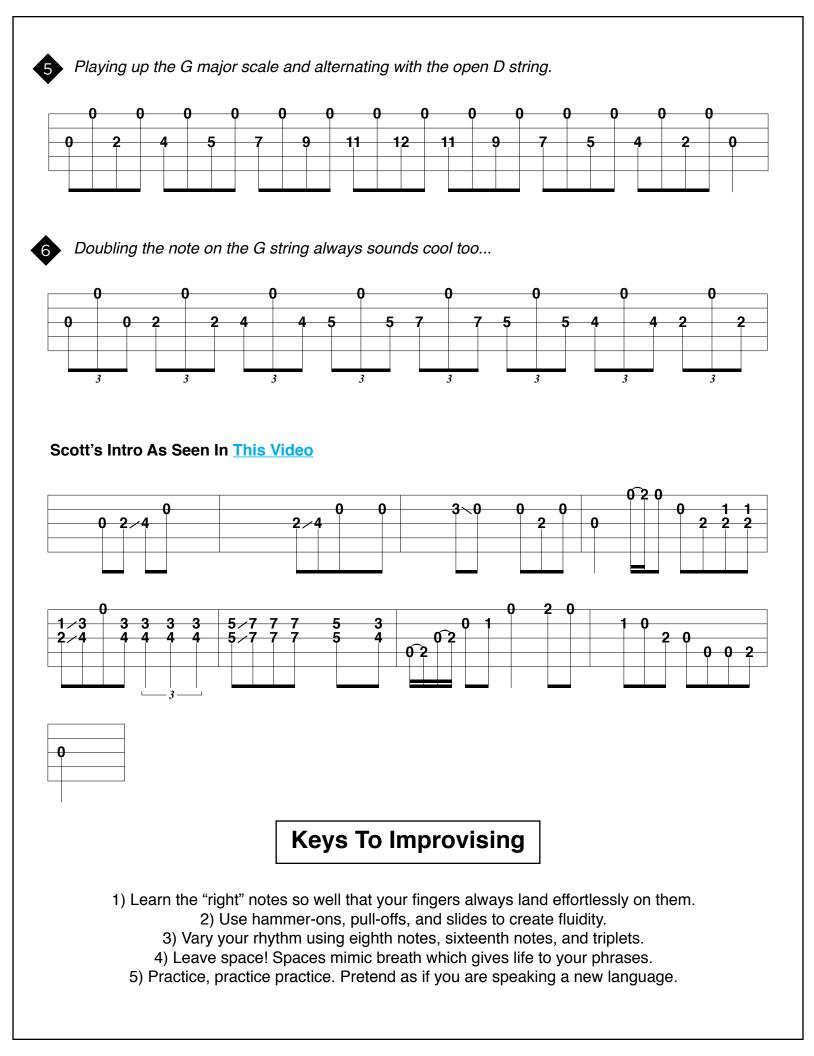
Once you're able to play this, try playing around (adding in a strum, leaving more space, etc.)

Basic Fills

Scott loves to randomly play fills between chords. Let's start with some basic single-string exercises.




Stop. Take a breath. Put on a metronome or simple drum beat and play around for a few minutes.



Song Structure

Here are the main patterns of the song. In the video I just play the basic rhythm on each chord!)

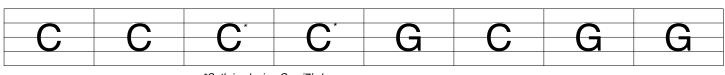




Line A


			^				
G	C	G	G	G	— C: —	G	G

Line B



*Seth is playing Cmaj7's here.


Line C



Line D



Intro / Lead Line A Line B Line A Line B *x2* Lead (after the lead, just 2 measures of G) Line A Line B *x2* Line A Line B *x2* Lead (after lead, just 2 measures of G) *x*2 Line A *x4* Break For Seth (hits are just G chords)



(Strum pattern for ending. 1 time through per chord)

