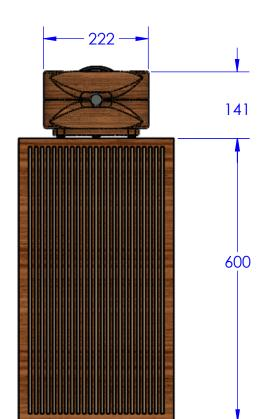
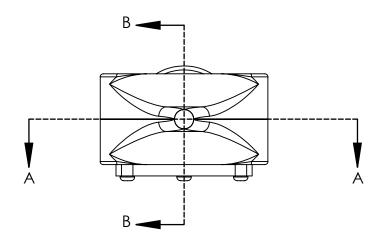
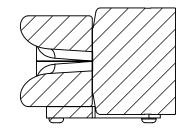


SECTION A-A SCALE 1:5









SECTION B-B SCALE 1:5

ES1200 Bi-Radial

SHEET 1 OF 1

PROPRIETARY
THE INFORMATION CONTAINED IN THIS DRAWING IS THE SOLE PROPERTY OF JOSEPH CROWE DIY.

DWG. NO.
1054
MATERIAL

FINISH

DRAWN
JOSEPH CROWE
7/19/2019
AC
SCALE:1:10 DRAWING SIZE ANSI B

