Illustrations not to scale

In-Ground Loop

(Optional)

when using Trigger Mode

#### 1815-350

## **LONG-RANGE TAG/CARD READER KIT**

The DoorKing UHF tag/card reader is designed as a long range RFID reader using passive tag/card technology. Passive tag/card technology does not contain a battery in the tag/card so it will never wear out. The long range reader emits an RF signal which powers the tag/card when the tag/card enters the scanning area of the reader's antenna. The tag/card relays its Wiegand number back to the reader which reports the tag/card's number to the connected access control system. There is an interface module supplied with the reader that eliminates the need to set up the system using a computer. All necessary settings and adjustments can be made using the DIP and rotary switch on the reader's control board. It is an effortless way to open the gate for authorized vehicles. Mount an authorized tag/card on the car that the antenna is able to scan and the gate will open as the car approaches.

The system will work with 26-Bit wiegand controllers. It uses frequency-hopping technology in the 902-928 MHz band (standard).

ISO Card UHF P/N 1508-190

UHF/DK Prox Dual Technology Card P/N 1508-198

Accessories sold separately:

Card Windshield Holder P/N 1815-318
Rear View Mirror Card Holder P/N 1815-319
Headlight/Windshield Tag P/N 1508-195
License Plate Tag P/N 1508-199

### **Modes of Operation**

The UHF long range reader can operate in two different modes: **Timing** and **Trigger** mode which are selectable using SW2, DIP-switch 1 on the control board.



**Timing Mode:** If DIP-switch SW2, **switch 1** is set to the "**OFF**" position (left), the reader will work in **Timing** mode. It **WILL** attempt to read tag/cards that are within reading range at a rate determined by DIP-switch SW2, switches 2, 3 and 4. See other side for **Timing** mode wiring and DIP-switch settings.

Trigger Mode: If DIP-switch SW2, switch 1 is set to the "ON" position (right), the reader will work in Trigger mode. It WILL NOT attempt to read tag/cards UNLESS the two trigger signal wires are shorted together (car on loop). Connect the dry contact relay wires of a vehicle loop detector to the loose red and black trigger wires on the long range antenna. See other side for "Optional" Trigger mode wiring and DIP-switch settings.

Ton View

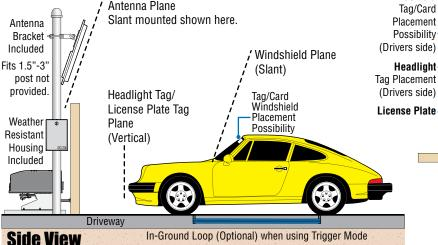
# **Installation**

Position the antenna in the same plane as the mounted tag/card.

- Windshield mounted tag/card: Slant mounted antenna works best.

- Headlight Tag/License Plate Tag: Vertically mounted antenna works best.

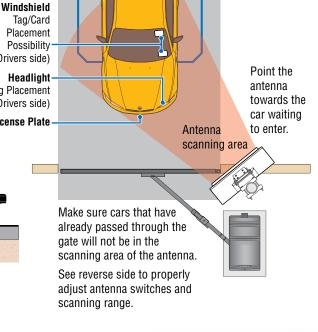
.' Antenna Plane



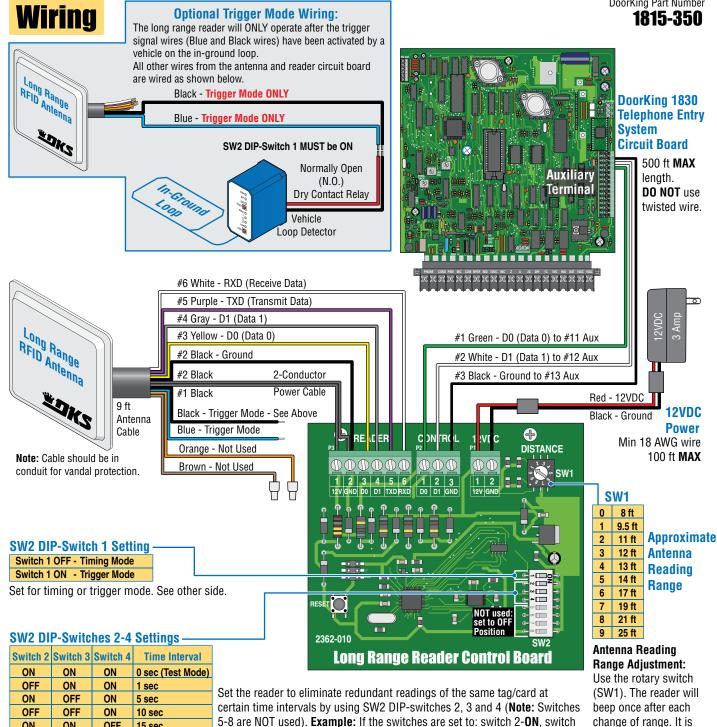
**Tags/Card Placement on Cars:** It should be placed on the side of the car (headlight/windshield) closest to where the antenna is located. The tags/card needs to be placed in **visual sight** of antenna or antenna can **NOT** read tags/card. **Never** place tags/card in a position that will block the drivers vision.











#### **Test Mode**

ON

ON

OFF

OFF

OFF

**OFF** 

OFF

15 sec

20 sec

25 sec

30 sec

ON

OFF

ON

SW2 DIP-switches 2, 3 and 4 MUST be set set to the **ON** position (right). This will put the system in test mode. By choosing Timing/Trigger mode on DIP-switch 1, you can test in either operating mode. Test mode is used to calibrate and adjust the maximum reading range or maximum distance reader can read a tag/card. In timing test mode, reader sends out read signals at a default rate of 10Hz. After each successful tag/card read, you will hear a beep. As long as a tag/card is within range and in sight of the antenna, you will hear ten beeps per second. This feature helps when adjusting the reader's reading range, using the rotary switch SW1. In "trigger" test mode, the same is achieved in the presence of a valid trigger signal (car on loop).



also a good practice to

"test mode" to benefit

from the continuous beeping feature while

adjusting the range.

put the system into

3-OFF, switch 4-ON) the reader will read a tag/card, beep and report it to the

access controller. For the next five (5) seconds, if it reads the same tag/card

again, it will ignore it. It will not beep or report it to the access controller.