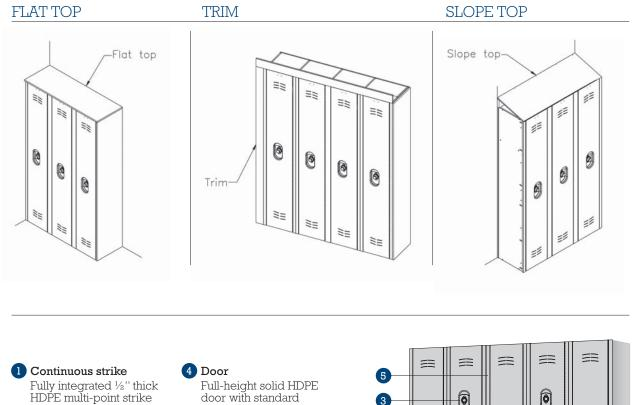


DESIGN OPTIONS



for improved locking performance and security

2 Latch

Multi-point push-to-close latch made of injection molded plastic

3 Lock

Fully compatible with most standard and recessed combination locks

ventilation

5 Frame

Solid HDPE tongue and groove construction with corrosion resistant mechanical fasteners

6 Hinge

Full-height anodized steel piano hinge



NOTE: Job-Specific Specifications for all orders are located on shop drawing layouts.

Custom Configurations are available.

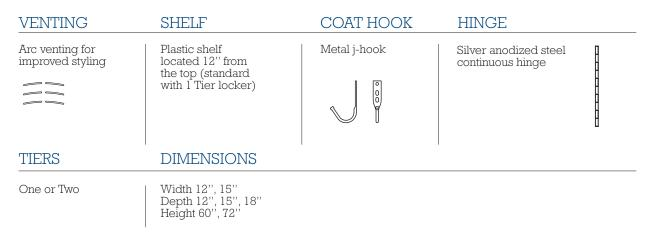
(Drawings are not to scale)





STANDARD & OPTIONAL DESIGN OPTIONS

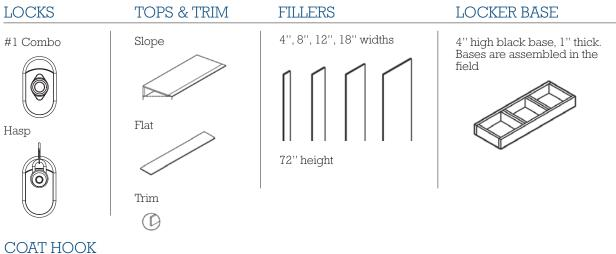
STANDARD OFFERINGS



NOTES:

1. Most lockers are available in banks of 1, 2, and 3.

OPTIONAL OFFERINGS



COATHOOK

Double-prong black coat hook



NOTE: Job-Specific Specifications for all orders are located on shop drawing layouts. Custom Configurations are available. (Drawings are not to scale)

