



**Liquid-Cooled Gaseous Engine** 

GENERAC

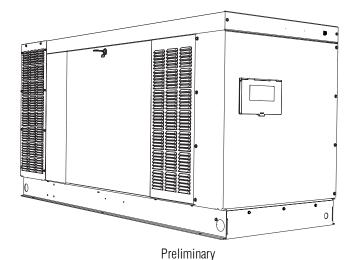
### **INCLUDES:**

- Two-Line LCD Multilingual Digital Evolution™ Controller (English/Spanish/French/Portuguese) With External Viewing Window for Easy Indication of Generator Status and Breaker Position
- Isochronous Electronic Governor
- Sound Attenuated Enclosure
- Closed Coolant Recovery System
- Smart Battery Charger
- UV/Ozone Resistant Hoses
- ±1% Voltage Regulation
- Field Convertible Fuel Type With No Mechanical Adjustment Required
- 5 Year Limited Warranty
- UL 2200 Listed
- Listed and labeled by the Southwest Research Institute allowing installation as close as 18 in (457 mm) to a structure.\*

\*Must be located away from doors, windows, and fresh air intakes and in accordance with local codes. Pending Laboratory Testing.

https://assets.swri.org/library/DirectoryOfListedProducts/ ConstructionIndustry/973\_DoC\_204\_13204-01-01\_Rev9.pdf Standby Power Rating

RG060 (Aluminum - Bisque) - 60 kW 60 Hz RG080 (Aluminum - Bisque) - 80 kW 60 Hz







Meets EPA Emission Regulations

### **FEATURES**

- INNOVATIVE DESIGN & PROTOTYPE TESTING: are key components of GENERAC'S success in "IMPROVING POWER BY DESIGN." But it doesn't stop there. Total commitment to component testing, reliability testing, environmental testing, destruction and life testing, plus testing to applicable CSA, NEMA, EGSA, and other standards, allows users to choose GENERAC POWER SYSTEMS with the confidence these systems will provide superior performance.
- O TEST CRITERIA:
  - ✓ PROTOTYPE TESTED ✓ NEMA MG1-22 EVALUATION
     ✓ SYSTEM TORSIONAL TESTED
     ✓ MOTOR STARTING ABILITY
- MOBILE LINK® CONNECTIVITY: Free with select Protector Series standby generator sets, Mobile Link Wi-Fi allows users to monitor the generator set status from anywhere in the world using a smartphone, tablet, or PC. Easily access information such as the current operating status and maintenance alerts. Users can connect an account to an authorized service dealer for fast, friendly, and proactive service. With Mobile Link, users are taken care of before the next power outage.
- O SOLID-STATE, FREQUENCY COMPENSATED VOLTAGE REGULATION: This state-of-the-art power maximizing regulation system is standard on all Generac models. It provides optimized FAST RESPONSE to changing load conditions and MAXIMUM MOTOR STARTING CAPABILITY by electronically torque-matching the surge loads to the engine. Digital voltage regulation at ±1%.
- SINGLE SOURCE SERVICE RESPONSE: from Generac's extensive dealer network provides parts and service know-how for the entire unit, from the engine to the smallest electronic component.
- GENERAC TRANSFER SWITCHES: Long life and reliability are synonymous with GENERAC POWER SYSTEMS. One reason for this confidence is the GENERAC product line is offered with its own transfer systems and controls for total system compatibility.











2 of 6

### 60/80 kW

# **Preliminary Application & Engineering Data**

### **GENERATOR SPECIFICATIONS**

Туре	Synchronous
Rotor insulation class	Н
Stator insulation class	Н
Telephone interference factor (TIF)	<50
Alternator output leads 1-phase	4 wire
Alternator output leads 3-phase	6 wire
Bearings	Sealed ball
Coupling	Flexible disc
Excitation system	Direct

### **VOLTAGE REGULATION**

Туре	Electronic
Sensing	Single-phase
Regulation	± 1%

### **GOVERNOR SPECIFICATIONS**

Туре	Electronic
Frequency regulation	Isochronous
Steady state regulation	± 0.25%

### **ELECTRICAL SYSTEM**

Battery charge alternator	12 Volt 30 Amp
Static battery charger	2.5 Amp
Recommended battery (battery not included)	Group 27F, 725CCA
System voltage	12 Volts

### **GENERATOR FEATURES**

Revolving field heavy duty generator Directly connected to the engine Operating temperature rise 120 °C above a 104 °F (40 °C) ambient Class H insulation is NEMA rated Class F insulation is NEMA rated All models fully prototyped tested

### **ENCLOSURE FEATURES**

Aluminum weather protective enclosure	Provides protection against mother nature. Electrostatically applied textured epoxy paint for added durability.
Enclosed critical grade muffler	Quiet, critical grade muffler is mounted inside the unit to prevent injuries.
Small, compact, attractive	Makes for an easy, eye appealing installation.
SAE	Sound attenuated enclosure ensures quiet operation.

### **ENGINE SPECIFICATIONS: 60/80 kW**

Make	Generac
Model	Inline 4 cylinder
Cylinders	4
Displacement (Liters)	4.5
Bore (in / cm)	4.5 / 11.4
Stroke (in / cm)	4.25 / 10.8
Compression ratio	8.85:1
Intake air system	Turbocharged and aftercooled
Lifter type	Hydraulic

### **ENGINE LUBRICATION SYSTEM**

Oil pump type	Gear
Oil filter type	Full flow spin-on cartridge
Crankcase capacity (qt / L)	11.6 / 11

### **ENGINE COOLING SYSTEM**

Туре	Ethylene glycol 50/50 Mix
Water Pump	Belt-driven
Fan Speed (rpm)	2,100
Fan Diameter (in / cm)	20 / 50.8
Fan Mode	Pusher

### **FUEL SYSTEM**

Fuel type	Natural gas, liquid propane vapor
Fuel shut off solenoid	Standard
LP fuel pressure	7 – 14 in water column (1.74 – 3.48 kPa)
NG fuel pressure	3.5 – 14 in water column (0.87 – 3.48 kPa)

### 60/80 kW

# **Operating Data**

**GENERAC** 

### **GENERATOR OUTPUT VOLTAGE/kW - 60 Hz**

		kW LPG	Amp LPG	kW Nat. Gas	Amp Nat. Gas	CB Size (Both)
D0000	120/240 V, 1Ø, 1.0 pf	TBD	TBD	80	333	400
	120/208 V, 3Ø, 0.8 pf	TBD	TBD	80	277	300
RG080	120/240 V, 3Ø, 0.8 pf	TBD	TBD	80	240	250
	277/480 V, 3Ø, 0.8 pf	TBD	TBD	80	120	150
RG060	120/240 V, 1Ø, 1.0 pf	60	250	60	250	300
	120/208 V, 3Ø, 0.8 pf	60	208	60	208	250
	120/240 V, 3Ø, 0.8 pf	60	180	60	180	200
	277/480 V, 3Ø, 0.8 pf	60	90	60	90	100

### **SURGE CAPACITY IN AMPS**

### Voltage Dip @ < .4 pf

15%	30%
10/0	30 /0

RG060	120/240 V, 1Ø	TBD	TBD
	120/208 V, 3Ø	TBD	TBD
nduou	120/240 V, 3Ø	TBD	TBD
	277/480 V, 3Ø	TBD	TBD
	120/240 V, 1Ø	TBD	TBD
RG080	120/208 V, 3Ø	TBD	TBD
nauou	120/240 V, 3Ø	TBD	TBD
	277/480 V, 3Ø	TBD	TBD

### Note: Fuel pipe must be sized for full load.

For Btu content, multiply ft<sup>3</sup>/hr x 2520 (LP) or ft<sup>3</sup>/hr x 1000 (NG)

For megajoule content, multiply  $m^3/hr \times 93.15$  (LP) or  $m^3/hr \times 37.26$  (NG)

Refer to "Emissions Data Sheets" for maximum fuel flow for EPA and SCAQMD permitting purposes.

3 of 6

# **GENERAC**

# **Operating Data**

### **ENGINE PARAMETERS**

60/80 kW

### POWER ADJUSTMENT FOR AMBIENT CONDITIONS

### **CONTROLLER FEATURES**

Two-Line Plain Text multilingual LCD	Simple user interface for ease of operation.
Mode buttons: AUTO	Automatic Start on Utility failure. 7 day exerciser.
0FF	Stops unit. Power is removed. Control and charger still operate.
MANUAL	Start with starter control, unit stays on. If utility fails, transfer to load takes place.
Programmable Start Delay Between 10-30 Seconds	10 sec standard
Engine Start Sequence	Cyclic cranking: 16 sec on, 7 rest (90 sec maximum duration)
Engine Warm-up	
Engine Cool-Down	1 min
Starter Lock-Out.	Starter cannot re-engage until 5 sec after engine has stopped.
Smart Battery Charger	
Automatic Voltage Regulation With Over and Under Voltage Protection	
Automatic Low Oil Pressure Shutdown	
Overspeed Shutdown	Standard, 72 Hz
High Temperature Shutdown	Standard
Overcrank Protection	Standard
Safety Fused	
Failure to Transfer Protection	Standard
Low Battery Protection	
50 Event Run Log	
Future Set Capable Exerciser	
Incorrect Wiring Protection	

STANDBY RATING: Standby ratings apply to installations served by a reliable utility source. The standby rating is applicable to varying loads for the duration of a power outage. There is no overload capability for this rating. Ratings are in accordance with ISO-3046-1. Design and specifications are subject to change without notice.

5 of 6

# 60/80 kW

# **Available Accessories**

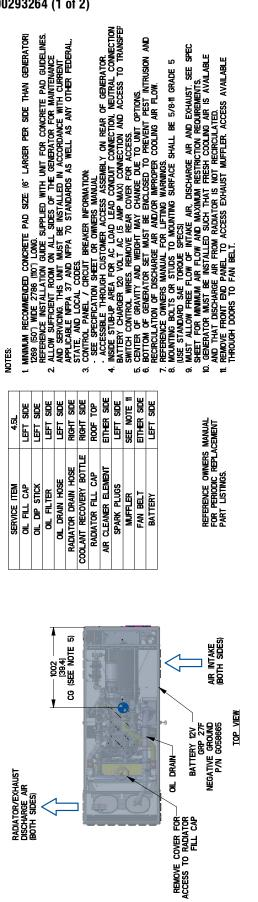
**GENERAC** 

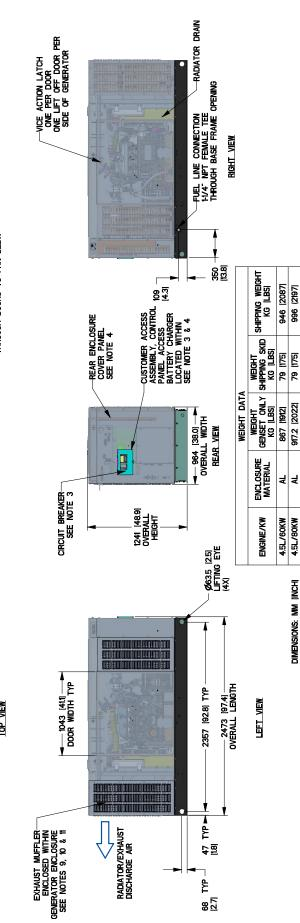
Model #	Product	Description
G0071690	Mobile Link <sup>®</sup> 4G LTE Cellular Accessory	The Mobile Link 4G LTE Cellular Accessory allows users to monitor generator status from anywhere in the world, using a smart phone, tablet, or PC. Easily access information such as the current operating status and maintenance alerts. Users can connect an account with an authorized service dealer for fast, friendly, and proactive service. With Mobile Link, users are taken care of before the next power outage. Harness adapter kit required. Available in the U.S., Mexico, and Canada.
G006478-0	Kit, Adapter Mobile Link L/C (Required for QT and RG Series)	The Harness Adapter Kit is required to make liquid-cooled units compatible with Mobile Link
G007992-0	Cold Weather Kit	If the temperature regularly falls below 32 °F (0 °C), install a cold weather kit to maintain optimal battery temperature. Kit consists of battery warmer with thermostat built into the wrap.
G007990-0	Extreme Cold Weather Kit	Recommended where the temperature regularly falls below 32 °F (0 °C) for extended periods of time. For liquid cooled units only.
G005651-0	Base Plug Kit	Add base plugs to the base of the generator to keep out debris.
G005703-0 - Bisque	Touch-up Paint Kit	If the generator enclosure is scratched or damaged, it is important to touch up the paint to protect from future corrosion. The touch-up paint kit includes the necessary paint to correctly maintain or touch up a generator enclosure.
G007991-0	Scheduled Maintenance Kit	The liquid-cooled scheduled maintenance kits offer all the hardware necessary to perform complete maintenance on Generac liquid-cooled generators (oil not included).
G006664-0	Local Wireless Monitor	Completely wireless and battery powered, Generac's wireless remote monitor provides you with instant status information without ever leaving the house.
G006665-0	Wireless Remote Extension Harness	Recommended for use with the Wireless Remote on units up to 60 kW, required for use on units 70 kW or greater.
G007993-0	E-Stop	E-stop allows for immediate fuel shutoff and generator shutdown in the event of an emergency.
G007005-0	Wi-Fi LP Fuel Level Monitor	The Wi-Fi enabled LP fuel level monitor provides constant monitoring of the connected LP fuel tank. Monitoring the LP tank's fuel level is an important step in making sure your generator is ready to run during an unexpected power failure. Status alerts are available through a free application to notify when your LP tank is in need of a refill.
G007000-0 (50 amp) G007006-0(100 amp)	Smart Management Module	Smart Management Modules (SMM) are used to optimize the performance of a standby generator. It manages large electrical loads upon startup and sheds them to aid in recovery when overloaded. In many cases, using SMM's can reduce the overall size and cost of the system.
A0000018981	Ultrasonic Cleaner Solution	An ultra-concentrated anti-corrosive cleaning solution engineered to reach the smallest cavities to clean the toughest contaminants. This water based formula is non-toxic, biodegradable, safe for both metal and plastic surfaces and is superior in rinsability.
A0000019001	All Surface Protectant	All surface protectant for vinyl, rubber, plastics creates a barrier that seals & protects surfaces from water, UV rays while renewing the look of the surface.

6 of 6

GENERAC

Drawing A0000293264 (1 of 2)





**GENERAC** 

Drawing A0000293264 (2 of 2)

