Project Name: Part Number: Type:

# **UFO PARKING GARAGE**

# **OUTDOOR**

#### **FEATURES**

- Low profile die-cast aluminum housing
- Factory Select Finishes: Bronze (BRZ), Black (BLK), Silver (SLV), and White (WHT)
- Custom colors finishes available<sup>1</sup>
- Frosted Polycarbonate Lens (std.)
- T5 Wide distribution or T5 narrow lowbay optic(LB) (concentrated distribution for atrium or exit/egress applications)
- Up to 10% uplight standard eliminates cave effect
- Mounting: Quick surface mount bracket (std.), ½" pendant (std.), or optional trunnion mount bracket
- Four ½" coin plugs on sides for conduit or photocell
- 120-277V Universal Voltage or 347-480V High Voltage
- 0-10V Dimmable Driver (std.)
- Battery backup & cold weather battery options available
- PIR Occupancy, Photocell & Bi-Level Dimming sensors available
- Wireless control integrated luminaire
- 3000K, 4000K & 5000K CCT
- >80 Color Rendering Index (CRI)
- Calculated L70 >100,000 hrs @ 25°C per TM-21-11
- IP66 Rated Luminaire
- 5 Year Warranty (std); 10 Year Warranty Optional
- ETL Listed for Wet Locations
- DesignLights Consortium® Premium Qualified Luminaire

<sup>1</sup>Contact factory for pricing and availability























407-478-3759

www.ilp-inc.com

**Product Overview** 

SCAN ME



















## SUITABLE APPLICATIONS

• Parking Garages

Canopies

• Entrance Way

## **ORDERING GUIDE:**

SERIES		WATTS	DRIVER	ССТ	DISTRIBUTION		MOUNTING	FINISH <sup>4</sup>		
UFO UFO	Parking Garage	28WLED	<b>UNIV</b> 120-277V	120-277V 50 BLANK - Wide BLANK <sup>3</sup> Surface Mount		BLANK Bronze				
		40WLED	HV <sup>1,2,9</sup> 347-480V	40	LB - Narrow	PEN5 3,8	60" leads for Pendant Mounting	BLK	Black	
WARR	ANTY	58WLED		30		SCON <sup>3</sup>	Side Conduit	SLV	Silver	
BLANK 10YR <sup>12,13</sup>	5 year 10 year	75WLED		35 <sup>12</sup>		TRN <sup>3</sup>	Adjustable Trunnion	WHT CC	White Custom Color	

	OPTIONS		CONTROLS
	Factory Installed		BASIC - Factory Installed
DIM <sup>5</sup>	DIM Leads pulled from unit for external signal	USBD <sup>11</sup>	Bluetooth User Select Bi-Level Dim Occ. Sensor
CORD/6FT	6ft 3-Conductor Cord without plug (120-277V)		(x= Mounting Height 2=8', 3=20', 7=40')
CORD/10FT	10ft 3-Conductor Cord without plug (120-277V)	BDXX	Preset Bi-Level Dim Sensor (xx=% ex: 20,30)
RED3/4	1/2" Conduit Enlarger for pendant mounting to 3/4" conduit	BDXXPC	Preset Bi-Level Dim Sensor w/ photocell (xx=% ex: 20,30)
SP16,7	10KA Max Univolt Surge Protector	WLOS	PIR Occupancy Sensor
SP2 6, 7	20kA Max Univolt Surge Protector		
SP480V2 <sup>2,7</sup>	20kA Max 347-480V Surge Protector		ADVANCED - Factory Installed
FUSE/SXXX	Single-line Voltage Fuse (120, 277 or 347V)	SU/5S/LR/IL <sup>2,6</sup>	Enlighted 5S Individual Lighting (IL) Sensor with Control Unit
FUSE/DXXX	Dual-line Voltage Fuse (208, 240 or 480V)	SU/5S/LR/CL <sup>2,6</sup>	Enlighted 5S Connected Lighting (CL) Sensor with Control Univ
FI/ILBCP05 <sup>2,6</sup>	5W LED (32°F-104°F)	SU/5S/LR/IOT <sup>2,</sup>	<sup>6</sup> Enlighted 5S Internet of Things (IOT) Sensor with Control Unit
LEDBB <sup>2,6</sup>	16W 120-277V LED Battery Backup (32°-104°F) CEC title 20 compliant	SYN <sup>2,6</sup>	Synapse Control System
LEDBBCT <sup>2,6</sup>	14W UNIV CT Battery backup (-4°F–104°F)	SYNS/LX <sup>2,6</sup>	Synapse Control System w/ Sensor
LEDBBCT7 <sup>2,6</sup>	10W UNIV CT Battery backup (-4°F-104°F)		(x=Mounting height, 2=8',3=20', 7=40')
SMLxxxx	Specified Lumen Output (xxxx = lumen output)		
SD347 1,6,9	347V Step Down Transformer		
SD480 1,6,9	480V Step Down Transformer		

	Ship with Accessories
BCS	Bird Cone Shield (Pendant Mount Only)

<sup>2</sup> Not available with SD347 or SD480 options

<sup>3</sup>3 conductors provided, for 5 conductors for external signal select "DIM" option

<sup>1</sup> Does not qualify for DLC

- <sup>4</sup>Bronze, Black, Silver & White finishes are standard. Consult factory
- for pricing & availability of other finishes; subject to longer lead times
- Not available with HV option
- <sup>7</sup>SP1/SP2 specified in combination w/ battery backups separate surge protectors are required per electrical line
- Ship with Accessories PCU<sup>2,6</sup> Electronic UNIV Photocell (120-277V)
- 8 Pendant provided by others Not available in 28WLED Model
- 11 Requires bluetooth enabled device for programming (provided by others)
- 12 Contact Factory for more details
- <sup>13</sup> Requires additional surge protection (SP1,SP2, SP480V2); For additional details see general terms and conditions

# **UFO PARKING GARAGE**

# **OUTDOOR**

LED SYSTEMS INFORMATION <sup>1</sup>		3000K			4000K			5000K					
Part Numbers	Distribution	Lumens	Efficacy	DLC <sup>3</sup>	Lumens	Efficacy	DLC <sup>3</sup>	Lumens	Efficacy	DLC <sup>3</sup>	Max Ambient	Watts²	Replaces
UFO-28WLED	Wide	3,245 lm	117 lm/W	PRM	3,450 lm	124 lm/W	PRM	3,462 lm	126 lm/W	PRM	125° F	27 W	150W MH
	LB	3,584 lm	135 lm/W	PRM	3,819 lm	144 lm/W	PRM	3,864 lm	146 lm/W	PRM	145° F		
LIEO 40\A/I ED	Wide	4,702 lm	112 lm/W	STD	4,985 lm	118 lm/W	PRM	5,014 lm	119 lm/W	PRM	110° F	40 W	150W MH
UFO-40WLED	LB	5,250 lm	131 lm/W	PRM	5,567 lm	139 lm/W	PRM	5,610 lm	140 lm/W	PRM	125° F		
UFO-58WLED	Wide	7,210 lm	125 lm/W	PRM	7,135 lm	125 lm/W	PRM	7,171 lm	126 lm/W	PRM	130° F	57 W	175W MH
	LB	7,288 lm	127 lm/W	PRM	7,260 lm	126 lm/W	PRM	7,297 lm	127 lm/W	PRM	130° F		
UFO-75WLED	Wide	9,310 lm	121 lm/W	PRM	9,148 lm	119 lm/W	PRM	9,275 lm	123 lm/W	PRM	125° F	76 W	250\4/ \4/
	LB	9,546 lm	125 lm/W	PRM	9,449 lm	122 lm/W	PRM	9,640 lm	126 lm/W	PRM	125° F		250W MH

Values are nominal, see IES file for more detail

#### **SPECIFICATIONS**

#### **CONSTRUCTION**

The UFO Parking Garage luminaire features a rugged low-profile die-cast aluminum housing with a durable Bronze or White polyester powder coat finish to withstand extreme weather changes without cracking or peeling. Alternate standard or custom finishes are wet painted over the bronze powder coat (Consult Factory). The UV stabilized and impact resistant diffuse polycarbonate lenses are designed to provide maximum rigidity and optical transmissions up to 92%. The lenses seal to the housing with a one-piece gasket creating an IP66 rating for maximum ingress protection. An integral galvanized hinged quick surface mount bracket is provided for ease of installation.

#### **ELECTRICAL**

High-performance driver features over-voltage, under-voltage, short circuit and over temperature protection. 0-10V dimming (10% - 100%) standard. Standard Universal Voltage (120-277 Vac) Input 50/60 Hz or optional High Voltage (347-480 Vac). L70 >100,000 hrs. in accordance of IESNA TM-21-11 Projected values at 25°C Ambient temperature. Total harmonic distortion: <20%. Power factor: >0.90. Input power stays constant over life. Minimum 6kV surge rating meets a minimum Category C Low operation (per ANSI/ IEEE C62.41.2). Additional protection is available in 10kV and 20kV options. Optional 120-277V standard, CEC Title 20 compliant, and Cold Temp Battery backups are available. The 90-minute batteries provide constant power to the LED system, ensuring code compliance and a test switch/indicator button is installed on the housing for ease of maintenance.

#### INSTALLATION

The UFO features an integral quick surface mount bracket, eliminating the need to open the luminaire during installation to the Junction box or ceiling surface resulting in IP66 ingress protection that is effortless and secure. Four ½" conduit entry points allow for surface-conduit wiring. The UFO can be pendant mounted with ½" pendant stems (provided by others). Trunnion mounting available with 14"-22" adjustability. For surface mount applications the 12" 3-conductor fixture leads exit the back of the casting through a water-tight connector. For pendant applications 60" 3-conductor leads are provided unless otherwise specified. For Trunnion mount a 3-conductor 60" outdoor cable is provided with cord grip. For 5-conductor leads for control via external signal "DIM" must be specified.

#### WARRANTY

5 Year Warranty Standard; 10 Year Warranty Optional (<u>Terms and</u> Conditions apply).

#### **OPTICS**

The UFO ships standard with a diffuse polycarbonate lens that virtually eliminates glare and optimizes the delivered light for maximum visual comfort and uniformity. While its curved LED board with densely populated mid-power LEDs, eliminates pixilation and provides up to 10% uplight (Std.) to eliminate cave effect. The UFO is available with a T5 wide distribution or Optional T5 narrow lowbay optic (LB) (concentrated distribution for atrium, lowbay, or exit/egress applications. Available in 3000K, 4000K or 5000K color temperature (CCT) per ANSI C78.377. Consult factory for availability of alternate CCTs.

#### **THERMAL**

The UFO features an array of High-efficacy mid-power LED's on a curved LED board that is mounted directly to a cast aluminum housing with heat dissipating fins to provide excellent thermal performance extending the life of electronic components. Operating Ambient Temperature: See table on page 2.

#### **CONTROLS**

Standalone Controls: Four ½" NPT apertures allow for field installed 120-277V universal electronic pencil photocells. Optional PIR sensors available installed directly in the center of the housing door. Sensors provide optional on/off control, photocell capability, bi-level dimming, and bluetooth configuration allows for onsite modifications.

Wireless Control Systems: The UFO is wireless mesh controls ready with IR-TEC, Enlighted, and Lutron Limelight wireless control platforms. Available with and without PIR sensors. Inquire with factory for more information or for additional controls options, including customer supplied items.

#### CERTIFICATIONS

UL Listed for wet locations. DesignLights Consortium® (DLC) Premium qualified product and DLC qualified product. Not all versions of this product may be DLC Premium qualified or DLC qualified. Please check the DLC Qualified Products List at www.designlights.org/QPL to confirm which versions are qualified. Title 24 Compliant with select options; see local ordinance for qualification information.

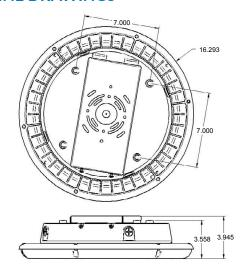
<sup>&</sup>lt;sup>2</sup>Electrical data at 25C (77F). Actual wattage may differ by +/-10%.

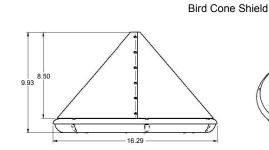
<sup>&</sup>lt;sup>3</sup>Please be sure to check DLC website for updates and current listing

# **UFO PARKING GARAGE**

# OUTDOOR

## **LINE DRAWINGS**








## **MOUNTING OPTIONS**

- Quick Mount Bracket Standard base of installation when surface mounting to either the ceiling or junction box
- Pendant ½" threaded pendant can be mounted through ½" coin plug on top of fixture (Supplied by other)
- TRN Trunnion Mount Bracket










# 

## **FACTORY SELECT FINISH GUIDE**



со	LOR NAME AND DESCRIPTION	SHEEN	PRICING		
WHT	- ILP White	SEMI GLOSS	Standard		
SLV	- ILP Silver - Ultrasonic Chrome	GLOSS	Standard		
BRZ	- ILP Bronze	SEMI GLOSS	Standard		
BLK	- ILP Black	SEMI GLOSS	Standard		

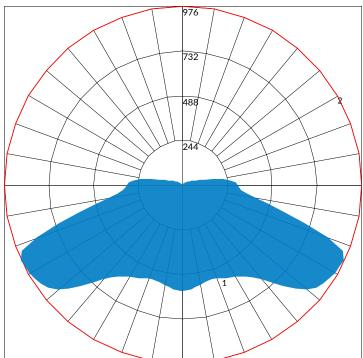
COLORS SHOWN ABOVE ARE TO BE USED AS REFERENCE, NOT EXACT MATCH. PLEASE REQUEST PAINT CHIPS FOR EXACT MATCH.

# **UFO PARKING GARAGE**

# OUTDOOR

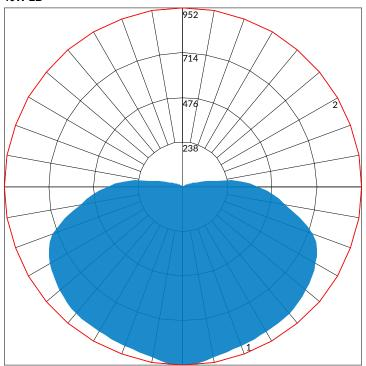
## PHOTOMETRIC REPORT

#### 40W

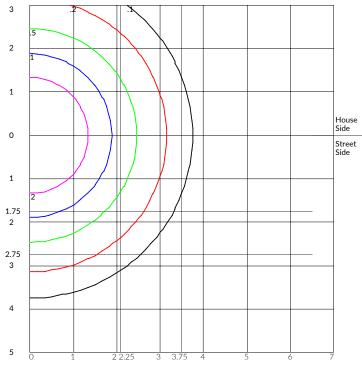


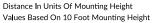
Maximum Candela = 976.3 Located At Horizontal Angle = 0, Vertical Angle = 65 # 1 - Vertical Plane Through Horizontal Angles (0 - 180) (Through Max. Cd.) # 2 - Horizontal Cone Through Vertical Angle (65) (Through Max. Cd.)

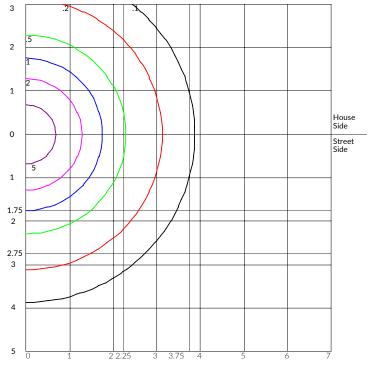
#### 40W LB



Maximum Candela = 951.9 Located At Horizontal Angle = 0, Vertical Angle = 0 # 1 - Vertical Plane Through Horizontal Angles (0 - 180) (Through Max. Cd.) # 2 - Horizontal Cone Through Vertical Angle (0) (Through Max. Cd.)







Distance In Units Of Mounting Height Values Based On 10 Foot Mounting Height