

INDUSTRIAL AND COMMERCIAL LIGHTING MFR SINCE 2003 PROJECT NAME ITEM # FIXTURE SCHEDULE NOTES

# **Oslo** Series

The Oslo Compact Linear High Bay Fixture is the ultimate solution for lighting up your warehouse, industrial facility, or any large indoor space with unparalleled efficiency and brilliance. Crafted with precision and durability in mind, it boasts a sleek, modern design that seamlessly integrates into any environment. Its compact size ensures easy installation and it's CCT Selectable capability, allows you to customize the color temperature to suit your specific needs and preferences.

### Specifications – 78W

CRI	<80	Ratings and Certifications	cULus, DLC 5.1 Premium, Damp Location	
Light Source	LED	Dimmable	0-10V, dim to off	
Voltage	120-277∨	Beam Angle	Wide	
Color Temperature	Selectable 4000K/5000K	Mounting Options	Suspension mount (vhook included), 3' Hanging Chains, 5' and 10' Aircraft Cable Kit	
Wattage	78W	Operating Temperature	-20° C to 50° C (-4° F to 122° F)	
LPW	150	Lumens	11,000	
Housing	Stamped Metal	Finish	White	
Product Weight	5.5 lbs.	Product Dimensions	16.5" L x 10.2" W x 1.8" H	
Shipping Weight	6.9 lbs.	Shipping Dimensions	17.99" L x 11.02" W x 2.28" H	
Lifespan	L70 > 100,000	Warranty	5 Year	



2750 South 163rd St., New Berlin, WI 53151 • (888) 454-4480 Website: Warehouse-lighting.com • Email: requests@warehouse-lighting.com



PROJECT NAME ITEM # FIXTURE SCHEDULE NOTES

### **Order Information**

Oslo Series		Example: WL-CLHB-78W-2CTS-WH-G1		
Series	Wattage	Color Temperature	Finish	Generation
WL-CLHB	<b>78W</b> 78 Watts <b>155W</b> 155 Watts <b>270W</b> 270 Watts	<b>2CTS</b> Selectable 4000K/5000K	<b>WH</b> White	G1

## **DLC Information**

Item	DLC Version	DLC ID	Wattage	Lumens
WL-CLHB-78W-2CTS-WH-G1	5.1 Premium	S-0J6ZQF	78W	11,700
WL-CLHB-155W-2CTS-WH-G1	5.1 Premium	S-VTFP47	155W	23,250
WL-CLHB-270W-2CTS-WH-G1	5.1 Premium	S-5BLF1K	270W	40,500

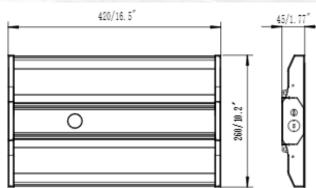
### Dimensions

Item	Length	Width	Height	Weight
WL-CLHB-78W-2CTS-WH-G1	16.5"	10.2"	1.8"	5.5 lbs.
WL-CLHB-155W-2CTS-WH-G1	22.8"	10.2"	1.8"	7.1 lbs.
WL-CLHB-270W-2CTS-WH-G1	31.1"	10.2"	1.8"	10.4 lbs.

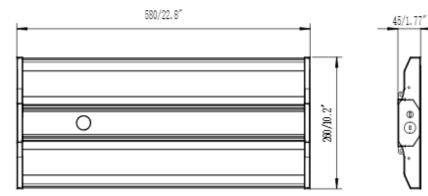


INDUSTRIAL AND COMMERCIAL LIGHTING MFR SINCE 2003 PROJECT NAME ITEM # FIXTURE SCHEDULE NOTES

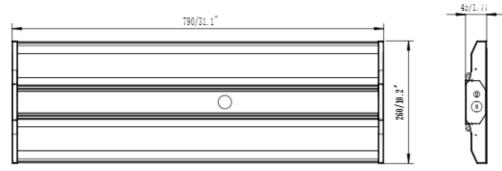
#### WL-CLHB-78W



#### WL-CLHB-155W



#### WL-CLHB-270W



2750 South 163rd St., New Berlin, WI 53151 · (888) 454-4480 Website: Warehouse-lighting.com · Email: requests@warehouse-lighting.com