LRT SERIES Commercial Lighting

LRT-HL-2X2-MCTP

PREMIUM HIGH-LUMEN RETROFIT TROFFER-POWER & CCT ADJUSTABLE





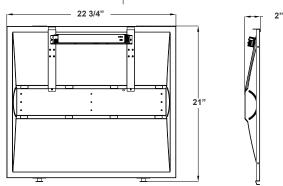
Elevate your lighting experience with the Westgate LED Retrofit Troffer – a perfect blend of innovation, efficiency, and reliability. Designed to seamlessly fit into existing troffer installations, this retrofit solution transforms traditional lighting systems into energy-efficient, cost-effective lighting with minimal effort.



Customer Name:

Project Name:

Note: Type:



21"(L) x 22 3/4"(W) x 2"(H)

Features

- 5-Year Warranty
- White Finish
- Rated Life: 50,000 Hours

- Lens: Polycarbonate
- Multi CCT & Power (Selectable Switch On Back Of Fixture)

Technical Specifications

Electrical:

Voltage: 120-277VAC 50/60Hz
Wattage: 15W/20W/25W
Power Factor: >0.97
Efficacy:125 LPW

Mechanical:

- White Finish
- Galvanized Steel Construction
- Integrated Securement Tabs for Securement to Existing Troffer Housing.
- Minimum Depth of only 3" Necessary To Allow Proper Clearance And Installation
- Retrofit Kit Is Powder Coated After Fabrication With High Quality, Durable Finish To Ensure No Unfinished Edges And Avoid Future Potential Of Corrosion.
- Components Fit Together Easily Without The Need For tools during installation. in addition the light module Can Be Removed From Below The Ceiling For Continent Maintenance And Upgrades
- Operating Temperature: -4°F ~ 122°F
- 5-Year Warranty

Lighting:

- Multi CCT & Power
 - (Selectable Switch On Back Of Fixture)
- Dimmable: 0~10V Dimming
- LED Type: SMD 2835
- Total Lumens: 1875LM/2500LM/3125LM
- Color Rendering Index: CRI ≥ 80
- Color Temperatures: 3500K/ 4000K/ 5000K
- Rated Life: 50,000 Hours

Applications:

 Elevate your lighting experience with the Westgate LED Retrofit Troffer – a perfect blend of innovation, efficiency, and reliability. Designed to seamlessly fit into existing troffer installations, this retrofit solution transforms traditional lighting systems into energyefficient, cost-effective lighting with minimal effort.torage

Other Models:

50W | 6250LM | LRT-HL-2X4-MCTP



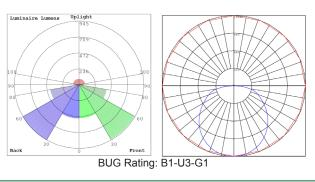


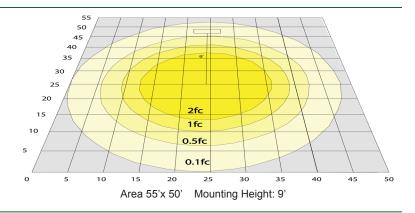






Photometrics: LRT-HL-2X2-MCTP





Other Views:







Side View

Front View

Back View

Performance Table: LRT-HL-2X2-MCTP

| MODEL NO. | Wattage | Voltage | Lumens | Color Temp. | BUG Rating | LPW |
|-----------------|-------------------|----------|----------------------------|-------------------------|------------|-----|
| LRT-HL-2X2-MCTP | 15W 20W 25W | 120~277V | 1875LM 2500LM 3250LM | 3500K 4000K 5000K | B1-U3-G1 | 125 |

Sample Ordering

| Model | High Lumen | | | Size | Color Temp. |
|-------|------------|----|----|------|---------------|
| LRT | - [| HL | _[| 2X2 | – MCTP |

Factory-Installed Options:

Blank = No Option For Accessories

OPT-EM-LTR = EMERGENCY BACKUP BATTERY MOUNTED ON TOP OF FIXTURE

OPT-SEN-2MDR-36 = PROGRAMMABLE MICROWAVE BI-LEVEL SENSOR

FACTORY-INSTALLED OPTIONS:





OPT-EM-LTR

OPT-SEN-2MDR-36

