LLVT2 SERIES

Industrial Lighting

WESTGATE THE FUTURE IS HERE...AND IT'S QUITE BRIGHT!

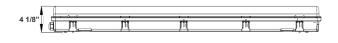
LLVT2-4FT-46W-MCT-D




Suitable for restaurants, bakeries, food facilities, gyms, pool areas workshops, garages, canopies, parking garages, cold storage facilities, food processing facilities, farmyards, and other harsh, humid, dusty, and wet environment lighting applications, and any application where NSF certified fixtures or high-end architectural designer grade fixtures are required.

NSF/ANSI 2:2015 Food Equipment: Splash Zone: Equipment surfaces that are subject to splash and food spillage during operation of the equipment other than those in a direct contact food-zone.







45 1/2"(L) x 4 5/8"(W) x 4 1/8"(H)

Features

- Grey Finish
- 5-Year Warranty
- LED Linear Vapor Light
- 50,000 Hours Rated Life

- Lens: Opal PC frosted opaque
- Vandal-Proof Polycarbonate Lens
- MCT: Multi Color Temperature (Selectable Switch Inside Fixture

Technical Specifications

Electrical:

Voltage: 120-277VAC 50/60Hz

Wattage: 46WPower Factor: >0.98

Efficacy: 133/ 135/ 138LPW

Mechanical:

- Grey Finish
- Housing: Polycarbonate
- Vandal-Proof Polycarbonate Lens
- Polycarbonate Construction Highly Impacts Resistant
- UV-stabilized Polycarbonate Diffuser Eliminates Glare
- Diffuser crystals enhance even light distribution
- Stainless Steel clips evenly seal the luminaire
- Stainless steel clamp
- Operating Temp: -22°F to 104°F
- Suitable for Wet Locations
- IP Rating: IP66

Lighting:

Dimmable: 0~10V Dimming

LED SMD type: 2835

Total Lumens: 6100LM/ 6200LM/6350LM

Multi-CCT(Selectable Switch Inside Fixture)

Color Temperatures: 3500K/ 4000K/ 5000K

Color Rendering Index: CRI ≥ 80

Applications:

- Ideal for offices, retail stores, showrooms, and residential applications. Uniquely suited for areas where accessing the fixture is challenging
- Suitable for restaurants, bakeries, food facilities, gyms, pool areas, and any application where NSF certified fixtures or high-end architectural designer grade fixtures are required.
- NSF/ANSI 2:2015 Food Equipment: Splash Zone: Equipment surfaces that are subject to splash and food spillage during operation of the equipment other than those in a direct contact food-zone

Other Models:

36W | 4700LM | LLVT2-4FT-36W-MCT-D

65W | 9150LM | LLVT2-4FT-65W-MCT-D









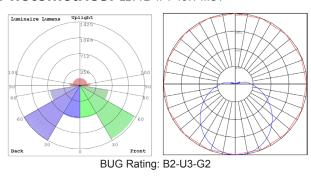


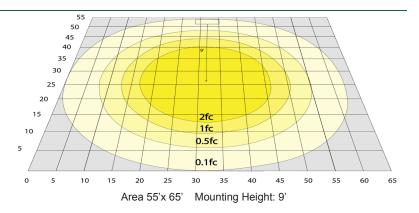






Photometrics: LLVT2-4FT-46W-MCT





Other Views:







Side View Front View Back View

Performance Table: LLVT2-4FT-46W-MCT

MODEL NO.	Wattage	Voltage	Lumens	Color Temp.	BUG Rating	LPW
LLVT2-4FT-46W-MCT-D	46W	120~277V	6100LM 6200LM 6350LM	3500K 4000K 5000K	B2-U3-G2	133 135 138

Sample Ordering

Model		Size		Wattage		Color Temp. Feature			
LLVT2	_	4FT	_	46W	_	MCT	_	D	

Factory-Installed Options:

Blank = No Option For Accessories

OPT-EM-CM1INT= INTERNAL EMERGENCY BACKUP BATTERY

OPT-HBC-125TL-WH = NEMA TWIST-LOCK PLUG 8FT, 15A, 125V, WHITE

OPT-HBC-277TL-WH = NEMA TWIST-LOCK PLUG 8FT, 15A, 277V, WHITE

OPT-HBC-125SB-WH = STRAIGHT BLADE PLUG 10FT, 15A,125V, 3-CONDUCTOR 18AWG,WHITE

OPT-SEN-2MDR-36=PROGRAMMABLE MICROWAVE BI-LEVEL SENSOR

WEC-3RC=OPTIONAL REMOTE CONTROL

SENSOR AND EMERGENCY BATTERY BACK UP OPTIONS:







OPT-HBC-125SB-WH

OPT-HBC-125TL-WH

OPT-HBC-277TL-WH







OPT-EM-CM1INT

OPT-SEN-2MDR-36

WEC-3RC

Example:

1. LLVT2-4FT-46W-MCT-D

2. LLVT2-4FT-46W-MCT-D OPT-EM-CM1INT (FOR LLVT2 4FT 46W MCT FIXTURE 120-277V)

(FOR LLVT2 4FT 46W MCT FIXTURE 120-277V) (INTERNAL EMERGENCY BACKUP BATTERY)



