





### KT-LED14PSRD-6C-9CSF-DIM

5" / 6" DOWNLIGHT RETROFIT TRIM

#### **DESCRIPTION**

5" / 6" Downlight Retrofit Trim | Power Select Technology | Color Select Technology | Quick-Disconnect E26 Base

#### **APPLICATION**

Ideal for residential, hospitality, retail, and other retrofit and new construction applications















#### **PRODUCT FEATURES**

- Features Keystone Power Select technology. Adjust power between 8W, 10W, or 14W
- Keystone Color Select technology offers SKU reduction and allows for easy, on-the-job adjustments: 2700K, 3000K, 3500K, 4000K, 5000K
- Includes quick-disconnect E26 base adaptor for easy install in retrofit applications
- Offers improved aesthetics vs. screw-in lamps while using the same easy, screw-in installation
- Ideal for retrofit, new construction, and remodel applications
- Suitable for a wide range of existing recessed can fixtures
- Smooth reflector trim offers clean, modern appearance

- Diffused lens reduces glare
- Interchangeable trims available in matte black, brushed nickel, and bronze
- Powered by Keystone TRIAC dimming LED driver; 10–100% dimming
- Ambient operating temperature: -20°C/-4°F to 40°C/104°F
- Suitable for use in wet locations
- Power factor: >0.90
- THD: <20%
- FCC Part 15, Subpart B, Class B
- CEC Compliant Flicker Rate (CEC JA10 std.)

#### PERFORMANCE SPECIFICATIONS

Catalog Number	Input Voltage	Wattage (Selectable)	CCT (Selectable)*	Lumen Output	Efficacy	CRI	Power Factor	Beam Angle	Lifetime
		14W	2700K	1220	87 lm/W			90º	50,000 hrs
			3000K	1240	89 lm/W				
			3500K	1260	90 lm/W				
			4000K	1260	90 lm/W				
			5000K	1240	89 lm/W				
	120V		2700K	920	92 lm/W				
		10W	3000K	940	94 lm/W				
KT-LED14PSRD-6C-9CSF-DIM			3500K	960	96 lm/W	>80	>0.9		
			4000K	960	96 lm/W				
			5000K	940	94 lm/W				
		8W	2700K	760	95 lm/W				
			3000K	780	98 lm/W				
			3500K	800	100 lm/W				
			4000K	800	100 lm/W				
			5000K	780	98 lm/W				

<sup>\*</sup> Preset to lowest CCT: 2700K

Color Uniformity: CCT (Correlated Color Temperature) range as per guidelines outlined in ANSI C78.377-2017





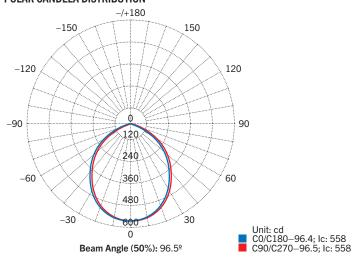


### KT-LED14PSRD-6C-9CSF-DIM

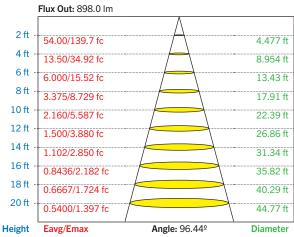
5" / 6" DOWNLIGHT RETROFIT TRIM

#### PHOTOMETRIC SPECIFICATIONS

#### POLAR CANDELA DISTRIBUTION

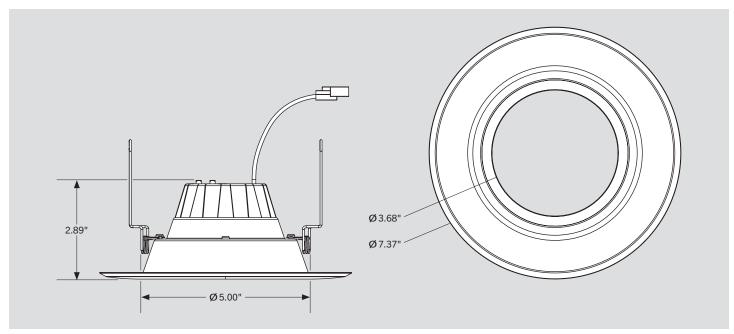


#### **LUX DISTANCE CURVE**



Curves show illuminated area and average illumination when lamp is at various distances.

#### **PHYSICAL SPECIFICATIONS**










## KT-LED14PSRD-6C-9CSF-DIM 5" / 6" DOWNLIGHT RETROFIT TRIM

#### POWER SELECT (WATTAGE) AND COLOR SELECT (CCT) ADJUSTMENT

This fixture is equipped with field-adjustable Keystone Power Select and Color Select technology.

- 1. Ensure power is off to the fixture.
- 2. Adjust dip switches to desired settings.



#### **COLOR SELECT ADJUSTMENT SWITCH**

Set dip switch to adjust CCT between 2700K, 3000K, 3500K, 4000K, and 5000K. Fixture comes preset at 2700K.

#### POWER SELECT ADJUSTMENT SWITCH

Set dip switch to adjust wattage between 8W, 10W, and 14W. Fixture comes preset at 14W.



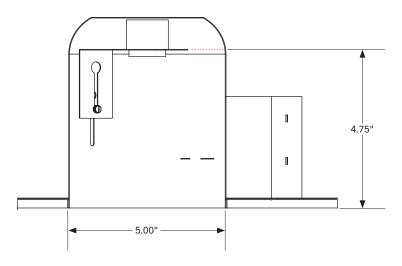




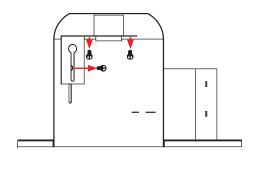
## KT-LED14PSRD-6C-9CSF-DIM 5" / 6" DOWNLIGHT RETROFIT TRIM

#### **INSTALLATION INSTRUCTIONS**

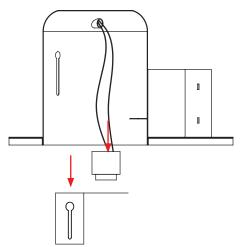
The existing luminaire housing must be equal to or larger than over-all inner dimensions illustrated below.



- 1. Shut off power at the source of the recessed housing into which you are installing fixture. Remove existing trim and CFL or incandescent bulb.
  - **Note:** Follow all federal and local regulations when disposing of lamps and removed components.
- **2.** Unscrew the screws on socket bracket; push bracket upward to the top.



**3.** Remove existing socket mounting plate from the housing, then remove lamp socket from the plate.



(Installation Instructions continued on next page)





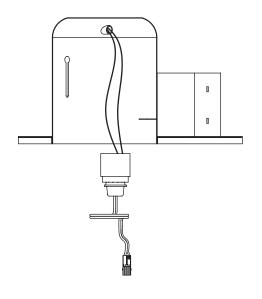


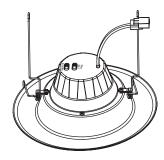
## SELECT

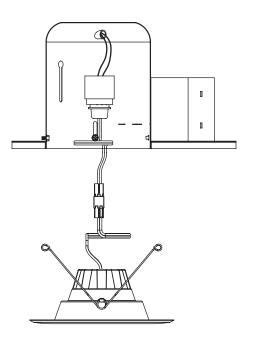
# KT-LED14PSRD-6C-9CSF-DIM 5" / 6" DOWNLIGHT RETROFIT TRIM

#### **INSTALLATION INSTRUCTIONS** (continued)

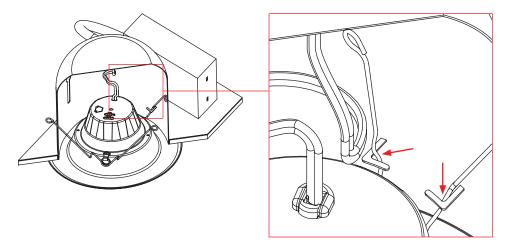
- 4. Screw E26 adaptor into the socket.
- **5.** Select desired Wattage and CCT using adjustment switches on driver box (see *Power Select (Wattage) and Color Select (CCT) Adjustment* on page 3).
- **6.** Plug E26 base cable connection into the recessed housing.

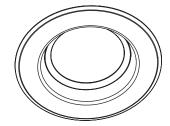






- **7.** Squeeze torsion springs as shown and install into the metal brackets inside the recessed housing. For proper installation, the torsion springs should be seated within the brackets and on both sides of the housing.
- **8.** Carefully place wires into the fixture, then push the LED trim into the housing until trim is flush with ceiling.











### KT-LED14PSRD-6C-9CSF-DIM 5" / 6" DOWNLIGHT RETROFIT TRIM

#### **OPTIONAL ACCESSORIES** (sold separately)

#### **GU24 ADAPTOR**

Catalog Number	Description	UPC	Easy Code
KT-ADPT-RD-GU24	GU24 Adaptor for downlight retrofit trim	843654137568	WTQ-04



#### **TORSION-SPRING ADAPTOR**

Catalog Number	Description	UPC	Easy Code
KT-ADPT-RD-6C-TS	Torsion-spring adaptor for 5" / 6" downlight retrofit trim	843654137667	GGR-44



#### INTERCHANGEABLE TRIM

Catalog Number	Description	UPC	Easy Code
KT-TRIM-RD-6C-MB	Interchangeable trim for 5" / 6" circular downlight retrofit trim; Matte black	843654137582	OGP-16
KT-TRIM-RD-6C-BR	Interchangeable trim for 5" / 6" circular downlight retrofit trim; Bronze	843654137605	MGF-76
KT-TRIM-RD-6C-BN	Interchangeable trim for 5" / 6" circular downlight retrofit trim; Brushed nickel	843654137629	JPJ-80



#### **GOOF RING**

Catalog Number	Description	UPC	Easy Code
KT-GOOF-RD-6C	Goof ring for 5" / 6" circular downlight; 10.51" diameter	843654137643	ECX-08



#### **ORDERING INFORMATION**

Catalog Number	Pack Qty.	UPC	Easy Code
KT-LED14PSRD-6C-9CSF-DIM	1	843654137452	KCE-92

#### **CATALOG NUMBER BREAKDOWN**

### KT-LED14PSRD-6C-9CSF-DIM

8 9 10 8 CRI 1 Keystone Technologies **5** Fixture Type 6 Nominal Size 7 Shape 2 LED Technology Recessed Downlight 5" / 6" Nominal C Circular 3 Wattage 4 Power Selectable **10** Color Select Designation 9 Special Indicator 11 Dimming **5** Fixture Type 2700K, 3000K, 3500K, 4000K, 5000K TRIAC Dimmable Color Select Technology 6 Nominal Size

- 7 Shape
- 8 CRI
- 9 Special Indicator
- 10 Color Select Designation
- 11 Dimming