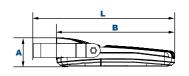
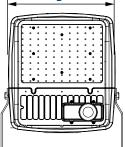




EasyLED Small Bentley Kitty Hawk Area, Wall, and Flood Light







Dimensions

Width (D)

13%" (340mm)

Length (B)

15" (381mm)

35/8" (92mm) Height (A)

Length with Mount (L)

Kitty Hawk Arm (KA): 19¼" (491mm) **Slipfitter (SF):** 18¾" (476mm)

Mounting Arm Adaptor (MA): 191/8" (486mm) Yoke (Y): 18" (457mm) Bracket (BR): 1834" (476mm)

Easy-Hang Wall Bracket (EH): 16" (406mm)

ColorLED Technology

The LEPG KH25Q ColorLED static color cut-off area, wall mounted or flood light luminaire is available with a wide choice of mounting configurations and IES Type III or V distributions or a 30° narrow beam designed to provide accent colored light using Blue, Green, Red or Amber LED arrays. Typical lighting applications include retail centers, industrial parks, schools and universities, public transit and airports, office buildings and medical facilities. Mounting can be accomplished using ground attachment accessories and to heights of 14 to 25 feet based on light level and uniformity requirements.

Specifications and Features:

Housing:

Die Cast Aluminum Housing and Front Frame, Integral Heat Sinking and Driver Compartment. Photocell Adaptable. Nickel-Plated Stainless Steel Hardware.

Listing & Ratings:

CSA: Listed for Wet Locations, ANSI/UL 1598, 8750; IP66 Sealed LED Compartment.

Finish:

Textured Architectural Bronze Powdercoat Finish Over a Chromate Conversion Coating. Custom Colors Available Upon Request.

Lens:

Tempered Clear Flat Glass Lens

Mounting Options:

Mounts with Kitty Hawk Arm, Adjustable Slipfitter, 2%" Diameter Mounting Arm Adapter, Yoke, Two-Piece Bracket or Easy Hang Wall Bracket (Factory Installed).

ColorLED LED:

Aluminum Boards

Wattage:

81w: Array: 81w, System: 81.5w; (150-250w HID Equivalent.) 87w: Array: 87w, System: 98w; (150-250w HID Equivalent.)

Electronic Driver, 120-277V, 50/60Hz or 347-480V, 50/60Hz; Less Than 20% THD and PF>0.90. Standard Internal Surge Protection 6kV. 0-10V Dimming Standard for a Dimming Range of 100% to 10%: Dimming Source Current is 150 Microamps.

Controls:

Fixtures Ordered with Factory-Installed Photocell or Motion Sensor Controls are Internally Wired for Switching and/or 1-10V Dimming Within the Housing. Remote Direct Wired Interface of 1-10V Dimming is Not Implied and May Not Be Available, Please Consult Factory. Fixtures are Tested with LEPG Controls and May Not Function Properly With Controls Supplied By Others. Fixtures are NOT Designed for Use with Line Voltage Dimmers.

Warranty:

5-Year Warranty for -40°C to +50°C Environment.

Order Information Example: KH25QF1X87UBLCZSFSP KH250 C Beam Lens Color Model **Driver** CCT Wattage Mounting **Options** KH25Q=Small C=NFMA 7Hx7V+ **1X81**=81w² U=120-277\/ **BL**=Blue C=Clear Flat Z=Bronze KA=Kittv Hawk Arm SF=Single Fuse (120-277V Only) Bentley Kitty Hawk Area, Wall, and Flood Light F=NEMA 7Hx7V H=347-480V GR=Green C=Custom SF= Slipfitter DF=Double Fuse (120-277V Only) (Consult Factory) I=NEMA 4Hx4V♦ RD=Red MA= Mounting Arm Adapter SP=Surge Protection **1X87**=87w♦ AM=Amber Y=Yoke M1=Motion Sensor, IR for mounting heights ◆Blue, Green, & Red Only. +All Colors Special Order, 6 Weeks Lead Time. **BR**=Two-Piece Swivel Bracket EH=Easy-Hang Wall Bracket M2=Motion Sensor, IR for mounting heights of 18ft or less *Amber Only In Stock, NM=No Mount Others Special Order, 6 Week Lead Time. R3=3-Pin Twist Lock Photocell Receptacle R5=5-Pin Twist Lock Photocell Receptacle R7=7-Pin ANSI C136.41—2013 Twist Lock ◆Blue, Green, Red In Stock. Amber Special Order, 6 Week Lead Time. Photocell Receptacle \$23=Internal Microwave Sensor with dimming for mounting heights of 25' or less. (120-277V

Project Information:	
Project Name:	Fixture Type:
Complete Catalog #:	Date:
Comments:	

Certification & Listings:





Specifications subject to change without notice.

Rev. 042619

Phone: 888-454-4480 info@warehouse-lighting.com

EasyLED Small Bentley Kitty Hawk Area, Wall, and Flood Light

Mounting Options:

WWW.WARELIGHT.COM



KH25Q with Kitty Hawk Arm (KA)

Kitty Hawk Die-Cast Mounting Arm, Bronze Powdercoat Finish, Includes Hardware. Mounts Directly to Square Poles.



KH25Q with "SF" External Mount Slipfitter (SF)

External Mount Die-Cast Adjustable Slipfitter for 2%" Tenons, Bronze Powdercoat Finish, Includes Hardware.



KH25Q with Pole Mounting Arm Adaptor (MA)

Die-Cast Adaptor for 23/6" Horizontal Mounting Arms, Bronze Powdercoat Finish, Includes Hardware.



KH25Q with Two-Piece Swivel Bracket (BR)

Two-Piece Stamped Steel Adjustable Bracket, Bronze Powdercoat Finish, Includes Hardware.

Shown with Small Kitty Hawk Arm mounting.

KH25Q with Yoke (Y)

Stamped Heavy-Duty Steel Yoke, Bronze Powdercoat Finish, Includes Hardware.



KH25Q with Easy-Hang Bracket (EH)

Die-Cast Easy-Hang Wall Bracket, Bronze Powdercoat Finish, Includes

EPA (Effective Projected Area)

Configuration	EPA (Sq. Ft.)	Weight (Lbs.)
• -	0.60	15 Lbs

Configuration	EPA (Sq. Ft.)	Weight (Lbs.)
2@180° Mount	1.20	30 Lbs
2@90° Mount	0.82	30 Lbs

Configuration	EPA (Sq. Ft.)	Weight (Lbs.)
1	1.32	45 Lbs
3@120° Mount	1.20	45 Lbs

Configuration	EPA (Sq. Ft.)	Weight (Lbs.)
4@90° Mount	1.32	60 Lbs

Accessories & Replacement Parts:























PTSB3120SZ*



KH25GSZ



KH25WG



Mounting Accessories (Order Separately, Field Installed)

KH20RPZ

PTSB490SZ*

	with Kitty Hawk Mounting Arm only.
KH20WMZ	Die-Cast Wall Mount Adaptor, Bronze Powdercoat Finish. Use with KH25A Kitty Hawk Mounting Arm only.
PTSB1SZ	Single Pole Tenon Spoke Bracket, 2%" Horizontal Mounting Arm, Bronze Powdercoat Finish, Includes Hardware.
PTSB290SZ	Twin Pole Tenon Spoke Bracket, 2%" Horizontal 90° Mounting Arms, Bronze Powdercoat Finish, Includes Hardware.
PTSB2180SZ	Twin Pole Tenon Spoke Bracket, 2%" Horizontal 180° Mounting Arms, Bronze Powdercoat Finish, Includes Hardware.
PTSB390SZ*	Triple Pole Tenon Spoke Bracket, 2%" Horizontal 90° Mounting Arms, Bronze Powdercoat Finish, Includes Hardware

Die-Cast Adaptor for 3" to 4" Round

Poles, Bronze Powdercoat Finish. Use

*Non-stock	140000	Camaculá	factors	-	lood	4:
MOII-SLUCK	iteiii.	Consuit	IACTOLY	101	leau	ume.

Triple Pole Tenon Spoke Bracket, 23/8" Horizontal 120° Mounting Arms, Bronze Powdercoat Finish, Includes Hardware,

Quad Pole Tenon Spoke Bracket, 23/8"

Horizontal 90° Mounting Arms, Bronze Powdercoat Finish, Includes Hardware.

Accessories (Order Separately, Field Installed

ı	(Order 3e	paratery, Field Histalied)	(Orde
	P18131 Twist Lock Non-Shorting (Open) Cap Disconnects Service to Fixture for		KH25GL
		Disconnects Service to Fixture for Temporary or Permanent Disabling (Fixture Always Off). IP65, 480V Maximum.	KH25AZ
	P18132	Twist Lock Shorting Cap Provides Fixed	ALMAA
		Service to Fixture (Fixture Always on). IP65, Rated Load 7200w Tungsten.	
	P18140	110-120VAC Instant Twist Lock Photocell	KH25YZ
	P18150	120VAC Time Delay Twist Lock Photocell	TG 12512
	P18152	277VAC Time Delay Twist Lock Photocell	FL73SF
	P18156	120-277VAC Universal Twist Lock Photocell	FL73BR
	P18157	480VAC Time Delay Twist Lock Photocell. For 480V use only.	
	ACCHSG1Z	Die Cast Accessory Housing for Installing Sensors or Other Lighting Controls, Bronze Powdercoat Finish	KHEHZ
	KH25GSZ	Aluminum House Side Shield, Bronze Powdercoat Finish, Includes Hardware.	P17117

KH25WG Wire Guard, Stainless Steel Construction

ACCHSG3 Bronze Polycarbonate Housing for Installing Sensors, Includes Sensor Bracket and Gasket.

Replacement Parts (Order Separately, Field Installed)

	<u>'</u>
KH25AZ	Kitty Hawk Die-Cast Mounting Arm, Bronze Powdercoat Finish, Includes Hardware. Mounts Directly to Square Poles.
ALMAAZ	Die-Cast Adaptor for 23/6" Horizontal

Mounting Arms, Bronze Powdercoat Finish, Includes Hardware Stamped Heavy-Duty Steel Yoke

Tempered Clear Flat Glass Lens.

_	Bronze Powdercoat Finish, Includes Hardware.	
XZ	External Mount Die-Cast Adjustable	

	Slipfitter for 23/6" Tenons, Bronze Powdercoat Finish, Includes Hardware
FL73BRZ	Two-Piece Stamped Steel Adjustable

	Bracket, Bronze Powdercoat Finish, Includes Hardware.
VUEU7	Die Cast Easy Hang Wall Bracket

Hardware.	i, irioiddoo
Bronze Powdercoat Finish	Includes


P1/11/	internal Microwave Sensor with
	Dimming, 120-277VAC, 50/60Hz. See
	P17117 Specification Page for Details.

Specifications subject to change without notice.

Rev. 090619

Phone: 888-454-4480 info@warehouse-lighting.com





F Optic, 110°H x 110°V, NEMA 7Hx7V



I Optic, 30°H x 30°V, NEMA 4Hx4V

Shown on 48' tall building.

Distributions

LED Board Watts	Input Watts		Beam
	82	С	120°H x 70°V, NEMA 7Hx7V
AmberLED 81w		F	120°H x 120°V, NEMA 7Hx7V
		1	30°H x 30°V, NEMA 4Hx4V
	99	С	120°H x 70°V, NEMA 7Hx7V
ColorLED 87w Blue, Green, Red		F	110°H x 110°V, NEMA 7Hx7V
		Ī	30°H x 30°V, NEMA 4Hx4V