CRLC SERIES COMMERCIAL INDOOR LIGHTING



CRLC4-20W-MCTP-S-D CRLC4-20W-MCTP-S-D-WH

4" LED COMMERCIAL SQUARE & OPEN RECESSED LIGHT

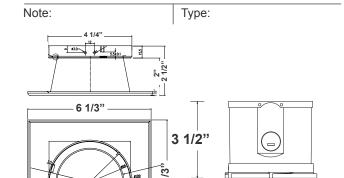




Ideal for hotel, offices, retail outlets, restaurant, parking garages, conference room, education facilities and more.

Customer Name:

Project Name:



4"(H) X 6 1/3" (W)

4 1/7"

Features

- 4" Haze & White Finish TRIM
- MCTP: Multi Color Temperature & Multi Power/Wattage (Selectable)
- Mounting Options: Recessed

- 5-Year Warranty
- Lifespan: 50,000 hrs.

Technical Specifications

Electrical:

Voltage: 120-277VAC 50/60Hz
 Wattage: 10W/15W/20W
 Power Factor: >0.90

Efficacy: 86 LPW

Mechanical:

- 4" Haze & White Finish TRIM
- · Mounting Options: Recessed
- Temperature Rating: Designed to Operate In Temperatures 113°F
- No IC-Rated
- Housing Not Required. Two Spring Clips To Hold The Fixture In Place
- Suitable for Damp Locations
- 5-Year Warranty

Lighting:

- MCTP: Multi Color Temperature & Multi Power/Wattage (Selectable)
- Dimming: 0~10V Dimmable
 Total Lumens: 1720LM
- Color Temperature: 3000K/4000K/5000K
- Color Rendering index: >80
- Lifespan: 50,000 hrs.

Applications:

 Ideal for hotel, offices, retail outlets, restaurant, parking garages, conference room, education facilities and more.

Other Models:

- 20W | 1720LM | CRLC4-20W-MCTP-S-D
- 20W | 1720LM | CRLC4-20W-MCTP-S-D-WH



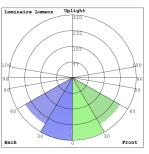


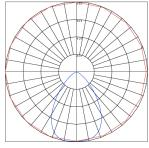






Photometrics: CRLC4-20W-MCTP-S-D





20 15 10 5 2fc 1fc 0.5fc 0.1fc o 5 10 25

BUG Rating: B1-U1-G0

20W 5000K, Area 25" x 25' Mounting Height: 9'

Other Views:











CRLC-TRM-4S

CRLC4-20W-MCTP-S-D

White











CRLC4-20W-MCTP-S-D-WH

Performance Table: CRLC4-20W-MCTP-S-D

MODEL NO.	Wattage	Voltage	Lumens	Color Temp.	BUG Rating	LPW
CRLC4-20W-MCTP-S-D	10W 15W 20W	120-277V	860LM	3000K	B1-U1-G0	86
CRLC4-20W-MCTP-S-D-WH			1290LM 1720LM	4000K 5000K		

Sample Ordering

Watt **Shape Dimming Housing** Model CRLC4 - 20W - MCTP -Blank Accessory: WH = WHITE

Blank = No Option For Accessories SSL4-RI = 4" SQUARE ROUGH-IN PLATE, 26" LONG

Factory-Installed Option:

Blank = No Option For Accessories

OPT-EM-HB1EXT = EXTERNAL EMERGENCY BACK UP BATTERY

Accessory:



26"

SSL4-RI

26"(W) x 6 1/5"(H)



Factory-Installed Option:

BACK UP BATTERY

Example:

1. CRLC4-20W-MCTP-S-D

(FOR 20W CRLC4 MCTP 120-277V)

1. CRLC4-20W-MCTP-S-D OPT-EM-HB1EXT

(FOR 20W CRLC4 MCTP 120-277V) (EXTERNAL EMERGENCY BACK UP BATTERY)





