CRLC SERIES COMMERCIAL INDOOR LIGHTING



CRLC4-15W-MCT-D CRLC4-15W-MCT-D-WH

4" LED COMMERCIAL RECESSED LIGHT



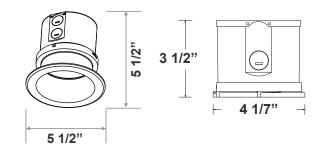
Ideal for hotel, offices, retail outlets, restaurant, parking garages, conference room, education facilities and more.

Customer Name:

Project Name:

Note:

Type:



7"(L) X 5 1/2" (D)

Features

- 4" Haze & White Finish TRIM
- MCT: The Switch Is On The Light Engine
- · Mounting Options: Recessed

- 5-Year Warranty
- Lifespan: 50,000 hrs.

Technical Specifications

Electrical:

Voltage: 120-277VAC 50/60Hz

Wattage: 15WPower Factor: >0.90Efficacy: 85 LPW

Mechanical:

- 4" Haze & White Finish TRIM
- Mounting Options: Recessed
- Temperature Rating: Designed To Operate In Temperatures 113°F
- Housing Not Required. Two Spring Clips To Hold The Fixture In Place
- No IC-Rated
- Suitable for Damp Locations
- 5-Year Warranty

Lighting:

Selection:

- MCT: The Switch Is On The Light Engine
- Dimming: 0~10V Dimmable
- Total Lumens: 1275LM
- Color Temperature: 3000K/4000K/5000K
- Color Rendering index: >80
- Lifespan: 50,000 hrs.

Applications:

 Ideal for hotel, offices, retail outlets, restaurant, parking garages, conference room, education facilities and more.

Other Models:

- 20W | 1720LM | CRLC4-20W-MCT-D
- 20W | 1720LM | CRLC4-20W-MCT-D-WH



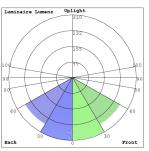


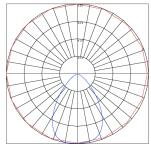


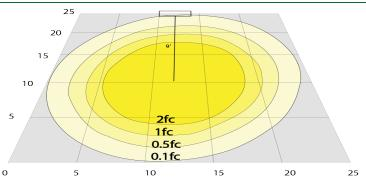




Photometrics: CRLC4-15W-MCT-D







BUG Rating: B1-U1-G0

15W 5000K, Area 25" x 25' Mounting Height: 9'

Other Views:









CRLC-TRM-4

=



CRLC4-15W-MCT-D

White







CRLC-TRM-4-WH

=



CRLC4-15W-MCT-D-WH

Performance Table: CRLC4-15W-MCT-D

MODEL NO.	Wattage	Voltage	Lumens	Color Temp.	BUG Rating	LPW
CRLC4-15W-MCT-D	15W	120-277V	1275LM	3000K 4000K 5000K	B1-U1-G0	85
CRLC4-15W-MCT-D-WH						

Sample Ordering

Model	Watt	Dimming Housing
CRLC4	– 15W –	MCT - D -
		Blank

Accessory:

Blank = No Option For Accessories
RSL4-RI = 4" ROUND ROUGH-IN PLATE, 26" LONG
RSL4-RI-13 = 4" ROUND ROUGH-IN PLATE, 13" LONG

Factory-Installed Option:

Blank = No Option For Accessories
OPT-EM-HB1EXT = EXTERNAL EMERGENCY BACK UP BATTERY

Example:

1. CRLC4-15W-MCT-D

(FOR 15W CRLC4 MCT 120-277V)

WH = WHITE

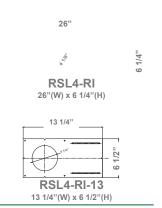
1. CRLC4-15W-MCT-D (FOR 15W CRLC4 MCT 120-277V)
OPT-EM-HB1EXT (EXTERNAL EMERGENCY BACK UP BATTERY)

Accessory:





RSL4-RI-13 4" ROUND ROUGH-IN PLATE, 13" LONG



Factory-Installed Option:



OPT-EM-HB1EXT EXTERNAL EMERGENCY BACK UP BATTERY

