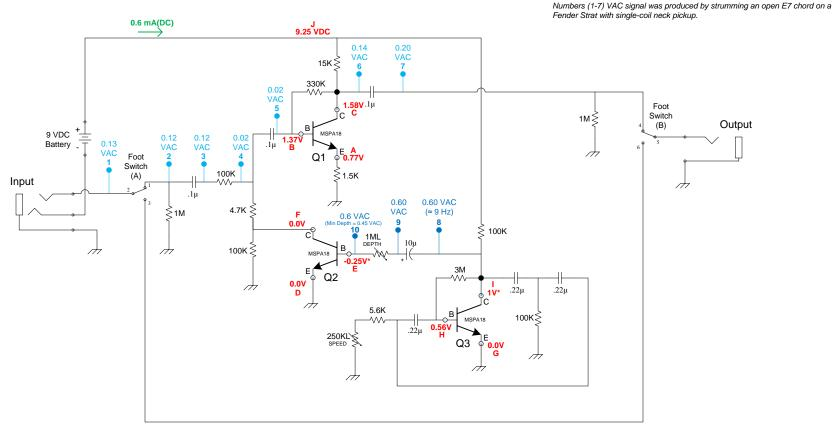
All measurements taken with both speed and depth at their maximum settings

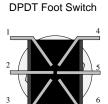
Letters (A - J) = DC Voltage measurements

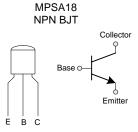
Numbers (1 - 7) = AC Voltage measurements in the signal path

Numbers (8 - 10) = AC Voltage measurements from the oscillator



*Oscillation causes the voltage measurement to be unstable, but average the listed voltage with "speed" and "depth" controls at their max (full clock-wise) settings.







"The Trill" (K-960) Schematic