ECL400® Magnetic

The CAVILOCK®
CL400 Magnetic is
a range of modern
architectural hardware
for sliding doors. The
range covers Passage,
Privacy, Bi-Parting
and Key Locking
configurations.

This high quality, wrap around handle is easy to fit, requiring no complicated mortise cutout.

Available in a range of finishes, the CL400 Magnetic is suitable for both residential and light commercial use.



Watch the CL400 Magnetic video on YouTube



CL400 Magnetic Privacy, Satin Nickel



CL400 Magnetic Key Locking, Oil Rubbed Bronze

CL400® Magnetic



Passage Latching / Non-latching

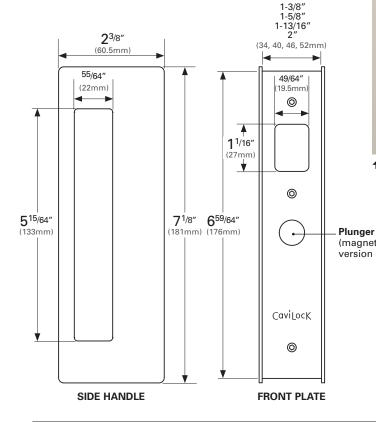


The CL400 is a stylish architectural option for passage handles. Designed to complement the privacy and locking range, this handle features a positive hold close action to ensure the door doesn't bounce off the closing jamb.

Design Features & Options

- Passage hardware matches Privacy and Key Locking hardware.
- Magnetic latch ensures door doesn't roll away from the closing jamb.
- Door slides flush back into the pocket.
- Available in a range of finishes.
- Suits doors from 1-3/8" to 2-1/4" thick.
- Non-magnetic version also available.

Technical Detail





CL400 Passage (latching).

Oil Rubbed Bronze finish.



Selection Procedure To order, ensure you have the following information ready:

Function		Door thickness			Finish		
	Passage (Non Latching)		34 - 40 mm (1-3/8" to 1-9/16")		Satin Chrome		
	Passage (Mag Latching)		40 - 46 mm (1-5/8" to 1-3/4")		Bright Chrome		
	-		46 - 52 mm (1-13/16" to 2")		Satin Nickel		
			52 - 58 mm (2-1/16" to 2-1/4")		Oil Rubbed Bronze		
			•		Special Order		

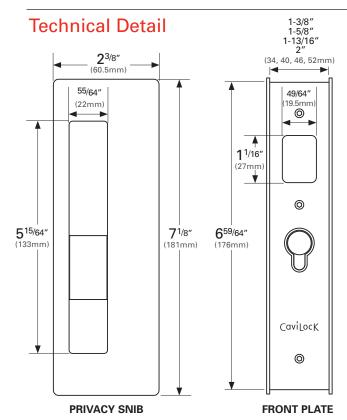


The CL400 Privacy option matches the other configurations in the range. The magnetic latching feature ensures the door doesn't roll open - even if the snib is not engaged.

Design Features & Options

- Options include: Snib Both Sides, Snib One Side, or Snib/Emergency.
- Privacy hardware matches Passage and Key Locking hardware.
- Door slides flush back into the pocket.
- Magnetic latch ensures door doesn't roll away from the closing jamb.
- Moving parts sit flush until the door closes to minimize wear.
- Available in a range of finishes.
- Suits doors from 1-3/8" to 2-1/4" thick.





Selection Procedure To order, ensure you have the following information ready:

Function (see handing)		Door thickness		Finish		Handing Configuration				
Snib/Snib		1-3/8" to 1-9/16"		Satin Chrome	Handing is determined at time of manufacture and cannot be altered on site. Careful selection of handing options is required at time of order. See diagram for determining handing of functions.					
Snib/Emerg.		1-5/8" to 1-3/4"		Bright Chrome						
Snib One Sid	e	1-13/16" to 2"		Satin Nickel	LH		RH		Stand looking into the pocket as shown	
		2-1/16" to 2-1/4"		Oil Rubbed Bronze		Snib		Snib	RH	
				Special Order		Blank		Blank	Door H	
						Emerg.		Emerg.		

Key Locking

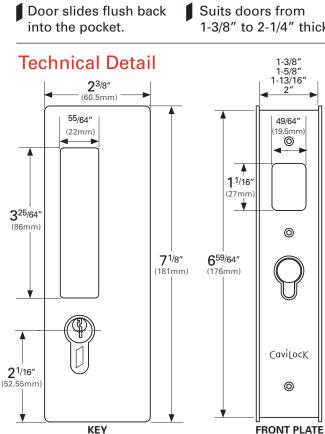


The CL400 Key Locking option is suitable for residential or light commercial use in internal situations where medium security is required.

It incorporates a single or double Euro Profile cylinder with Schlage C Keyway. All Key Locking handles come with a raised shroud as standard for increased security.*

Design Features & Options

- Options include: Key/Snib, Key/Key or Key one side.
- Raised shroud included as standard for increased security.
- Key Locking hardware matches Passage and Privacy hardware.
- Magnetic latch ensures door doesn't roll away from the closing jamb.
- Moving parts sit flush until the door closes to minimize wear.
- Available in a range of finishes.
- 1-3/8" to 2-1/4" thick.







Selection Procedure To order, ensure you have the following information ready:

Function (see handing)	Door thickness	Finish	Handing Configuration			
Key/Snib Key/Key	1-3/8" to 1-9/16" 1-5/8" to 1-3/4"	Satin Chrome Bright Chrome	Handing is determined at time of manufacture and cannot be altered on site. Careful selection of handing options is required at time of order. See diagram for determining handing of functions.			
Key One Side	1-13/16" to 2" 2-1/16" to 2-1/4"	Satin Nickel Oil Rubbed Bronze Special Order	LH RH Key Key Snib Snib Blank Blank	Stand looking into the pocket as shown RH Door LH		

CL400 Key/Snib option. Oil Rubbed Bronze finish.

Bi-Parting (Double Door) Set

CL400® Magnetic

The CL400 Bi-Parting set is suitable for use where two doors meet in the middle. Passage, Privacy and Key Locking configurations are available.

The positive hold close action brings the doors together smoothly and holds them together until ready to open.

Note: Privacy and Key Locking configurations are not suitable as a high security option when used in a Bi-Parting door setup.

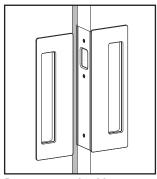
Design Features & Options

- Options include Passage, Privacy and Key Locking.
- Bi-Parting hardware matches other hardware in the range.
- Moving parts sit flush until the door closes to minimize wear.
- Doors slide flush back into the pocket.
- Available in a range of finishes.
- Suits doors from 1-3/8" to 2-1/4" thick.

CL400 Bi-Parting Privacy Emergency/Snib option. Satin Nickel finish.



Configurations

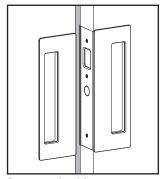




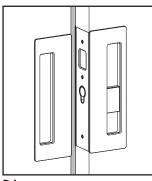
Selection Procedure

supplied to suit your selection.

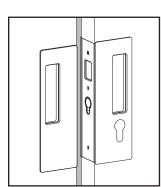
Select the functionality and finish required from the table below to choose your Bi-Parting Pack. A matching handle set will automatically be



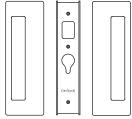
Passage - latching



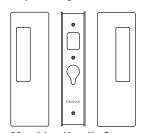
Privacy



Key Locking



Matching Handle Set - Passage / Privacy



Matching Handle Set
- Key Locking

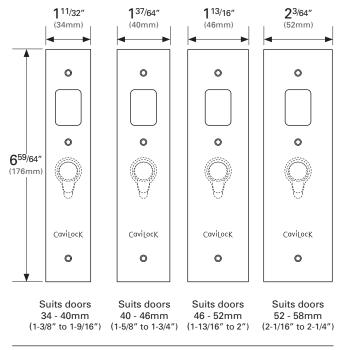
Function	Door thickness	Finish	Handing Configuration			
Bi-Parting Passage	1-3/8" to 1-9/16" 1-5/8" to 1-3/4"	Satin Chrome	Bi-Parting Privacy Snib One Side and Key One Side handles a supplied with the Snib or Key on the right hand side only.			
Bi-Parting Passage (Latching)	1-5/8 to 1-3/4 1-13/16" to 2"	Bright Chrome Satin Nickel	Snib both sides Stand looking into the pocket as shown			
Bi-Parting Privacy	2-1/16" to 2-1/4"		Snib one side Snib/Emergency			
Bi-Parting Key		Special Order	Key both sides Key one side			

Technical Detail



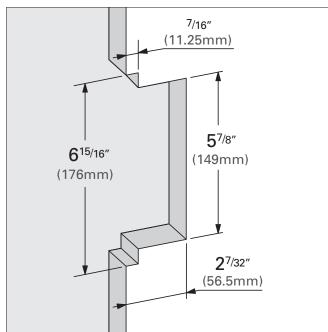
Face Plate

Four different face plate widths are available, to suit doors from 1-3/8" to 2-1/4" thick.



Door Cutout

The CL400 requires a simple door cut out. Complete instructions and templates are supplied with every handle.



Finish Options

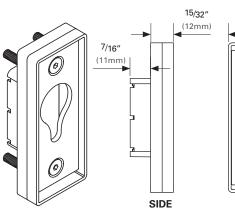
All CL400 configurations are available in a range of finishes. Custom finishes are available by special order.



Striker

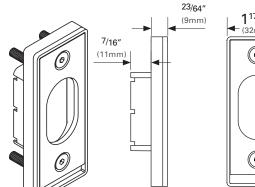
Depending on the configuration of the handle, the striker supplied is designed to either sit flush with the face of the closing jamb or recessed into the closing jamb. Striker cutout template and instructions are supplied with your handle and cover installation into a flush or recessed closing jamb.

Recessed striker - Key Locking handles



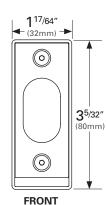
117/64"
(32mm)

35/32"
(80mm)



SIDE

Flush striker - Privacy & Passage handles



7

Dimensions shown in inches (and millimeters).

© All copyright and other property in this document is reserved by Cavity Sliders USA Inc. Details and specifications are subject to change without notice. Whilst all care is taken to ensure the accuracy of all information, no responsibility will be accepted for any errors or omissions. Drawings & pictures are not to scale. Dimensions shown in inches (and millimeters). Colors shown may not accurately represent product. Timber lock blocks shown do not depict actual doors.

® CAVILOCK is a Registered Trademark. CAVILOCK® CL400 MAGNETIC (O.D. 2013). Patent pending. 60867/US - 08.2017

www.cavitysliders.com

High quality products designed in New Zealand **T** (888) 466 0030 **F** (310) 769 5824

E info@cavitysliders.com

Cavity Sliders USA Inc.

548 Finney Ct Gardena CA 90248



Another quality product from:

