ONE PLACE TO ANOTHER

**We Thank You for your purchase, As a token of appreciation.**

**We would like to send you a free gift ***

***No conditions apply!**

**Scan me!!**

We are a young company and your feedback can help us go a long way

---

The product user manual includes the product functions, use-method and the operation procedure.Please read the user manual carefully to get the best experiences,prevent unnecessary damage. Please do not break down the accessories and disassemble the Smart bracelet, or we will not provide the free warranty. The gift box contains: 1 Smart bracelet；1 Watchband；1 Magnetic Charging USB cable；1 User manual.

## Smart Bracelet Introduction

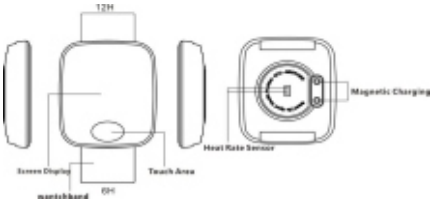
12H
Magnetic Charging
Heart Rate Sensor
Screen Display
Touch Area
watchband
6H

## Bracelet operation instructions

1．Bracelet each function page

1.1 time

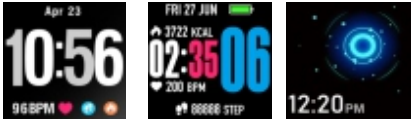
Apr 23
10:56
96BPM
FRI 27 JUN
3722 KCAL
02:35 06
200 BPM
88888 STEP
12:20 PM

1-1

## 1.2 Sport

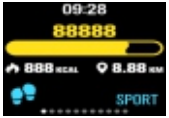
09:28
88888
888 KCAL
8.88 KM
SPORT

1-2

## 1.3 Sleep

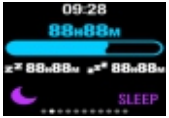
09:28
88H88M
88H88M
88H88M
SLEEP

1-3

## 1.4 Heart rate

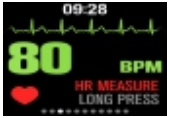
09:28
80
BPM
HR MEASURE
LONG PRESS

1-4

## 1.5 Training


09:28
88:88:88
888 KCAL
186 BPM
TRAINING
LONG PRESS


09:28
WALKING
09:28
RUNNING
09:28
FOOTBALL
09:28
BADMINTON
09:28
SKIPPING

1-5

## 1.6 Message


09:28
MESSAGES
LONG PRESS

1-6

## 1.7 Measure BP


09:28
MMHG
000/000
BP MEASURE
LONG PRESS

**1-7**

## 1.8 SPO2


09:28
98%
SPO2 MEASURE
LONG PRESS

1-8

09:28
BASKETBALL
09:28
CYCLING

1.9 Shutter

09:28
SHUTTER
LONG PRESS

1-9

**2.0 Player**

09:28
PLAYER
LONG PRESS

**2-0**

**2.1 Other**


09:28
OTHERS
LONG PRESS
09:28
BACK
09:28
POWER OFF
09:28
RESET
09:28
BRIGHTNESS
09:28
02:39.45
09:28
MUTE ON

**2-1**

**2,** Main function description

Heart Rate
Blood Pressure
Message push
Call reminder

chip: **NRF52832**

Screen size: 1.3 inches

Compatible system: above

Standby time: routine stand

3、Bracelet brief operation

4、**3.1** Touch function

Wake up screen at the icon

Breathing light is the function

Change the main menu

setting

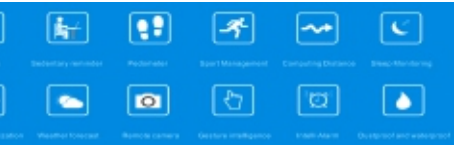
Sedentary reminder
Pedometer
Sport Management
Computing Distance
Sleep Monitoring
cation
Weather forecast
Remote camera
Gesture intelligence
Intelli Alarm
Dustproof and waterproof

Bluetooth: Bluetooth **4.0**

Screen pixels: 240*240

Android4.4, above iso9.0

by for 7 days, 3-5days in use

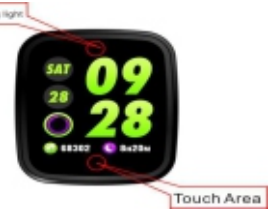
light
SAT
28
09
28
Touch Area

position, or press touch Area to wake up the screen .The of indicator.

in the Watch face from APP or the smart bracelet

Apr 23
10:56
96BPM
FRI 27 JUN
3722 KCAL
02:35
200 BPM
06
88888 STEP
12:20PM

### **3.2** Charge

☆ When you start charging ,please keep the charging pin point at the charging point of the Smart Bracelet

☆ When the Smart Bracelet is charging, the breathing lamp lights up. When the battery is full, the battery symbol on the screen is full.

on the screen is full when the battery is full。

### **3.3** Health data

Bracelet boot state pedometer and sleep is enabled by default; to exercise the interface by side key, enter the exercise mode, divided into walking, running, biking, hiking, swimming, football, basketball, badminton, press the touch Area to exit; health by side key into the interface, heart rate, blood pressure, blood oxygen model. The heart rate pattern, contact with the skin, the light flashes and open the bracelet heart rate detection, blood pressure pattern, ring light, blood tests, press the touch Area to exit; successfully connected with the APK Bluetooth hand ring end pedometer / sleep / heart rate data in real time automatically synchronized to the mobile phone side.

### **3.4** More

In the more interface by touch Area , enter the options (restore factory settings, shutdown, two-dimensional code, stopwatch, hand on screen, push message): restore factory settings interface, press the touch Area , can restore the factory settings; in the shutdown interface by side key, can be shutdown; in the stopwatch interface by side key, stopwatch mode, again by the touch Area , the stopwatch is running, press the touch Area to exit the stopwatch mode; the hand bright screen and message delivery interface by side select switch。

## 3.5 Bluetooth connectivity

### 3.5.1 Da Fit App

Download via app market:

Android System: application treasure, pea pods and other applications market search,
IOS system: App Store search, move to download

1、Through QR code scanning Download：

Android mobile APP Name: Da Fit Apple phone APP Name: Da Fit

### 3.4.2 Sign in

Turn on the following diagram:

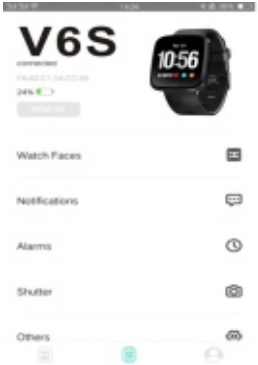
V6S
connected
24%
10:56
Watch Faces
Notifications
Alarms
Shutter
Others

### 3.4.3 Bluetooth connectivity

☆After the bracelet is switched on, Bluetooth has been in the search state, into the sub action page, click more options, click on the connection device, click search, choose to connect Bracelet device name, click on the connection to connect successfully.

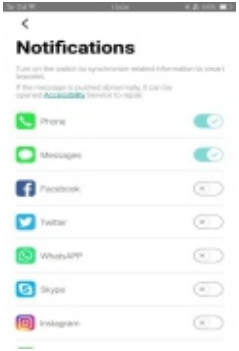
Notifications
Phone
Messages
Facebook
Twitter
WhatsAPP
Skype
Instagram

☆After successful Bluetooth connection, bracelet time and mobile terminal time synchronization, APK Click to find bracelet, bracelet bright screen vibration and display prompt icon.

☆ Bluetooth automatic reconnection:

1、Beyond the scope of the Bluetooth connection Bracelet without warning, when the bracelet to reach the Bluetooth connection range, open APK Bluetooth will automatically reconnect;

2、close the application background or restart the phone, or click on the phone comes with a key clean-up, once again into the sub move, Bluetooth connectivity within the valid range, Bluetooth will automatically re connect.。

# 4.Other functions

The following functions are successful in the login APK and connection can be achieved under the premise of success。

## 4.1notice

Call notification, SMS notification, message notifica (Example: set up the incoming call notification, when th terminal receives an incoming call, the bracelet side vibrati screen reminder, the interface will show the caller icon, click button to stop reminding.

## 4.2 Do Not Disturb

Open the disturbance mode, in addition to the alarm, settings to open the reminder, there will be no end ring autor screen vibrating alert。

## 4.3 Sedentary reminder

Set the start to the end of time and sedentary time i minutes) and threshold (step), click enter duplicate set selectio sedentary reminder date when sedentary time arrived bright s display Bracelet end vibration alert Icon。

## 4.4 Alarm clock

APK click on the alarm clock to remind the alarm clock

Bluetooth

tion, etc.
he mobile
ion bright
the touch

notify all
matic light

nterval (in
n (weeks),
creen and

to set the

time to add, when the alarm clock time to reach the end of the bracelet vibration bright screen to remind and display alarm clock icon.

### 4.5 Reminder mode

☆Bright screen: when the mobile phone APK terminal to set the alarm clock time to reach or receive a push message, the bracelet side only shows a bright screen reminder;

☆Vibration: when the mobile phone APK terminal to set the alarm clock time to reach or receive a push message, the bracelet side only vibration reminder;

☆Bright screen + vibration: when the mobile phone APK terminal to set the alarm clock time to reach or receive a push message, the bracelet side shows a bright screen + vibration reminder;

☆Breathing lamp: When the APK terminal of theSmartphone sets the alarm time to arrive or receive the push messages, the breathing lamp will flash.

### 4.6 Gesture intelligent control

Choose the way to wear (left / right), the bracelet will be worn on the players (left / right);

☆The hand light screens: the open hand bright screen, hand to face in front of their inward tilt bracelet, bracelet end display bright screen;

☆ Fanwan light screens: open fanwan brigh
the bracelet tilt inward facing the front of their o
terminal Bracelet。

### 4.7 Equipment binding

Open the Da Fit, in the "REMORE" in
equipment" will pop up "the equipment" a
disconnect, click, will be whether to disconnect t
to unlashing (Bluetooth connection under the
Sync to system settings and disconnect from Bl

## Matters needing attention：

1、Support Bluetooth 4 Android4.4 or iOS 9 an
device;

2、For the first time, please connect the charger

3、Account login failed, please try to switch
WhatsApp, log in, and at the same time to
network is abnormal;

4、Bluetooth connectivity:

A.Make sure the Bluetooth is turned on and t

B.When searching for Bluetooth, make sure nt screen, 90 degree flip

wn, bright screen display

terface, click "connect

nd the current device

he Bluetooth, choose OK

premise of success in).

etooth device.

d above versions of the

to activate the bracelet;

account or Facebook/

determine whether the

he bracelet is turned on；

that the bracelet is not

bound by other accounts；

C.Search Bluetooth, bracelet and mobile phone as far as possible in the distance。

5、If you do not receive the push button to push the message, please confirm the operation of the mobile phone in the background, and the message notification is open (auxiliary function also need to open)；

6、If the movement, sleep, and heart rate data are not synchronized to APK, try disconnecting the Bluetooth connection。

7、Bracelet binding another account need to be tied with the current account；

8、If the bracelet can not be bright screen, please connect the bracelet charger。

9、In the Settings menu, you can change 3 Watch Faces at will.

10、From the APK of the Smartphone, you can also change 3 Watch faces at will, while the first Watch Face can manually change the user's customized picture or photos.

## Loved us?

Please leave a product review or seller feedback
and share your experience with us and other customers!

## Need assistance?

Please read the user manual or contact us!

## Issues with your purchase?

Please drop a mail at optamantara@gmail.com
or contact us our seller partner MANTARA at +917892158177