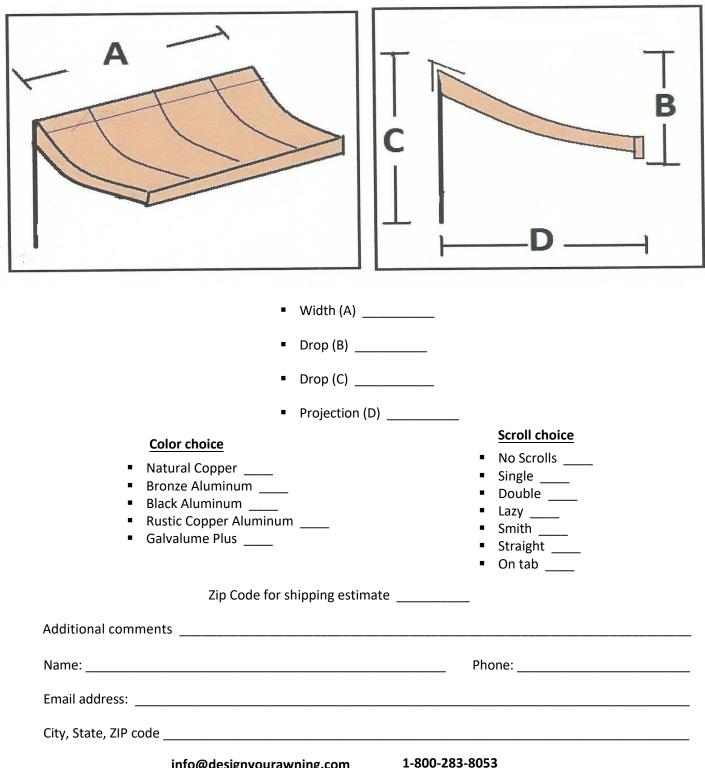
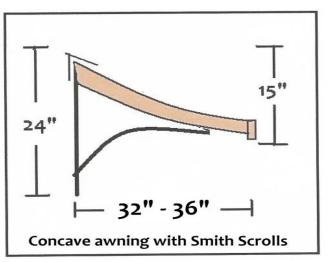


## Concave Style Awning

Thank you for choosing Design Your Awning! Let's get your project started. Simply provide us with a few easy measurements, select your color and scroll choices and we will give you an estimate. If possible, please send us a picture of the area where your awning will go. This will help us design the perfect awning for your needs. If you are not sure of measurements, no problem. Just fill in what you can and our experts will help you with the rest!



## Helpful tip: These are popular measurements for doors and windows:



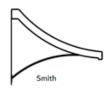


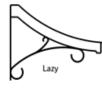
We also offer a standard size that will fit most doors and windows. The awning measurements are 52" wide x 36" projection with a 15" drop. If this size works for you, it can be ordered directly from our site under *standard sizes*.



\*Colors may vary from actual material\*

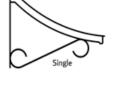
## **Scroll Designs**





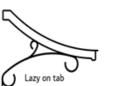


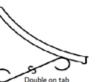


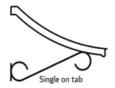















Straight Bar on tab

## **Color Choices**