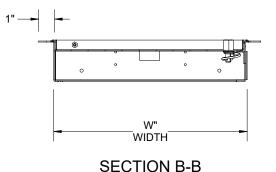


2 1



SECTION A-A

DETAIL D
DRYWALL BEAD DETAIL
SCALE 1:4

ROUGH OPENING: W + 0.25" x H + 0.25" CLEAR OPENING: W - 2.25" x H - 1.125"

DEGREE OF OPENING: 100°
CAM QTY: NA Latch Side
NA Top/Bottom Side

NOTES:

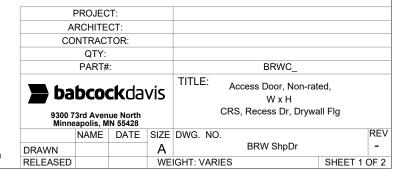
1 FRAME: Cold Rolled Steel 16 ga, Drywall Bead

 $\langle 2 \rangle$ **DOOR:** Cold Rolled Steel, 16 ga

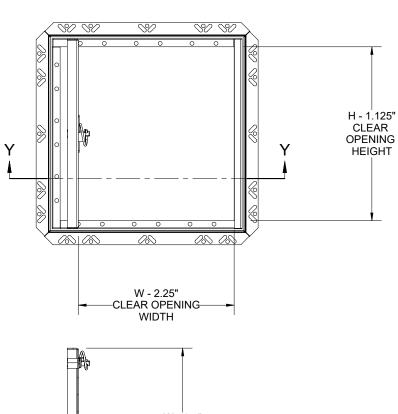
(3) **FINISH:** White Powder Coat

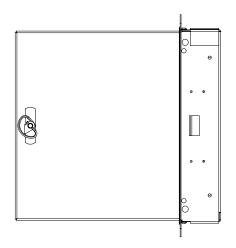
4 HINGE: Concealed Pin Hinge

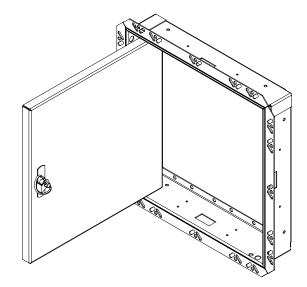
5 **LATCH:** Screwdriver Cam



PROPRIETARY AND CONFIDENTIAL: THE INFORMATION CONTAINED IN THIS DRAWING IS THE SOLE PROPERTY OF NYSTROM. ANY REPRODUCTION IN PART OR AS A WHOLE WITHOUT THE WRITTEN PERMISSION OF NYSTROM IS PROHIBITED. @2020 NYSTROM, INC.







W - 1.7"
DOOR
CLEARANCE

В

babcockdavis

9300 73rd Avenue North
Minneapolis, MN 55428

TITLE: Access Door, Non-rated,
W x H
CRS, Recess Dr, Drywall Flg

 NAME
 DATE
 SIZE A
 DWG. NO. BRW ShpDr
 REV - PWG. PWG. NO. BRW ShpDr

 RELEASED
 WEIGHT: Varies
 SHEET 2 OF 2

PROPRIETARY AND CONFIDENTIAL: THE INFORMATION CONTAINED IN THIS DRAWING IS THE SOLE PROPERTY OF NYSTROM. ANY REPRODUCTION IN PART OR AS A WHOLE WITHOUT THE WRITTEN PERMISSION OF NYSTROM IS PROHIBITED. ©2020 NYSTROM, INC.

2

1