


Job Name/Title:_____Catalog Number_____

Contractor: Notes:

LED Recessed Downlights PERFORMANCE CCT SELECTABLE - BAFFLE TRIM





Topaz's Performance Recessed Downlighting offers a remarkable five option color correlated temperature selectable switch. This versatile luminaire is an easily adaptable choice for retrofit and new construction applications, in commercial, residential and multi-family settings. Rated for use in insulated and non-insulated ceilings, it is easily installed with friction (4" model) or V-spring (5/6" model) clips and comes equipped with quick-connectors and E26 adapter.



FEATURES

- 5 position CCT Selectable switch: 2700K, 3000K, 3500K, 4000K, and 5000K
- T20 and T24 JA8: can be used to comply with Lighting Appliance Efficiency Regulations and High Efficacy LED Light Source Requirements
- IC Rated, approved for use in insulated ceiling and non-insulated ceiling
- Airtight certified per ASTM-E283
- White housing with polycarbonate lens
- E26 quick-connect adapter included
- Optional color trims available in black, brushed nickel and bronze.

SUGGESTED APPLICATIONS

- Retrofit and new construction
- Commercial, residential and multi-family buildings
- Stairwells, soffits, bathroom, and living areas
- Suitable for use in closets when installed in accordance with NEC Requirements NEC 410.16 (C)(3)





Contractor:_____

Notes:____

LED Recessed Downlights

PERFORMANCE CCT SELECTABLE - BAFFLE TRIM

GENERAL SPECIFICATIONS

Input Voltage, Frequency Hz: 120V, 60Hz **Power Factor / THD %: >**0.9, 25% Lumens Per Watt: Up to 91 **Dimmable:** to 5% on select dimmers¹ **CRI:** 90

Functional Life (L70): 50,000 hours Location Rating: Wet Ambient Operating Temperature: -4°F to 113°F IC Rated: Yes AT Rated: Yes

ITEM SPECIFICATIONS / ORDER INFO

Catalog Number	Order Code	UPC	Lumens	Watts	ССТ	Beam Angle	Input Amps	ENERGY STAR
RTL/403WH/7W/CTS-46	71131	751338035010	550	6.5W	2700K 3000K 3500K 4000K 5000K	95°	0.085A	Y
RTL/603WH/9W/CTS-46	71132	751338035027	770	9W	2700K 3000K 3500K 4000K 5000K	100°	0.11A	Y
RTL/603WH/11W/CTS-46	71133	751338035034	1,000	11W	2700K 3000K 3500K 4000K 5000K	100°	0.14A	Y

NOMENCLATURE

Example: RTL/403WH/7W/CTS RTL = Recessed Trim LED / 403WH = 4" Baffle, White Trim / 7W = 6.5 Watts / CTS = Color Temperature Selectable 603WH = 6" Baffle, White Trim / 9W = 9 Watts

11W = 11 Watts

ACCESSORIES (SOLD SEPARATELY)

Catalog Number	Order Code	Description	Compatible Downlight
RTL4-TRIM-BL-B	73681	4" Black Baffle	RTL/403WH/7W/CTS-46
RTL4-TRIM-BN-B	73685	4" Brushed Nickel Baffle	RTL/403WH/7W/CTS-46
RTL4-TRIM-BZ-B	73683	4" Bronze Baffle	RTL/403WH/7W/CTS-46
RTL6-TRIM-BL-B	73687	6" Black Baffle	RTL/603WH/9W/CTS-46, RTL/603WH/11W/CTS-46
RTL6-TRIM-BN-B	73692	6" Brushed Nickel Baffle	RTL/603WH/9W/CTS-46, RTL/603WH/11W/CTS-46
RTL6-TRIM-BZ-B	73689	6" Bronze Baffle	RTL/603WH/9W/CTS-46, RTL/603WH/11W/CTS-46

Black Baffle Trim



Brushed Nickel Baffle Trim





NOTES:

¹Dimming- This unit is designed to be compatible with most leading-edge type incandescent or LED style dimmers. (Dimming range 100% - 5%). Fixture performance may vary depending on dimmer manufacturer and circuit loading. For an up to date dimmer list visit www.topaz-usa.com.

Specifications subject to change without prior notice. Replacement wattage shown depends on application and fixture.

This device complies with Part 15 of the FCC Rules. Operation is subject to the following two conditions: (1) this device may not cause harmful interference, and (2) this device must accept any interference received, including interference that may cause undesired operation.



LED Recessed Downlights PERFORMANCE CCT SELECTABLE - BAFFLE TRIM

ENERGY SAVINGS

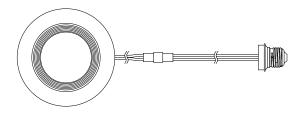
Catalog Number	In LED Watts	candecent Replacement Watts	Watts Saved	Yearly Savings	5 Year Savings
Based on 12 hours/day and .11¢/kwh					
RTL/403WH/7W/CTS-46	6.5W	50W	43.5W	\$20.96	\$104.79
RTL/603WH/9W/CTS-46	9W	65W	56W	\$26.98	\$134.90
RTL/603WH/11W/CTS-46	11W	75W	64W	\$30.84	\$154.18

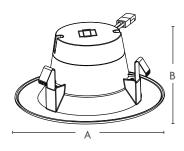
Contractor:_____

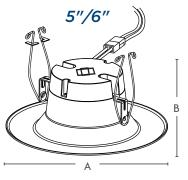
PRODUCT DIMENSIONS / LINE DRAWING

Catalog Number	Diameter (A)	Depth (B)	Weight	
RTL/403WH/7W/CTS-46	5.3"	2.5"	0.3 Lbs.	
RTL/603WH/9W/CTS-46	7.5"	2.9"	0.5 Lbs.	
RTL/603WH/11W/CTS-46	7.5"	2.9"	0.5 Lbs.	

- 4″







PHOTOMETRICS

RTL403WH/7W/CTS

RTL603WH/9W/CTS



