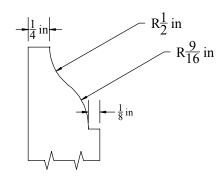
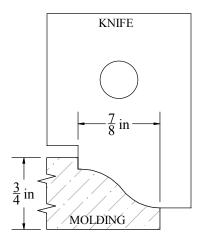
Description | SPEED Base, 3/4" x 7/8" End Profile

W&H Item#

2213-EP

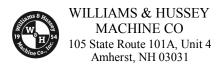
Printing may distort actual profile measurement. Print in "Actual Size", outer border should measure 8" x 10-1/2"



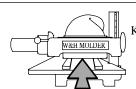


End Profile / Center Profile Advantage!

W&H End Profile (EP) and Center Profile (CP) knives are designed to cut stock on various width boards, eliminating knife line marks



800-258-1380 or 603-732-0219 Fax 603-732-4048 www.williamsnhussey.com customerservice@williamsnhussey.com



KNIFE ORIENTATION SHOWN FROM THE INFEED SIDE OF MOLDER