WRT4820WS

EPA Wood Burning Fireplaces Specifications

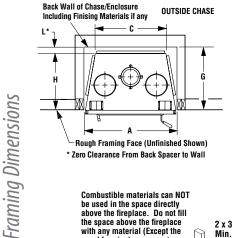
Cat.#	Model	Description
F1794	WRT4820WS	EPA Wood-Burning fireplace

PRODUCT REFERENCE INFORMATION		
Weight	385 lbs	
Height	36"	
Width	36"	
Depth	24-1/2"	
Firebox W x H x D measured in front	22" x 11-3/4" x 12"	
Chimney weight ASHT* (6" dia)	6.25 lb/ft.	
Chimney weight AC* (6" dia)	3.25 lb/ft.	

*Available from Security Chimneys™

FI	FRAMING DIMENSIONS		
Α	36-1/4"	921 mm	
В	40-3/4"	1035 mm	
C	28-1/8"	714 mm	
D	13-1/4"	337 mm	
E	76-3/4"	1950 mm	
F	38-3/8"	975 mm	
G	*25"	635 mm	
Н	24-1/2"	622 mm	
J	54-1/4"	1378 mm	
K	8"	203 mm	
L	1"	25 mm	

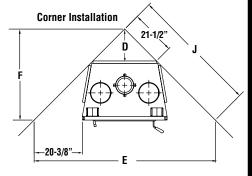
Total depth is 25-1/2 inches including the back spacer minus 1/2 inch for drywall to be flush with the facing.

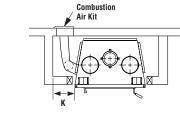


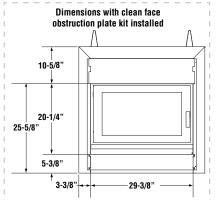
Combustible materials can NOT be used in the space directly

above the fireplace. Do not fill the space above the fireplace

with any material (Except the wood framing)







Min. Plywood 1/2 **Rough Framing Face** (dimension includes finish material inside framing, if any)

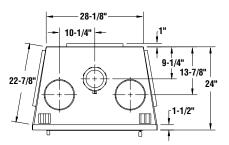
Listing Information



Report No. 14-180

Listed to ULC-S610 & UL-127

EPA certification test emission value 3.7 g/hr per 2015

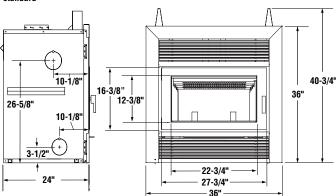


Notes

Diagrams, illustrations and photographs are not to scale - consult installation instructions. Product designs, materials, dimensions, specifications, colors and prices are subject to change or discontinuance without notice

All framing dimensions calculated for 1/2" dry wall at the fireplace face. If sheathing the chase or finishing with other thickness materials, calculations will need to be made.

* The fireplace must not be in contact with any insulation or loose filling material. Cover the insulation with drywall panels around the fireplace.



13-7/8 14-1/8" _3-3/4"

PARTS REQUIRED

- Finishing Kit Required * (Order Separately) Louver kit
- Clean face obstruction plate kit. Must be used in

*SEE "INSTALLING THE FINISHING KITS" SECTION FOR THE ASSEMBLY OF THE FINISHING KITS.

- Black steel door Required (included w/fireplace) Outside air kit Required (included w/fireplace) Blower kit with thermo-disc (included w/fireplace)
- 6" diameter chimney* model ASHT+, S-2100+, HT6000+, HT6103+ or AC manufactured by Security H16004+, H16103+ of AC manufactured by Se Chimneys International only, including: - Chimney lengths - Elbows (where necessary) - Associated components per installation and operation manual.

OPTIONAL EQUIPMENT

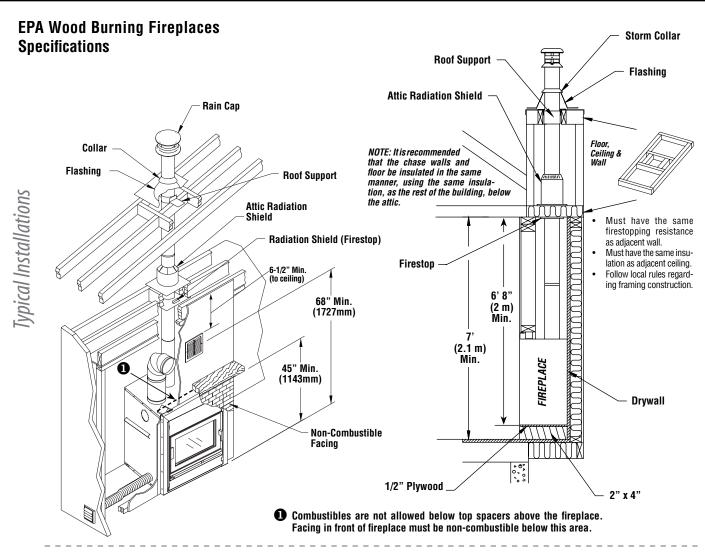
- AC chimney adaptor * (required if using AC chimney)
 AC chimney outside air kit
- Gravity venting system Central forced air kit
- Blower speed control

*Available from Security Chimneys $^{\text{TM}}$

Page 1 of 2

P/N 900163-00, REV. A, 04/2015

Fireplace Dimensions



CLEARANCE TO COMBUSTIBLES

The following clearances meet the minimum requirements for a safe installation:

Side wall: 24" (610 mm) measured from the fireplace side.

 $\textbf{Ceiling: } 6^{\circ} \ 8^{\circ} \ \ (2032 \ \text{mm})$ measured from the base of the fireplace.

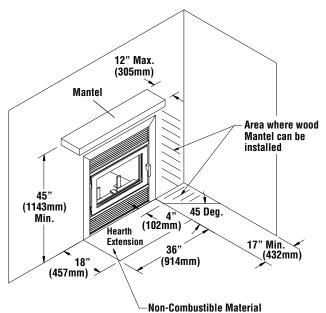
Fireplace enclosure:

Bottom: 0"
Side: 0" to spacer
Back: 0" to spacer

Top: Do not fill the space above the fireplace with any material (Except the wood framing)

Chimney: 2" (50 mm)

Mantel: 45" (1143 mm) measured from the base of the fireplace



Printed in U.S.A. © 2013 Innovative Hearth Products **P/N 900163-00**, **REV. A**, **04/2015**

