# Wall Mount Collection Lorenzo





### **Included Accessories**



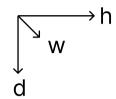




## Wall Mount Collection

### Lorenzo















45 1"



- 16" WIDE BURNER

45 1"

LAT BACK

BRACKETS

WITH MOUNTING

Dimensions	Fuel	Heats on Average	Fuel	Thermal Output	Approx.	Minimum Room
H x W x D mm/in	Capacity	(indoors)	Consumption	Net (MAX)	Burn Time	Size (per burner)
579 × 1149 × 171 23.8 × 45.25 × 6.75	3.5L	Over 69m² [742 ft²]	0.27L per hour	17,000 BTU/h 5.0 Kw	13 hours	150 sq. ft.

**Awards** 

2010 Winner Outdoor Hearth Products

Vesta Awards

**Application** 

**Indoor & Outdoor** 

**Burner Size** 

16" Burner

**Materials** 

Stainless Steel Construction

10mm Tempered Glass

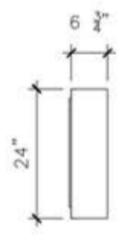
**Approx. Weight** 

64 lbs

**Fuel Type** 

Bio Ethanol Fuel



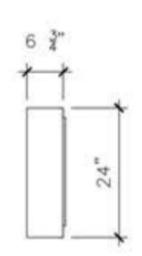


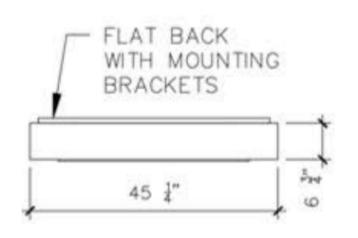


Global Compliance All burners are UL Listed in accordance with ANSI/ UL1370 in the USA and comply with the ACCC Safety Mandate for Australia.



Lifetime Warranty





#### FOR MORE INFORMATION PLEASE REFERENCE THE CLEARANCE & INSTALLATION MANUAL

\*Dimensions may vary by 2% (plus or minus) due to material attributes. Template not provided. The Bio Flame recommends using the actual fireplace or burner model when making final cut out

