### **WILLIAMS**<sup>™</sup>

# MONTEREY HOME FURNACES



DUAL-WALL TOP-VENT 50,000 BTU/hr. 25,000 - 35,000 BTU/hr. Monterey Home Furnace models feature energy and money-saving operating costs. Easily recessed or surface-mounted options are great in homes, schools, cabins, apartments, offices and shops.

Heating rooms individually allows comfort in areas being used while saving fuel costs in unused areas.

For additional money-saving efficiency, install one of our optional blowers.

### FEATURES

- · No electricity required
- · "Matchless" pilot igniter
- Easy installation
- Patented side-relief opening draft hood design reduces flue gas temperature to minimize normal heat loss
- Natural or propane models (conversion kits available)
- · Automatic temperature and safety controls
- · Resettable vent-limit safety switch

Williams' dual-wall model, with patented energymaximizing side-relief draft hood openings, will heat two or more rooms quickly and economically. Conveniently installs in the wall to heat two adjacent rooms (25,000 BTU/hr. on each side).



### WILLIAMS™

## MONTEREY HOME FURNACES

MODEL NUMBER		BTU/hr.	BTU/hr.	EFFICIENCY PERCENT		DIMENSIONS (INCHES)				SHIPPING
NATURAL	PROPANE	INPUT	OUTPUT	THERMAL	AFUE	WIDTH	DEPTH	HEIGHT	THERMOSTAT	WEIGHT (LBS.)
SINGLE-SIDED FURNACES CONVERSION KITS AVAILABLE										
2509622A	2509621A	25,000	17,870	72	70	16	6	65 ¾	MILLIVOLT	83
3509622A	3509621A	35,000	23,700	68	66	16	6	65 ¾	MILLIVOLT	83
DOUBLE-SIDED FURNACES CONVERSION KITS AVAILABLE										
5009622A	5009621A	50,000	36,900	74	70	16	6 EACH SIDE	65 ¾	MILLIVOLT	137

Elevation rating from sea level to 2,000'

Consult Owner's Manual for installation of product at elevations over 2000'

#### 1/2" Gas Connection

### **FEATURES**

#### "MATCHLESS" PILOT IGNITER

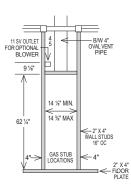
All models include a "matchless" pilot igniter that assures convenient pilot lighting without matches.

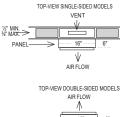
#### CONTEMPORARY FINISH

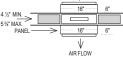
Soft-white, powder-coat, heat-resistant finish to compliment any decor.

#### INTERIOR FURNACE CLEARANCES

- 1" from an intersecting wall.
- 16" from the top of the appliance to the ceiling or other obstructions.
- 48" from the furnace front to draperies, furniture or other obstructions. or other combustibles.
- 2 1⁄2" from finished floor.







#### IMPORTANT

#### ANY WARRANTY CONSIDERATIONS ARE CONTINGENT ON INSTALLATION BY A QUALIFIED INSTALLER (CONTRACTOR). SELF-INSTALLATION IS PROHIBITED AND WILL INVALIDATE YOUR WARRANTY

- · Read owner's manual before using/installing
- · Photographs are representative only.
- · Check local codes and ordinances for permitted uses.
- Consult installation manual for clearances prior to installation.
- We reserve the right to amend product specifications without notice.
  Installation and servicing recommended by a qualified service person.
- · Please read the warranty for any limitations of disclaimers. Combustion chamber carries a 10-year limited warranty. All other parts carry a one-year limited warranty. • Venting must comply with the "Venting and Chimney Requirements" section of the instruction manual.

· Massachusetts Approval GI-0816-23.

WARNING: This product can expose you to chemicals including epichlorohydrin which is known to the State of California to cause cancer and birth defects and/or other reproductive harm. For more information go to www.p65warnings.ca.gov

### ACCESSORIES

### THERMOSTAT SOLD SEPARATELY

part number P322016

#### BLOWER

Attaches to top of the Monterey furnaces with ON/OFF switch or automatic operation. Improves circulation of warm air and reduces temperature differences in the room. Optional deluxe blower for increased airflow. Two blowers may be used on 50,000 BTU/hr. units. Model 2901 - 1 00 CFM, shipping weight 9 lbs. Model 2907 - 125 CFM, shipping weight 9 lbs.



#### REAR-OUTLET REGISTER

Chain operated damper with register flush on rear wall, adjusts amount of heat delivered through rear register. Motorized rear outlet register for increased airflow also available.

Model 6901 - Standard model, shipping weight 4 lbs. Model 6920 - Motorized model for surface mounted installation. Shipping weight 6919 and 6920, 10 lbs.

#### CONVERSION KITS

Natural gas to LP or LP to Natural gas selections available.

#### **OVAL-VENT STARTER KIT**

REPLACEMENT FACE PANEL Soft white powder coat face panel Model 4915 - shipping weight 30 lbs.

Contains hold down plate, oval-to-round adapter, spacer plates and two pieces of 2-foot lengths of oval pipe. Model 9929 - USA Model 9930 - Canada Shipping weight 9 lbs.







Allows single sided furnaces to be surface mounted instead of recessed Ideal for remodeling in exiting masonry construction or when studs are substandard. (furnace and face panel not included.)

Model 4901 - Shipping weight 23 lbs.



