KIRUNA ELECTRIC FIREPLACE



imported from the UK

Manufacturer and Importer of high-end Gas, Wood and Electric Fireplaces



SPECIFICATIONS

FUEL TYPE Powered by Electricity

POWER SUPPLY 15 Amp, 120 Volt Circut

FLAME EFFECT Halo

VIEWABLE OPENING 39 ½"W x 13 ¼"H

HEAT OUTPUT 3,400 - 6,800 BTU/hr

CONFIGURATIONS 3-Sided

> Corner Style Single-Sided

78 lbs.

WEIGHT VENTING N/A

INTERIOR Mirrored Glass

REMOTE CONTROL E-touch App Control

CERTIFICATION UL E54813, UL E228455, UL E140692

PRODUCT OPTIONS & ACCESSORIES



- A multicolored LED flame animation projected onto a mirrored background.
- The bed is clear with multicolored LED lights projected from underneath.
- On top of the bed is a decorative mixture of clear glass crystals, orange crystals, and black vermiculite.
- A small amount of vermiculite is also sprinkled across the front.
- Can connect to your device through Wifi.

ALL HALO ELECTRIC FIREPLACES SHIP AS A 3-SIDED MODEL WITH A FIRE MEDIA CONVERSION KIT TO EASILY TRANSFORM IT INTO A CORNER STYLE OR SINGLE-SIDED UNIT.

FIREPLACE MODEL

PRODUCT	ITEM CODE
KIRUNA	EV-FP-HALO-KIRUNA

OPTIONAL ACCESSORIES

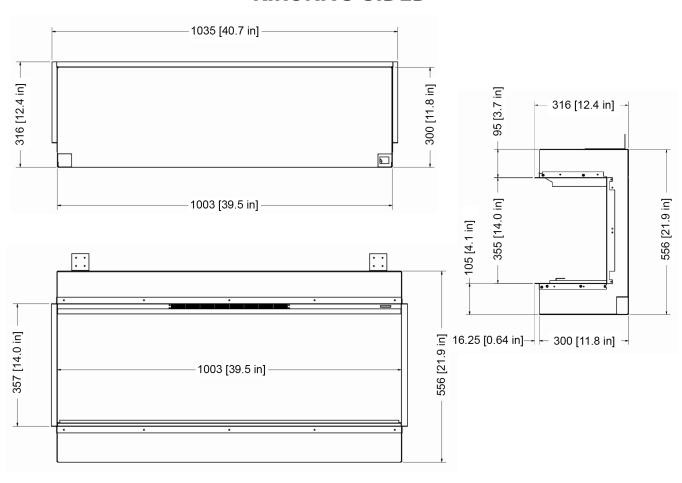
PRODUCT	ITEM CODE
ETABLET	EV-ES-TAB



PRODUCT	ITEM CODE
SILVER BIRCH LOG SET 1000	MDL-FM-SB-1000

CUT SHEET

KIRUNA 3-SIDED



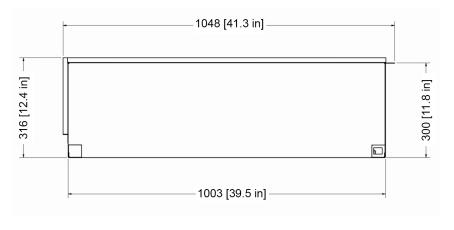
MODEL	HEIGHT	WIDTH	DEPTH
KIRUNA	21 7/8"	39 9/16"	11 13/16"
	556mm	1005mm	300mm

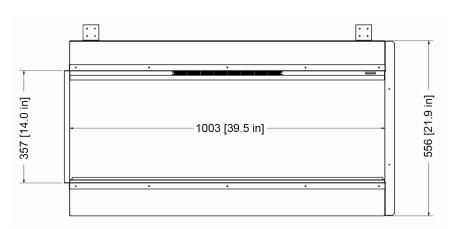
FIRE MEDIA	QUANTITY
Glass—Amber & Clear	X3 EACH
Vermiculite	X4

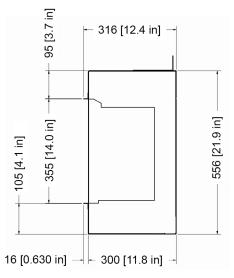
BOXED WEIGHT	UNBOXED WEIGHT
46KG (101 lbs)	35.55KG (78 lbs)

CUT SHEET

KIRUNA CORNER STYLE







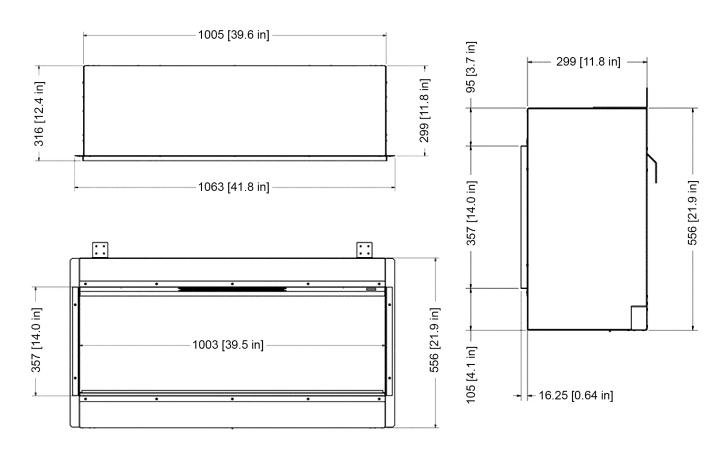
MODEL	HEIGHT	WIDTH	DEPTH
KIRUNA	21 7/8"	39 9/16"	11 13/16"
	556mm	1005mm	300mm

FIRE MEDIA	QUANTITY
Glass—Amber & Clear	X3 EACH
Vermiculite	X4

BOXED WEIGHT	UNBOXED WEIGHT
46KG (101 lbs)	35.55KG (78 lbs)

CUT SHEET

KIRUNA SINGLE-SIDED



MODEL	HEIGHT	WIDTH	DEPTH
KIRUNA	21 7/8"	39 9/16"	11 13/16"
	556mm	1005mm	300mm

FIRE MEDIA	QUANTITY
Glass—Amber & Clear	X3 EACH
Vermiculite	X4

BOXED WEIGHT	UNBOXED WEIGHT
46KG (101 lbs)	35.55KG (78 lbs)