
**EL120** 









Disclaimer. All product specifications and data are subject to change without notice and believed to be correct at the time of publication. MAD Design Group (MDG), its affiliates, agents, and employees, and all persons acting on its or their behalf (collectively, "MAD Design Group"), disclaim any and all liability for any errors, inaccuracies or incompleteness contained herein or in any other disclosure relating to any product. MDG disclaims any and all liability arising out of the use or application of any product described herein or of any information provided herein to the maximum extent permitted by law. The MDG stems and on the quantity of the product second to the use or application of any product described herein or of any information provided herein to the maximum extent permitted by law. The MDG stems and on the product and product of the product and product of the prod



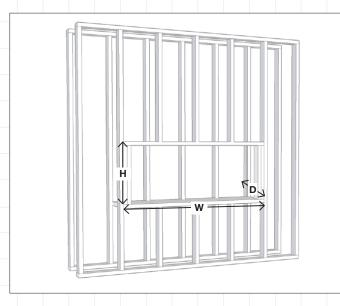
## ELECTRIC FIREPLACES

## FRAMING SPECIFICATIONS

## Table A: FRAMING DIMENSIONS

Prepare the framed opening using wood or metal studs according to the table below.

MODEL	w	н	D
EL40	55 3/4"	23"	12"
	1416mm	584mm	304.8mm
EL60	75 3/4"	23"	12"
	1924mm	584mm	304.8mm
EL80	95 3/4"	23"	12"
	2432mm	584mm	304.8mm
EL100	115 3/4"	23"	12"
	2940mm	584mm	304.8mm
EL120	135 3/4"	23"	12"
	3448mm	584mm	304.8mm

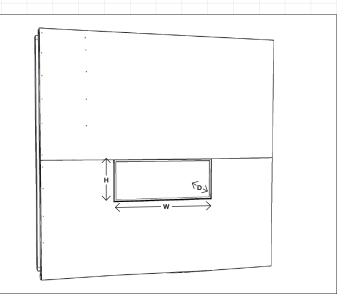


## Table B: SURROUND / FINISHING DIMENSIONS

Prepare the finishing material around the viewing area according to the table below.

MODEL	w	н	D
EL40	42 5/8" 1,082.7mm	16 5/8" 422.3mm	N/A
EL60	62 5/8" 1,590.7mm	16 5/8" 422.3mm	N/A
EL80	82 5/8" 2,098.7mm	16 5/8" 422.3mm	N/A
EL100	102 5/8" 2,606.7mm	16 5/8" 422.3mm	N/A
EL120	122 5/8" 3,114.7mm	16 5/8" 422.3mm	N/A

Physical model dimensions should be verified against cut out dimensions BEFORE cutting surround materials.



Disclaimer. All product specifications and data are subject to change without notice and believed to be correct at the time of publication. MAD Design Group (MDG), its affiliates, agents, and employees, and all persons acting on its or their behalf (collectively, "MAD Design Group"), disclaim any and all liability for any errors, inaccuracies or incompleteness contained herein or in any other disclosure relating to any product. MDG disclaims any and all liability arising out of the use or application of any product described herein or of any information provided herein to the maximum extent permitted by law. The MDG stems and on the quantity of the product second to the use or application of any product described herein or of any information provided herein to the maximum extent permitted by law. The MDG stems and on the product and product of the product and product of the prod