

Motion





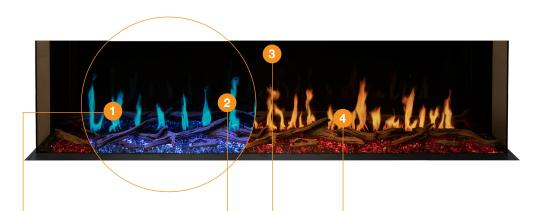






Motion design features

Available in four styles (Single Sided, Bay, Left Corner & Right Corner) in multiple sizes.



1. Vibrant, realistic flames

Features the latest in electric flame innovation: full-colour, optimized Motion Picture Flame Technology. Natural looking, multi-dimensional, multi-color flickering flames from every angle. Easily change the color from orange to yellow, purple to blue, green to white. Choose from three different flame styles: wood, gas, hybrid.

All seasons

Operate with heat or no heat. Flame- and light-only for ambient illumination during warmer months; quick, effective room heating for cooler months.

Design & installation freedom

Vent-free, self-contained, zeroclearance design for limitless installation versatility. Easily installed in any indoor space – homes, apartments, condos, townhouses, hospitality and commercial premises. Frame into wood or metal studs, into partial or non-load-bearing walls. Only one specialist required to install.

2. Infinite options

Custom mode options including adjustable flame speed, style, ember bed color, downlight colour, and accent colors to match your interior decor. Integrated audio provides 'crackling logs' sound for enhanced ambiance. Stateof-the-art virtual technology allows for endless upgrades and the latest features.

3. Built to last

Crafted from durable black, satin powder-coated mild steel. LCD screen. LED lighting. No moving parts.

Easy to use

Comes with built-in touch control and a full-function remote control allowing for easy and convenient adjustment of the flame pattern and color, heat output, sound and lighting.

Integrated audio

High-quality 'crackling logs' sound for enhanced illusion of a real fire.

4. Modern aesthetics

Sleek, clean-lined style for tailored wall-mounted fireplace designs. Includes decorative, black crushed glass media and western driftwood log set to further enhance the 'wood fire' appearance.

Energy-efficient, eco-friendly

Lower operational costs: 2 cents per hour without heat, 24 cents per hour with heat (1500W)*. Long-life LED lamps consume the same energy as a light bulb. Use with No Heat, Low, or High Heat settings for even better efficiency (60W average without heat). No heat is lost up a chimney or vent. Zero-emission means no harmful smoke or greenhouse gases are emitted. *based on the average cost of electricity in the USA.

Choice of six sizes

From compact fireplaces with a smaller footprint, to linear fires with elongated flames. Ranging from 762mm [30in] to an expansive 3048mm [120in].

Included Accessories



Western Driftwood Logs



Black Crushed Glass



Remote Control

Optional Accessories



Trim Kit (Gyprock Installations)

Disclaimer. All product specifications and data are subject to change without notice and believed to be correct at the time of publication. MAD Design Group (MDG), its affiliates, agents, and employees, and all persons acting on its or their behalf (collectively, "MAD Design Group"), disclaim any and all liability or any errors, inaccuracies or incompleteness contained herein or in any other disclosure relating to any product. MDG disclaims any and all liability arising out of the use or application of any product describe cheerin or of any information provided herein to the maximum extent permitted by law. The product specifications do not expand on or otherwise modify MDGs terms and conditions of purchase, including but not limited to the warranty expressed therein, which apply to these products. No license, express or implied, by estopped or otherwise, to any intellectual property rights is granted by this document or by any conduct of MDG. Customers using or selling MDG products not expressly indicated for use in such applications to be entirely at their own risk and agree to fully indemnify MDG for any damages arising or resulting from such user or sale. Please contact authorised personnel from MDG to obtain written terms and conditions regarding products designed for such applications. Images are indicative only.



Motion 100 Specifications

Technical Specifications







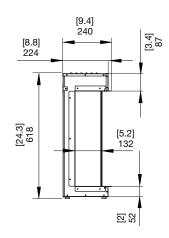


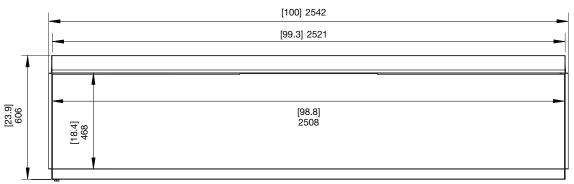
Construction



Volts /	LED Lamps	High Heat		Heats on Average		Viewing	Minimum
Amps	(No heat)	(120V)	(240V)	(120V)	(240V)	Area Size	Wall Length
120V / 13A / 60H	-iz	1,500W	3,000W	27.9m ²	55.8m ²	2508mm	2542mm
240V / 13A / 60Hz	12 71 Watts	5,000 BTU/h	10,000 BTU/h	[300 ft ²]	[600 ft ²]	[98.8in]	[100in]

Application	Indoor			
Surround Colour	Black			
SKU's	US.ESF.MN.100SS, US.ESF.MN.100BY, US.ESF.MN.100LC, US.ESF.MN.100RC			
Materials	Mild Steel with Satin Powder-coat, Toughened Glass			
Approx. Weight	105kg [231.5lbs]			
Туре	Electric			







Physical model dimensions should be verified against cut out dimensions BEFORE installation begins to confirm tolerances align.

FOR MORE INFORMATION PLEASE REFERENCE THE CLEARANCE & INSTALLATION MANUAL

Disclaimer. All product specifications and data are subject to change without notice and believed to be correct at the time of publication. MAD Design Group (MDG), its affiliates, agents, and employees, and all persons acting on its or their behalf (collectively, "MAD Design Group"), disclaim any and all liability or any errors, inaccuracies or incompleteness contained herein or in any other disclosure relating to any product. MDG disclaims any and all liability arising out of the use or application of any product described herein or of any information provided herein to the maximum extent permitted by km. The product specifications do not expand or otherwise modify MDG sterms and conditions of purchase, including but not limited to the warranty expressed therein, which apply to these products. No license, express or implied, by estopped or otherwise, to any intellectual property rights is granted by this document or by any conduct of symptoms or selling MDG continued and conditions of purchase, including but not limited to the warranty expressed therein, which apply to the expression of the products of the products of the products of the product of the prod