

Kingsmen Bar Stool

Item#: 63365





ATTACH YOUR RECEIPT HERE

Keep a copy of your proof of purchase or order confirmation which will be needed if you need to contact us about warranty coverage.

Purchase Date:



SAVE THESE INSTRUCTIONS FOR FUTURE REFERENCE.



Questions, problems, missing parts?

Before returning to your retailer, our exceptional customer service is available.

Call toll-free **(866) 985-7877** 9 a.m. – 9 p.m., EST

Email cservice@welltraveled.net

Live chat www.balkenehome.com 9 a.m. – 6 p.m., EST, Monday – Friday

03312020

BALKENE -HOME-



BEFOREYOU BEGIN

Before beginning assembly, make sure all parts are present. Compare parts received with the parts list. If any part is missing or damaged, do NOT attempt to assemble the product. Please read and understand this entire manual before attempting to assemble, operate or install this product. If you have any questions regarding the product, please contact customer service.



GENERALINFORMATION

Your new Kingsmen Bar Stool is made from the finest materials available. It should provide many years of enjoyment with minimal care.

Keep your Kingsmen Bar Stool clean. For best results, clean with a soft, damp cloth. If you use furniture covers, always make sure the Kingsmen Bar Stool is clean and completely dry before covering, as mold may form in dark, wet places. Remove cushions prior to covering and store them in a dry, temperature controlled place. Check the hardware on your Kingsmen Bar Stool regularly to make sure it is secure.

The weight limit is 330 LB/150 KG.



SAFETY INFORMATION

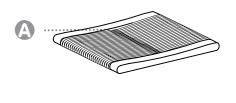
WARNING

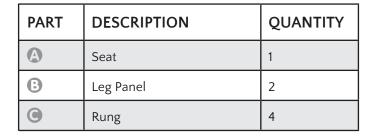
Do not stand or allow children to stand on the assembled product. Ensure hardware is securely in place. Perform periodic checks to make sure the connections are secure and adjust if needed.

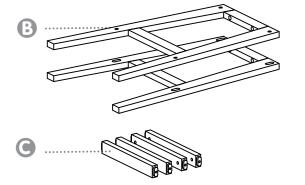
CAUTION

Read all instructions before beginning assembly. Failure to do so may result in faulty assembly and potential injury. Assemble the item on a soft, non-abrasive surface such as carpet or cardboard to avoid damaging the item.

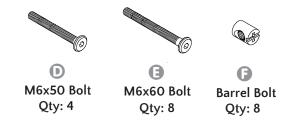
BALKENE -HOME-













You will also need a screwdriver with medium blade.

Assembly of this item involves **Mortise and Tenon Joints**. A **Mortise** is a notch or hole in a piece of wood designed to receive a **Tenon** of corresponding dimensions.

Assemble in a clear area on a spacious, nonabrasive surface such as a carpet or blanket. Do not over-tighten hardware.

BALKENE

Assemble the barstool base: Insert a total of 8 Barrel Bolts (a) into the holes at either end of all 4 Rungs (b). Use your screwdriver to rotate each Barrel Bolt so the threaded hole aligns with the hole at the end of the Rung.

Insert the tenon at the end of the first Rung (into one of the mortises in one of the Leg Panels (). Attach the two pieces by inserting a Bolt () through the hole in the Leg Panel and into the end of the Rung. Tighten partway using the Hex Wrench but do not fully tighten. Repeat to attach the remaining 3 Rungs.

Align the mortises on the second Leg Panel with the free ends of the Rungs. Adjust the Rungs as necessary to fit their tenons into the mortises on the Leg Panel. Join the Leg Panel to the Rungs using 4 Bolts ③.

Check that the barstool frame sits squarely and level on the ground, then tighten all hardware using the **Hex Wrench**, but do not over-tighten.



Hardware Used:

G Bolt (M6x60) ×8

G Barrel Bolt ×8

Place the Seat ② upside-down on a non-abrasive surface. Turn the assembled barstool base upside-down and align the holes drilled through upper support of the Leg Panel with the holes drilled into the underside of the Seat. Insert a Bolt ① into each of the 4 sets of aligned holes. Tighten using the Hex Wrench but do not overtighten.

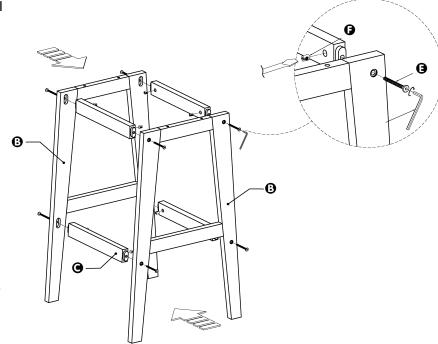
Carefully turn the assembled unit upright. Check that all hardware is secure.

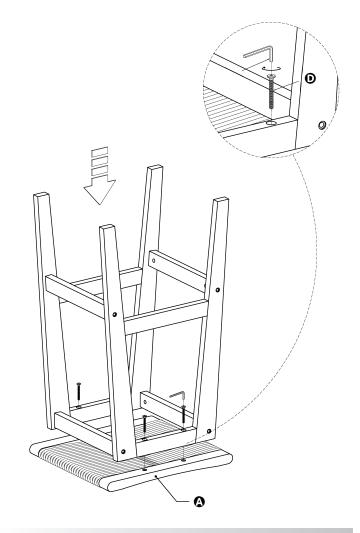
Your Kingsmen Bar Stool is complete!



Hardware Used:

• Bolt (M6x50) x4





BALKENE -HOME-



LIMITED WARRANTY

Customers in the Contiguous US

With proof of purchase from an authorized retailer, this product is warranted for a period of 1 year from original purchase date against defects in materials and workmanship under normal use. This warranty does NOT cover normal wear/weathering, exposure to water, freezing temperatures, oils, fluids, or chemicals OR use in a commercial context if the unit is not designated as a commercial model. At Balkene Home's sole discretion, products under warranty will be repaired and/or replaced at no charge to the customer. Returns sent back to Well Traveled Living must be sent via prepaid freight in the original retail packaging.

For warranty service, contact Balkene Home at the address, phone numbers or website and email listed in this owner's manual. Be sure to have your sales receipt, date of purchase and catalogue/model numbers available when calling. All warranty service will be coordinated by Balkene Home's Amelia Island, Florida service center. This warranty is extended only to the original owner. Proof of purchase will be required before warranty service is rendered. The sales receipt is the only valid proof of purchase. This warranty only covers failures due to defects in materials or workmanship which occur during normal use. Failures and/or damage which result from accident, negligence, misuse, abuse, neglect, mishandling, alteration or modification, failure to maintain, improper assembly or maintenance, service by unauthorized agency or use of unauthorized components or damage that is attributable to acts of God are NOT covered.

This limited warranty gives you specific legal rights and you may also have other rights which vary from jurisdiction to jurisdiction. The provisions of the United Nations Convention on Contracts for the Sales of Goods shall not apply to this limited warranty or the sale of products covered by this limited warranty.

- THERE ARE NO EXPRESS WARRANTIES EXCEPT AS LISTED.
- PURCHASER ASSUMES ALL RISKS IN THE ASSEMBLY AND OPERATION OF THIS UNIT.
- FAILURE TO FOLLOW WARNINGS AND OPERATIONAL INSTRUCTIONS CONTAINED IN THIS MANUAL CAN RESULT IN SEVERE PROPERTY DAMAGE AND/OR PERSONAL INJURY.
- · IN NO EVENT WILL BALKENE HOME/WELL TRAVELED LIVING, OR ITS DIRECTORS, OFFICERS OR AGENTS BE LIABLE TO THE PURCHASER OR ANY THIRD PARTY, WHETHER IN CONTRACT, IN TORT, OR ON ANY OTHER BASIS, FOR ANY INDIRECT, SPECIAL, PUNITIVE, EXEMPLARY, CONSEQUENTIAL, OR INCIDENTAL LOSS, COST, OR DAMAGE ARISING OUT OF OR IN CONNECTION WITH THE SALE, MAINTENANCE, USE, OR INABILITY TO USE THE PRODUCT, EVEN IF BALKENE HOME/WELL TRAVELED LIVING OR ITS DIRECTORS. OFFICERS OR AGENTS HAVE BEEN ADVISED OF THE POSSIBILITY OF SUCH LOSSES, COSTS OR DAMAGES, OR IF SUCH LOSSES, COSTS, OR DAMAGES ARE FORESEEABLE. IN NO EVENT WILL BALKENE HOME/WELL TRAVELED LIVING, OR ITS OFFICERS, DIRECTORS, OR AGENTS BE LIABLE FOR ANY DIRECT LOSSES, COSTS OR DAMAGES THAT EXCEED THE PURCHASE PRICE OF THE PRODUCT.
- · SOME JURISDICTIONS DO NOT ALLOW THE EXCLUSION OR LIMITATION OF INCIDENTAL OR CONSEQUENTIAL DAMAGES, SO THE ABOVE LIMITATION OR EXCLUSION MAY NOT APPLY TO THE PURCHASER.

EXTEND YOUR WARRANTY

When you purchase a Fire Sense or Balkene Home product from any authorized retailer, you'll have peace of mind in knowing that it comes with a one-year warranty. Extend your warranty for *an additional year* when you review your item at **balkenehome.com** within 365 days of purchase.



Important Notice

Do NOT return to place of purchase—for customer service and warranty issues:

Call toll-free (866) 985-7877 9 a.m. – 9 p.m., EST

Email cservice@welltraveled.net

Live chat balkenehome.com 9 a.m. - 6 p.m., EST, Monday - Friday

Distributed by:

Well Traveled Living 716 S 8th Street, Amelia Island, FL 32034 balkenehome.com cservice@welltraveled.net (866) 985-7877