

Model # BARK-427SM

4/10/2017 Page 1 of 12



1675 Locust Street Red Bud, IL 62278 Phone: 618-282-8200 Fax: 618-282-8202

WARRANTY & TERMS

WARRANTY: 5 Year Limited Warranty on Thermoplastic/Canine coated elements.

Bark Park guarantees all items for one full year to be free of defects in workmanship or materials when installed and maintained properly. We agree to repair or replace, any items determined to be defective. Items specifically not covered by this warranty include vandalism, man made or natural disasters, lack of maintenance, normal weathering or wear and tear due to public abuse.

ORDER INFORMATION: When ordering please include a brief description of all items. Be sure to include colors for Canine coated and powder coated surfaces. To assist Bark Park in entering orders properly, please fax or mail orders on your standard purchase order form. Quotes are good for 30 days.

GSA CONTRACT: GSA pricing is available on several items. Contact our sales department for specific information.

SPECIFICATIONS: Due to Bark Park's continuous product improvement, we reserve the right to change specifications when necessary without notice.

PRICING: Bark Park strives to keep pricing as low as possible. However, should we encounter increases in our costs that are simply too large to absorb, we reserve the right to increase prices without notice.

TERMS: Approved accounts net 30 days. Initial order requires payment in full before shipment. A finance charge of 1-1/2% per month will be applied to all delinquent accounts. We accept VISA, MASTERCARD and AMERICAN EXPRESS.

FREIGHT CHARGES: Terms of sale are F.O.B. factory. Bark Park will prepay and add the freight to the invoice if requested to do so. All weights are approximate.

Damages or loss in transit is the responsibility of the carrier, whether visible or concealed. It is the responsibility of the recipient to assure that the order is received complete. Before signing the delivery receipt, inspect the shipment immediately and completely. Note any damages or shortages on the bill of lading. Damage reports must be filed within 5 days. Bark Park is NOT responsible for damages or loss in transit. Title to all goods passes to the customer at the time of shipment. Bark Park will assist in filing claims if the freight arrangements were made by Bark Park at your request.

CANCELLATIONS AND RETURNS: Cancellations are only accepted with approval of Bark Park. No merchandise shall be returned without a Return Goods Authorization number which is issued by customer service. Any authorized merchandise must be carefully packed and received in saleable condition. A restocking charge of up to 25% will be applied to all returned goods when the error is not the fault of Bark Park. All returns must be shipped freight prepaid.

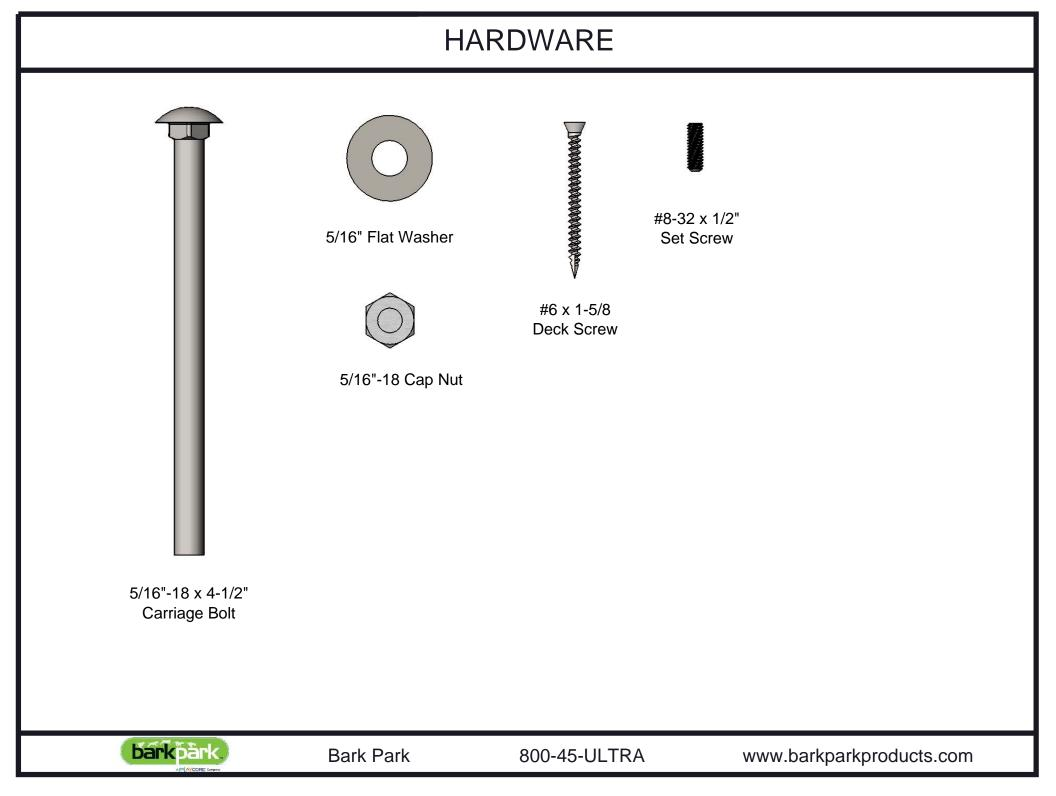
4/10/2017 Page 2 of 12



SAFETY WARNINGS & EQUIPMENT INSPECTION

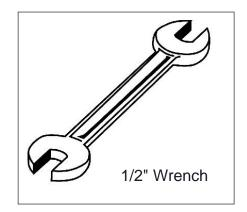
- Owners and installers please note these safety warnings and make use of this checklist on a regular basis.
- Follow installation instructions when erecting equipment.
- Ground surfaces around equipment should be restored as needed. Concrete footings should never be exposed. Surface depth should comply with ASTM and CPSC specifications.
- Check for and repair damage caused by wear or vandalism, a major factor in injury causing situations.
- All protruding bolts should be covered or cut off and finished smooth. Sharp edges on pipes should be capped or removed. Check for bent, broken, or severely worn pipe, and replace.
- All equipment should be free of rust and repainted whenever necessary to deter rusting.
- We provide our customers with layout sheets and installation instructions. Please keep on file the specifications sheet that contains the listing of every part used.
- Never add components not intended for use with this product.
- Regular maintenance is necessary in this and all park and recreational equipment to insure the safety of the user.
- Note: Proper maintenance of equipment requires regular tightening of all bolts, nuts, and setscrews.
- Note: Regular checking of all parts, castings, etc. should be made. If a part is broken or worn, it should be replaced immediately.
- Check to be sure all fittings are tight and that bars and pipes do not move.
- Replace all worn S-hooks. S-hooks must be completely closed. Failure to close S-hooks can result in serious injury to the user.
 NEVER reuse S-hooks.
- Test for free movement of swing hanger and other moving attached parts.
- Check for worn chains and replace them.
- A soft resilient surface should be placed under all swings extending at least twice the height of the top rail both front and back.

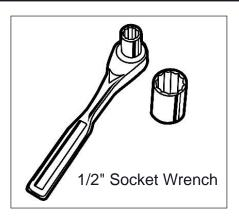
4/10/2017 Page 3 of 12

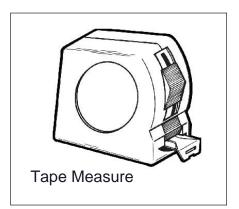


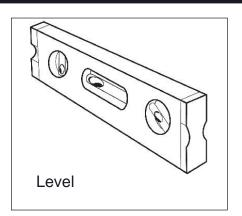
4/10/2017 Page 4 of 12

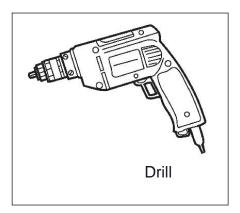
TOOLS REQUIRED

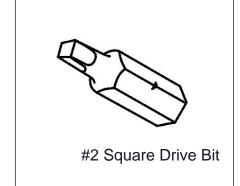


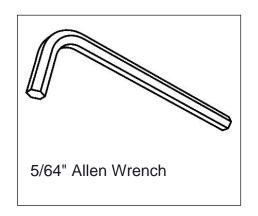












Barkpark

Bark Park

800-45-ULTRA

www.barkparkproducts.com

4/10/2017 Page 5 of 12

BARK PARK PRODUCT SPECIFICATIONS

BARK-427SM SURFACE MOUNTED RECYCLED ADJUSTABLE RING JUMP

Frame: 4" x 4" posts are made from a minimum of 96% post-consumer or post-industrial recycled plastic. Contains UV stabilizers to prevent fading. Hoop Ring, Adjustable Panels, and Rod Brackets are made from 3/4" Dual Color HDPE that has been precision routered. Adjustable Bone Assembly is fabricated from 3/4" solid round steel and 12 gauge steel plate.

Hardware: All hardware is Zinc Coated.

Dimensions: 40-3/4" wide x 10-1/8" deep x 33-3/8" tall. Hoop Jump Ring can be placed at heights of 13-9/16", 19-9/16" or 25-9/16".



Bark Park 800-45-ULTRA

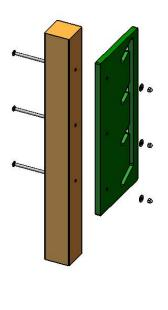
www.barkparkproducts.com

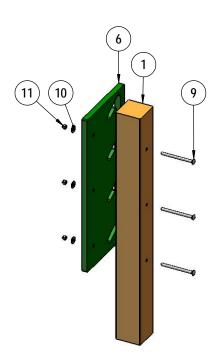
4/10/2017 Page 6 of 12

COMPONENTS [10] (11) 3 2 9 5 ITEM NO. PartNo **DESCRIPTION** Qty. Recycled Post - 4" x 4" x 33" - Cedar 2 01-08-0230 Hoop Jump Ring - 3/4" HDPE (two color) 01-08-0228 1 2 Recycled Adjustable Rod Bracket - 3/4" HDPE (one color) 01-08-0232 3 P-01-08-0235 Adjustable Bone Rod Assembly 2 4 5 55-1122047 Recycled SM Plate w/ Hardware 2 2 01-08-0229 Hoop Jump Adjustable Panel 6 33-05-0074 #8-32 x 1/2" Alloy Steel Set Screw 4 Square Drive Deck Screw - #6 x 1-5/8" 33-05-0071 8 33-06-0007 5/16" x 4 1/2" Carriage Bolt, Zinc 9 10 33-02-0001 5/16" Zinc Plated Washer 6 11 33-01-0008 5/16" nylon lock cap nut barkpark. www.barkparkproducts.com **Bark Park** 800-45-ULTRA

4/10/2017 Page 7 of 12

Attach the HDPE Adjustable End Plates to the 4" x 4" x 24" Post using specified hardware.





barkpark APIACOPE SOFTEN

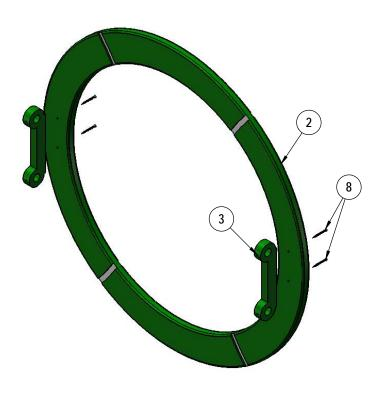
Bark Park

800-45-ULTRA

www.barkparkproducts.com

4/10/2017 Page 8 of 12

Using the predrilled holes, attach the Adjustable Rod Brackets to the Hoop Jump Ring using the specified hardware.



barkpark.

Bark Park

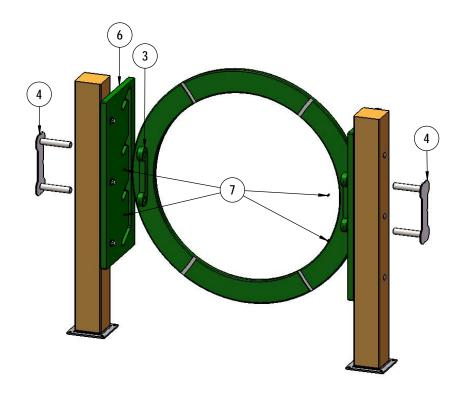
800-45-ULTRA

www.barkparkproducts.com

4/10/2017 Page 9 of 12

Attach the Adjustable Bone Rod Assemblies to the Adjustable Rod Brackets using the specified hardware.

NOTE: Pass the Adjustable Bone Rod Assemblies through the Hoop Jump Adjustable Panels before connecting to Adjustable Rod Brackets.



barkpark APIANCARE COMPANY

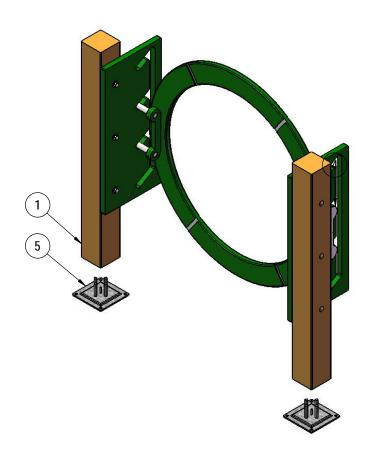
Bark Park

800-45-ULTRA

www.barkparkproducts.com

4/10/2017 Page 10 of 12

Attach the Surface Mount Plates to the bottom of the 4" x 4" Posts with the included hardware.



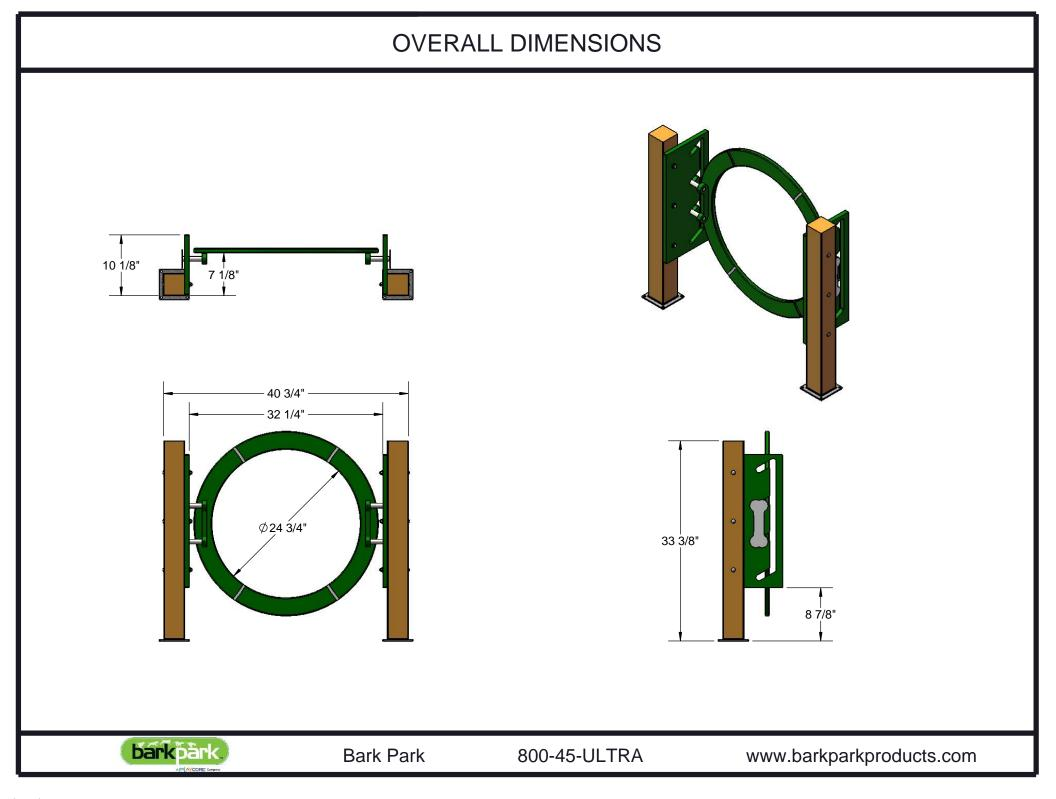
barkpark.

Bark Park

800-45-ULTRA

www.barkparkproducts.com

4/10/2017 Page 11 of 12



4/10/2017 Page 12 of 12