## TULA COFFEE TABLE - WNT




WALNUT 60"DIA + 15"H 220LBS

WALNUT + OILED FINISH INDUSTRIAL STEEL BASE + POWDER COATED FINISH

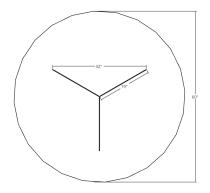
## //DIMENSIONS + FINISHES CUSTOMIZABLE

price may increase for material/finish change for more information. please contact our design team at info@crofthouse.com

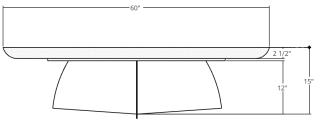
## STANDARD POWDER COAT ALTERNATIVES:



TOP VIEW



## FRONT ELEVATION



326 NORTH LA BREA AVENUE LOS ANGELES, CALIFORNIA 90036

323.424.7743 WWW.CROFTHOUSE.COM

