ACIRORA BEARING COMPANY

The Motion-Transfer Specialists



ROD END & SPHERICAL BEARING
SUPPLEMENT TO CATALOG 319

COMMERCIAL | MILITARY | AIRCRAFT



Contents

	Page No.
Rod Ends and Spherical Bearings	
HXAM-XE-10 & HXAB-XE-10 Series Male Rod Ends	3
HXAM-XET-10 & HXAB-XET-10 Series Male Rod Ends	4
HXAW-XE-10 & HXAG-XE-10 Series Female Rod Ends	5
HXAW-XET-10 & HXAG-XET-10 Series Female Rod Ends	6
HAB-XE(G) Series Spherical Bearings	7
HAB-XET(G) Series Spherical Bearings	8
ASM(K)-X-10 & ASB(K)-X-10 Series Male Rod Ends	9
ASW(K)-X-10 & ASG(K)-X-10 Series Female Rod Ends	10
ASXM(K) & ASXB(K) Series Male Rod Ends	11
ASXW(K) & ASXG(K) Series Female Rod Ends	12
ASXM(K)-XT & ASXB(K)-XT Series Male Rod Ends	13
ASXW(K)-XT & ASXG(K)-XT Series Female Rod Ends	14

Technical Resources

Information to assist in the installation of rod ends and spherical bearings, and to provide assistance in their usage. Frequently asked questions regarding rod ends and spherical bearings are also addressed.

This information and more can be found at



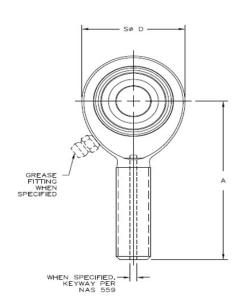
www.aurorabearing.com

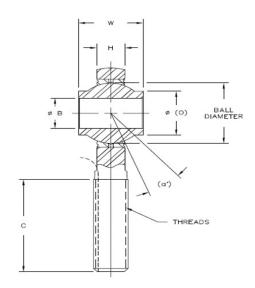
Not Just a Site, A Technical Resource Center

HIGH MISALIGNMENT SERIES MALE ROD ENDS

Corrosion Resistant - Precision









Body - 17-4 PH stainless steel, heat treated

Race - 17-4 PH stainless steel, heat treated

Ball - 440c stainless steel, heat treated, chrome plated (MFG. option)

When a keyway is required, specify by adding a K at the end of the part number.

Ex.: HXAM-6E-10K

Units are supplied without grease fittings. When grease fittings are required, specify by adding suffixes as designated. Z Zerk type fitting Ex.: HXAM-5EZ-10

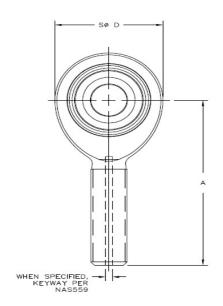
F Flush type fitting Ex.: HXAM-5EZ-10

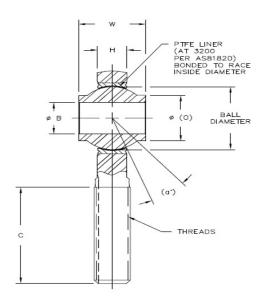
Ex.: HXAM-6EF-10

Load ratings apply only to rod ends without grease fittings. For load ratings with fittings, please consult our engineering department.

ROD EI	ND NO.			DI	IMENS	IONS	IN INC	HES						
Right Hand	Left Hand	B +.0000 0005	W +.000 005	H ±.005	A ±.010	D ±.010	O REF.	Ball Dia. Ref.	C ±.060	THREAD UNJF-3A	aº Misalign. Angle Ref.	Radial Clearance In.	Ult. Static Radial Load Lbs.	Approx. Brg. Wt. Lbs.
HXAM-3E-10	HXAB-3E-10	.1900	.560	.337	1.562	.781	.301	.531	1.000	5/16-24	16		5,482	.08
HXAM-3E-11	HXAB-3E-11	.1900	.500	.220	1.500	.750	.319	.437	1.000	5/16-24	13		4,854	.06
HXAM-4E-10	HXAB-4E-10	.2500	.593	.265	1.938	1.000	.390	.593	1.187	5/16-24	23		7,574	.11
HXAM-5E-10	HXAB-5E-10	.3125	.813	.355	2.125	1.125	.512	.781	1.281	5/16-24	23		7,574	.18
HXAM-5E-11	HXAB-5E-11	.3125	.625	.265	1.875	.875	.418	.593	1.062	5/16-24	16		5,817	.10
HXAM-6E-10	HXAB-6E-10	.3750	.813	.355	2.125	1.125	.512	.781	1.281	3/8-24	23		9,151	.17
HXAM-7E-10	HXAB-7E-10	.4375	.875	.355	2.437	1.312	.618	.875	1.500	7/16-20	22	.002 Max.	13,824	.26
HXAM-8E-10	HXAB-8E-10	.5000	.937	.411	2.625	1.500	.730	1.000	1.562	1/2-20	20		19,474	.40
HXAM-10E-10	HXAB-10E-10	.6250	1.200	.577	2.875	1.750	.856	1.250	1.687	5/8-18	20		26,281	.63
HXAM-12E-10	HXAB-12E-10	.7500	1.280	.630	3.375	2.000	.970	1.375	1.875	3/4-16	18		34,065	.87
HXAM-14E-10	HXAB-14E-10	.8750	1.400	.635	3.750	2.200	1.140	1.531	2.000	7/8-14	18		35,670	1.01
HXAM-16E-10	HXAB-16E-10	1.0000	1.875	.845	4.125	2.725	1.278	1.875	2.125	1 1/4-12	21		64,393	2.31
HXAM-20E-10	HXAB-20E-10	1.2500	1.875	1.015	5.000	3.125	1.523	2.250	2.875	1 1/4-12	21		78,050	3.15









Body - 17-4 PH stainless steel, heat treated

Race - 17-4 PH stainless steel, heat treated

Ball - 440C stainless steel, heat treated, chrome plated (MFG. option)

Liner - (AT 3200) permanently bonded to race inside diameter, qualified to SAE-AS81820

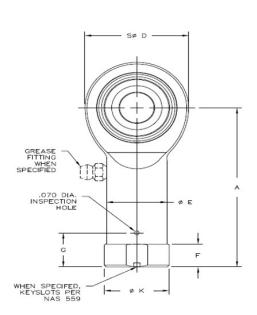
When a keyway is required, specify by adding a K at the end of the part Ex.: HXAM-6ET-10K

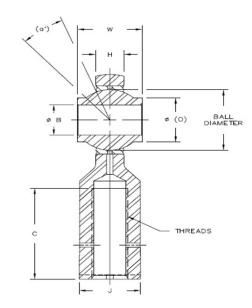
ROD EN	ND NO.			DII	MENS	IONS	IN IN	CHES				No Load	Rotational		
Right Hand	Left Hand	B +.0000 0005	005	H ±.005	A ±.010	D ±.010	O REF.	Ball Dia. Ref.	C ±.060	THREAD UNJF-3A	aº Misalign. Angle Ref.	Breakwa	y Torque Lbs.	Ult. Static Radial Load Lbs.	Approx. Brg. Wt. Lbs.
		0003	003					iter.				Min.	Max.		
HXAM-3ET-10	HXAB-3ET-10	.1900	.560	.337	1.562	.781	.301	.531	1.000	5/16-24	16	.5	6	5,482	.08
HXAM-3ET-11	HXAB-3ET-11	.1900	.500	.220	1.500	.750	.319	.437	1.000	5/16-24	13	.5	6	4,854	.06
HXAM-4ET-10	HXAB-4ET-10	.2500	.593	.265	1.938	1.000	.390	.593	1.187	5/16-24	23	1	15	7,574	.11
HXAM-5ET-10	HXAB-5ET-10	.3125	.813	.355	2.125	1.125	.512	.781	1.281	5/16-24	23	1	15	7,574	.18
HXAM-5ET-11	HXAB-5ET-11	.3125	.625	.265	1.875	.875	.418	.593	1.062	5/16-24	16	1	15	5,817	.10
HXAM-6ET-10	HXAB-6ET-10	.3750	.813	.355	2.125	1.125	.512	.781	1.281	3/8-24	23	1	15	9,151	.17
HXAM-7ET-10	HXAB-7ET-10	.4375	.875	.355	2.437	1.312	.618	.875	1.500	7/16-20	22	1	15	13,824	.26
HXAM-8ET-10	HXAB-8ET-10	.5000	.937	.411	2.625	1.500	.730	1.000	1.562	1/2-20	20	1	15	19,474	.40
HXAM-10ET-10	HXAB-10ET-10	.6250	1.200	.577	2.875	1.750	.856	1.250	1.687	5/8-18	20	1	15	26,281	.63
HXAM-12ET-10	HXAB-12ET-10	.7500	1.280	.630	3.375	2.000	.970	1.375	1.875	3/4-16	18	1	24	34,065	.87
HXAM-14ET-10	HXAB-14ET-10	.8750	1.400	.635	3.750	2.200	1.140	1.531	2.000	7/8-14	18	1	24	35,670	1.01
HXAM-16ET-10	HXAB-16ET-10	1.0000	1.875	.845	4.125	2.725	1.278	1.875	2.125	1 1/4-12	21	1	24	64,393	2.31
HXAM-20ET-10	HXAB-20ET-10	1.2500	1.875	1.015	5.000	3.125	1.523	2.250	2.875	1 1/4-12	21	1	24	78,050	3.15

HIGH MISALIGNMENT SERIES FEMALE ROD ENDS

Corrosion Resistant - Precision







Body - 17-4 PH stainless steel, heat treated

Race - 17-4 PH stainless steel, heat treated

Ball - 440C stainless steel, heat treated, chrome plated (MFG. option)

When a keyway is required, specify by adding a $\ensuremath{\mathsf{K}}$ at the end of the part number.

Ex.: HXAW-6E-10K

Units are supplied without grease fittings. When grease fittings are required, specify by adding suffixes as designated.

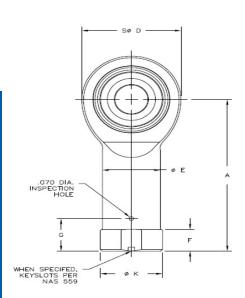
Z Zerk type fitting Ex.: HXAW-5EZ-10 F Flush type fitting Ex.: HXAW-6EF-10

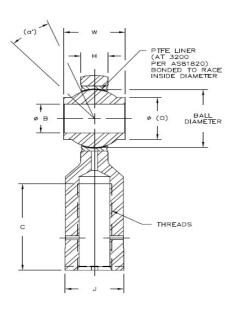
Load ratings apply only to rod ends without grease fittings. For load ratings with fittings, please consult our engineering department.

ROD EN	ND NO.					[DIME	NSIOI	NS IN	INCHES									
Right Hand	Left Hand	B +.0000 0005	W +.000 005	H ±.005	A ±.010	D ±.010	O REF.	Ball Dia. Ref.	C ±.060	THREAD UNJF-3B	E ±.010	K REF	F +.010 062	G ±.020	J ±.010	aº Misalign. Angle Ref.	Radial Clearance In	Ult. Static Radial Load Lbs.	Approx. Brg. Wt. Lbs.
HXAW-3E-10	HXAG-3E-10	.1900	.560	.337	1.625	.781	.301	.531	.750	5/16-24	.500	.562	.250	.375	.515	16		5,482	.08
HXAW-3E-11	HXAG-3E-11	.1900	.500	.220	1.375	.750	.319	.437	.750	5/16-24	.437	.500	.250	.375	.452	13		4,854	.06
HXAW-4E-10	HXAG-4E-10	.2500	.593	.265	1.625	1.000	.390	.593	.937	5/16-24	.562	.625	.250	.375	.577	23		8,509	.11
HXAW-5E-10	HXAG-5E-10	.3125	.813	.355	1.812	1.125	.512	.781	1.062	5/16-24	.625	.688	.250	.375	.640	23		9,151	.18
HXAW-5E-11	HXAG-5E-11	.3125	.625	.265	1.375	.875	.418	.593	.750	5/16-24	.437	.500	.250	.375	.452	16		5,817	.10
HXAW-6E-10	HXAG-6E-10	.3750	.813	.355	1.812	1.125	.512	.781	1.062	3/8-24	.625	.688	.250	.437	.640	23		9,151	.17
HXAW-7E-10	HXAG-7E-10	.4375	.875	.355	2.125	1.312	.618	.875	1.125	7/16-20	.750	.812	.250	.500	.765	22	.002 Max.	13,824	.26
HXAW-8E-10	HXAG-8E-10	.5000	.937	.411	2.625	1.500	.730	1.000	1.500	1/2-20	.875	.938	.375	.562	.890	20		19,474	.40
HXAW-10E-10	HXAG-10E-10	.6250	1.200	.577	2.875	1.750	.856	1.250	1.750	5/8-18	1.000	1.125	.375	.687	1.015	20		26,281	.63
HXAW-12E-10	HXAG-12E-10	.7500	1.280	.630	3.375	2.000	.970	1.375	1.875	3/4-16	1.125	1.250	.500	.812	1.140	18		34,065	.87
HXAW-14E-10	HXAG-14E-10	.8750	1.400	.635	3.750	2.200	1.140	1.531	2.000	7/8-14	1.125	1.250	.500	.937	1.140	18		35,670	1.01
HXAW-16E-10	HXAG-16E-10	1.0000	1.875	.845	4.125	2.725	1.278	1.875	2.125	1 1/4-12	1.688	1.813	.562	1.312	1.703	21		63,207	2.31
HXAW-20E-10	HXAG-20E-10	1.2500	1.875	1.015	5.000	3.125	1.523	2.250	3.125	1 1/4-12	1.688	1.813	.562	1.312	1.703	21		78,050	3.15



Corrosion Resistant - Precision - PTFE Lined





Body - 17-4 PH stainless steel, heat treated

Race - 17-4 PH stainless steel, heat treated

Ball - 440C stainless steel, heat treated, chrome plated (MFG. option)

Liner - (AT 3200) permanently bonded to race inside diameter, qualified to SAE-AS81820

When a keyway is required, specify by adding a K at the end of the part number.

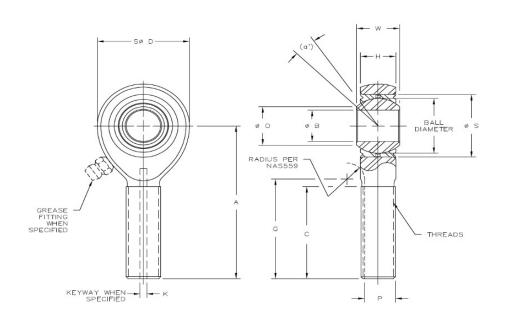
Ex.: HXAW-6ET-10K

ROD EI	ND NO.						DIME	NSION	IS IN I	NCHES							No Load	Rotational		
Right Hand	Left Hand	B +.0000 0005	W +.000 005	H ±.005	A ±.010	D ±.010	O REF.	Ball Dia. Ref.	C ±.060	THREAD UNJF-3B	E ±.010	K REF	F +.010 062	G ±.020	J ±.010	aº Misalign. Angle Ref.	Breakwa	y Torque Lbs.	Ult. Static Radial Load Lbs.	Approx. Brg. Wt. Lbs.
			.005										.002				Min.	Max.		
HXAW-3ET-10	HXAG-3ET-10	.1900	.560	.337	1.625	.781	.301	.531	.750	5/16-24	.500	.562	.250	.375	.515	16	.5	6	5,482	.08
HXAW-3ET-11	HXAG-3ET-11	.1900	.500	.220	1.375	.750	.319	.437	.750	5/16-24	.437	.500	.250	.375	.452	13	.5	6	4,854	.06
HXAW-4ET-10	HXAG-4ET-10	.2500	.593	.265	1.625	1.000	.390	.593	.937	5/16-24	.562	.625	.250	.375	.577	23	1	15	8,509	.11
HXAW-5ET-10	HXAG-5ET-10	.3125	.813	.355	1.812	1.125	.512	.781	1.062	5/16-24	.625	.688	.250	.375	.640	23	1	15	9,151	.18
HXAW-5ET-11	HXAG-5ET-11	.3125	.625	.265	1.375	.875	.418	.593	.750	5/16-24	.437	.500	.250	.375	.452	16	1	15	5,817	.10
HXAW-6ET-10	HXAG-6ET-10	.3750	.813	.355	1.812	1.125	.512	.781	1.062	3/8-24	.625	.688	.250	.437	.640	23	1	15	9,151	.17
HXAW-7ET-10	HXAG-7ET-10	.4375	.875	.355	2.125	1.312	.618	.875	1.125	7/16-20	.750	.812	.250	.500	.765	22	1	15	13,824	.26
HXAW-8ET-10	HXAG-8ET-10	.5000	.937	.411	2.625	1.500	.730	1.000	1.500	1/2-20	.875	.938	.375	.562	.890	20	1	15	19,474	.40
HXAW-10ET-10	HXAG-10ET-10	.6250	1.200	.577	2.875	1.750	.856	1.250	1.750	5/8-18	1.000	1.125	.375	.687	1.015	20	1	15	26,281	.63
HXAW-12ET-10	HXAG-12ET-10	.7500	1.280	.630	3.375	2.000	.970	1.375	1.875	3/4-16	1.125	1.250	.500	.812	1.140	18	1	24	34,065	.87
HXAW-14ET-10	HXAG-14ET-10	.8750	1.400	.635	3.750	2.200	1.140	1.531	2.000	7/8-14	1.125	1.250	.500	.937	1.140	18	1	24	35,670	1.01
HXAW-16ET-10	HXAG-16ET-10	1.0000	1.875	.845	4.125	2.725	1.278	1.875	2.125	1 1/4-12	1.688	1.813	.562	1.312	1.703	21	1	24	63,207	2.31
HXAW-20ET-10	HXAG-20ET-10	1.2500	1.875	1.015	5.000	3.125	1.523	2.250	3.125	1 1/4-12	1.688	1.813	.562	1.312	1.703	21	1	24	78,050	3.15

ASM-X-10 & ASB-X-10 MALE ROD ENDS

Aerospace Series - Corrosion Resistant





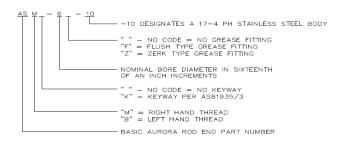


Body - 17-4 PH stainless steel, heat treated

Race - 17-4 PH stainless steel, heat treated

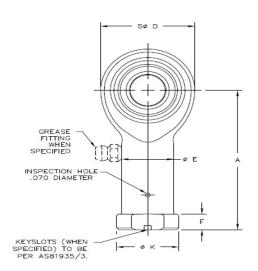
Ball - 440C stainless steel, heat treated, chrome plated (MFG. option)

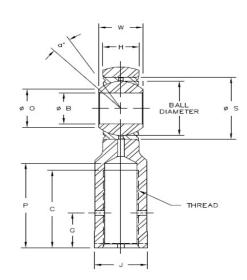
ROD EI	ND NO.					D	IMEN	ISIONS I	N INC	HES					a°		Ult.	Axial	Approx.
Right Hand	Left Hand	B +.0000 0005	W +.000 002	H ±.005	A ±.010	D ±.010	O MIN.	S Max. Housing I.D.	Ball Dia. Ref.	G +.000 020	K +.005 000	P +.000 005	C ±.031	Thread UNJF-3A	Misalign.	Radial Clearance In	Static Radial Load Lbs.	Proof Load Lbs.	Brg. Wt. Lbs.
ASM-3-10	ASB-3-10	.1900	.437	.337	1.562	.806	.30	.6250	.531	.980	.062	.268	.968	5/16-24	15		6,688	1,000	.072
ASM-4-10	ASB-4-10	.2500	.437	.337	1.562	.806	.30	.6250	.531	.980	.062	.268	.968	5/16-24	15		6,688	1,000	.072
ASM-5-10	ASB-5-10	.3125	.437	.327	1.875	.900	.36	.6875	.593	1.270	.062	.268	1.187	5/16-24	14		7,574	1,100	.087
ASM-6-10	ASB-6-10	.3750	.500	.416	1.938	1.025	.47	.8125	.687	1.235	.093	.319	1.187	3/8-24	8		9,681	1,660	.136
ASM-7-10	ASB-7-10	.4375	.562	.452	2.125	1.150	.54	.9062	.781	1.402	.093	.383	1.281	7/16-20	10	.002 Max.	12,415	1,850	.183
ASM-8-10	ASB-8-10	.5000	.625	.515	2.438	1.337	.61	1.0000	.875	1.589	.093	.445	1.468	1/2-20	9	.002 IVIdx.	20,576	2,040	.278
ASM-10-10	ASB-10-10	.6250	.750	.577	2.625	1.525	.75	1.1875	1.062	1.683	.125	.541	1.562	5/8-18	12		22,891	2,430	.424
ASM-12-10	ASB-12-10	.7500	.875	.640	2.875	1.775	.85	1.3750	1.250	1.808	.125	.663	1.687	3/4-16	13		30,327	2,810	.639
ASM-14-10	ASB-14-10	.8750	.875	.765	3.375	2.025	1.00	1.6250	1.375	2.121	.156	.777	2.000	7/8-14	6		35,391	3,320	.963
ASM-16-10	ASB-16-10	1.0000	1.375	1.015	4.125	2.775	1.27	2.1250	1.875	2.464	.187	1.136	2.343	1 1/4-12	12		80,547	4,340	2.546





Aerospace Series - Corrosion Resistant





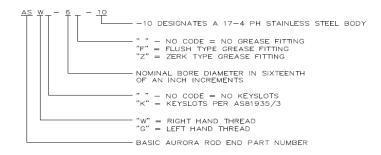


Body - 17-4 PH stainless steel, heat treated

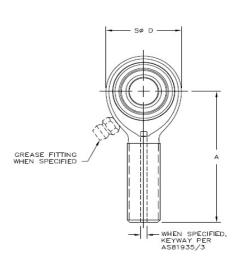
Race - 17-4 PH stainless steel, heat treated

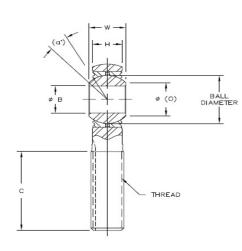
Ball - 440C stainless steel, heat treated, chrome plated (MFG. option)

ROD EI	ND NO.						DI	IMENSI	ONS I	N INC	HES						a°		Ult.	Axial	Approx.
Right Hand	Left Hand	B +.0000 0005	W +.000 002	H ±.005	A ±.010	D ±.010	O MIN.	S Max. Housing I.D.	E ±.010	K Ref.	J ±.010	F +.010 062		P Max.	C Min.	Thread UNJF-3B	Misalign. Angle Min.	Radial Clearance In	Static Radial Load Lbs.	Proof Load Lbs.	Brg. Wt. Lbs.
ASW-3-10	ASG-3-10	.1900	.437	.337	1.375	.806	.30	.6250	.422	.500	.437	.188	.531	.875	.750	5/16-24	15		6,688	1,000	.080
ASW-4-10	ASG-4-10	.2500	.437	.337	1.469	.806	.30	.6250	.422	.500	.437	.188	.531	.875	.750	5/16-24	15		6,688	1,000	.084
ASW-5-10	ASG-5-10	.3125	.437	.327	1.625	.900	.36	.6875	.485	.580	.500	.250	.593	1.000	.875	3/8-24	14		8,063	1,100	.102
ASW-6-10	ASG-6-10	.3750	.500	.416	1.812	1.025	.47	.8125	.547	.660	.562	.250	.687	1.125	1.000	3/8-24	8		9,681	1,660	.161
ASW-7-10	ASG-7-10	.4375	.562	.452	2.000	1.150	.54	.9062	.610	.720	.625	.250	.781	1.250	1.125	7/16-20	10	.002 Max.	12,415	1,850	.212
ASW-8-10	ASG-8-10	.5000	.625	.515	2.250	1.337	.61	1.0000	.735	.880	.750	.250	.875	1.375	1.250	1/2-20	9	.002 IVIAX.	20,576	2,040	.325
ASW-10-10	ASG-10-10	.6250	.750	.577	2.500	1.525	.75	1.1875	.860	1.020	.875	.375	1.062	1.500	1.375	5/8-18	12		22,891	2,430	.481
ASW-12-10	ASG-12-10	.7500	.875	.640	2.875	1.775	.85	1.3750	.985	1.160	1.000	.375	1.250	1.750	1.625	3/4-16	13		30,327	2,810	.673
ASW-14-10	ASG-14-10	.8750	.875	.765	3.375	2.025	1.00	1.6250	1.110	1.300	1.125	.500	1.375	2.062	1.875	7/8-14	6		35,391	3,320	.963
ASW-16-10	ASG-16-10	1.0000	1.375	1.015	4.125	2.775	1.27	2.1250	1.688	2.020	1.750	.563	1.875	2.312	2.125	1 1/4-12	12		80,547	4,340	2.717







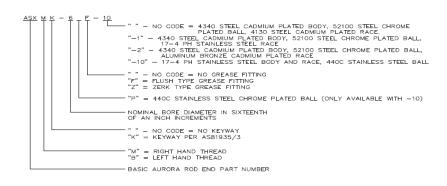


Body - 4340 alloy steel, heat treated, cadmium plated

Race - 4130 alloy steel, heat treated, cadmium plated

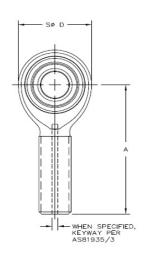
Ball - 52100 alloy steel, heat treated, chrome plated

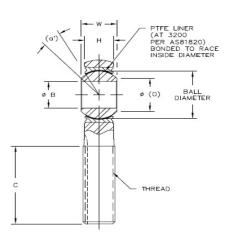
ROD EI	ND NO.			DIN	1ENSI	ONS I	N IN	CHES					Ult. Sta	tic Radial	
		В	w					Ball	С		aº	Radial	Loa	d Lbs.	Approx.
Right Hand	Left Hand	_		Н	Α	D	0	Dia.	+.031	THREAD	Misalign.	Clearance	4340	17-4	Brg. Wt.
Night Hand	Leit Hallu	0005	005	±.005	±.010	±.010	REF.	Ref.	031	UNF-3A	Angle Ref.	In	Steel	Stainless	Lbs.
		0003	003					itei.	031				Steel	Steel	
ASXM-4	ASXB-4	.2500	.375	.337	1.562	.806	.375	.531	.968	5/16-24	5		7,356	6,668	.07
ASXM-5	ASXB-5	.3125	.437	.327	1.875	.900	.401	.593	1.187	3/8-24	14		8,895	8,063	.10
ASXM-6	ASXB-6	.3750	.500	.416	1.938	1.025	.471	.687	1.187	7/16-20	9		10,680	9,681	.14
ASXM-7	ASXB-7	.4375	.562	.452	2.125	1.150	.542	.781	1.281	1/2-20	10	.002 Max.	13,697	12,415	.21
ASXM-8	ASXB-8	.5000	.625	.515	2.438	1.337	.612	.875	1.468	5/8-18	9		22,700	20,576	.33
ASXM-10	ASXB-10	.6250	.750	.577	2.625	1.525	.752	1.062	1.562	3/4-16	12		25,254	22,891	.48
ASXM-12	ASXB-12	.7500	.875	.640	2.875	1.775	.892	1.250	1.687	7/8-14	13		33,457	30,327	.73





Aerospace Series - Heavy Duty Shank - PTFE Lined





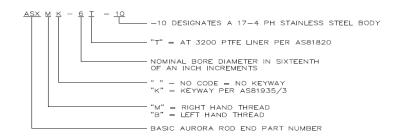
Body - 4340 alloy steel, heat treated, cadmium plated

Race - 17-4 PH stainless steel, heat treated

Ball - 4400C stainless steel, heat treated, chrome plated (MFG. option)

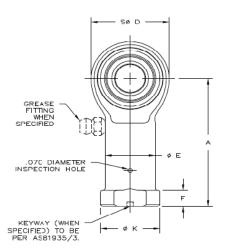
Liner - (AT 3200) permanently bonded to race inside diameter, qualified to SAE-AS81820

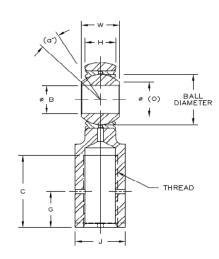
ROD E	ND NO.			DIM	ENSI	ONS I	N IN	CHES			aº	No Load	Rotational		tic Radial	Axial	
Right Hand	Left Hand		+.000	H ±.005	A ±.010	D ±.010	O REF.	Ball Dia.	C +.031	THREAD UNF-3A	Angle	Breakwa	y Torque Lbs.	4340	d Lbs. 17-4 Stainless	Load	Approx. Brg. Wt. Lbs.
		0005	002					Ref.	031		Ref.	Min.	Max.	Steel	Steel	Lbs.	
ASXM-4T	ASXB-4T	.2500	.375	.337	1.562	.806	.375	.531	.968	5/16-24	5	.5	6	7,356	6,668	1,000	.07
ASXM-5T	ASXB-5T	.3125	.437	.327	1.875	.900	.401	.593	1.187	3/8-24	14	1	10	8,895	8,063	1,100	.10
ASXM-6T	ASXB-6T	.3750	.500	.416	1.938	1.025	.471	.687	1.187	7/16-20	9	1	10	10,680	9,681	1,660	.14
ASXM-7T	ASXB-7T	.4375	.562	.452	2.125	1.150	.542	.781	1.281	1/2-20	10	1	10	13,697	12,415	1,850	.21
ASXM-8T	ASXB-8T	.5000	.625	.515	2.438	1.337	.612	.875	1.468	5/8-18	9	1	10	22,700	20,576	2,040	.33
ASXM-10T	ASXB-10T	.6250	.750	.577	2.625	1.525	.752	1.062	1.562	3/4-16	12	1	10	25,254	22,891	2,430	.48
ASXM-12T	ASXB-12T	.7500	.875	.640	2.875	1.775	.892	1.250	1.687	7/8-14	13	1	10	33,457	30,327	2,810	.73



ASXW & ASXG FEMALE ROD ENDS

Aerospace Series



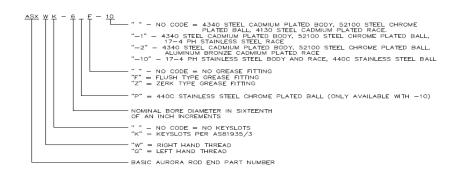


Body - 4340 alloy steel, heat treated, cadmium plated

Race - 4130 alloy steel, heat treated, cadmium plated

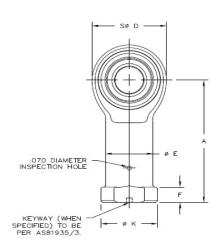
Ball - 52100 alloy steel, heat treated, chrome plated

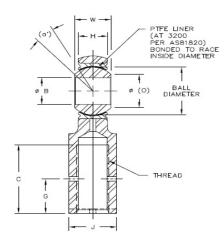
ROD EI	ND NO.					DIN	1ENS	IONS	IN IN	CHES					a°		Ult. Sta	tic Radial	Approx.
Right Hand	Left Hand	B +.0000 0005		H ±.005	A ±.010	D ±.010	O REF.	E ±.010	K Ref.	J ±.010	F +.010 062	Ball Dia. Ref.	C Min.	Thread UNJF-3B	Misalign.	Radial Clearance In	4340	d Lbs. 17-4 Stainless Steel	Brg.
ASXW-4	ASXG-4	.2500	.375	.337	1.469	.806	.375	.485	.562	.500	.188	.531	.750	5/16-24	5		7,356	6,668	.084
ASXW-5	ASXG-5	.3125	.437	.327	1.625	.900	.401	.547	.625	.562	.250	.593	.875	3/8-24	14		8,895	8,063	.102
ASXW-6	ASXG-6	.3750	.500	.416	1.812	1.025	.471	.610	.687	.625	.250	.687	1.000	7/16-20	9		10,680	9,681	.160
ASXW-7	ASXG-7	.4375	.562	.452	2.000	1.150	.542	.735	.875	.750	.250	.781	1.125	1/2-20	10	.002 Max.	13,697	12,415	.230
ASXW-8	ASXG-8	.5000	.625	.515	2.225	1.337	.612	.860	1.000	.875	.250	.875	1.250	5/8-18	9		22,700	20,576	.340
ASXW-10	ASXG-10	.6250	.750	.577	2.500	1.525	.752	.985	1.125	1.000	.375	1.062	1.375	3/4-16	12		25,254	22,891	.490
ASXW-12	ASXG-12	.7500	.875	.640	2.875	1.775	.892	1.110	1.250	1.125	.375	1.250	1.625	7/8-14	13		33,457	30,327	.740





Aerospace Series - PTFE Lined





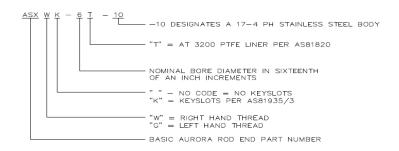
Body - 4340 alloy steel, heat treated, cadmium plated

Race - 17-4 PH stainless steel, heat treated

Ball - 440C stainless steel, heat treated, chrome plated (MFG. option)

Liner - (AT 3200) permanently bonded to race inside diameter, qualified to SAE-AS81820

ROD E	ND NO.					DIN	1ENS	IONS	IN IN	CHES					a°	No Load	Rotational		itic Radial	Axial	Approx.
Right Hand	Left Hand	B +.0000 0005	002	H ±.005	A ±.010	D ±.010	O Ref.	E ±.010	K Ref.	J ±.010	F +.010 062	Ball Dia. Ref.	C Min.	Thread UNJF-3B	Misalign. Angle	Breakwa	y Torque Lbs.	4340 Steel	d Lbs. 17-4 Stainless	Proof Load Lbs.	Brg. Wt. Lbs.
		.0003	.002								.002	itel.			ile:	Min.	Max.	31001	Steel	200	LD3.
ASXW-4T	ASXG-4T	.2500	.375	.337	1.469	.806	.375	.485	.562	.500	.188	.531	.750	5/16-24	5	.5	6	7,356	6,668	1,000	.084
ASXW-5T	ASXG-5T	.3125	.437	.327	1.625	.900	.401	.547	.625	.562	.250	.593	.875	3/8-24	14	1	10	8,895	8,063	1,100	.102
ASXW-6T	ASXG-6T	.3750	.500	.416	1.812	1.025	.471	.610	.687	.625	.250	.687	1.000	7/16-20	9	1	10	10,680	9,681	1,660	.160
ASXW-7T	ASXG-7T	.4375	.562	.452	2.000	1.150	.542	.735	.875	.750	.250	.781	1.125	1/2-20	10	1	10	13,697	12,415	1,850	.230
ASXW-8T	ASXG-8T	.5000	.625	.515	2.250	1.337	.612	.860	1.000	.875	.250	.875	1.250	5/8-18	9	1	10	22,700	20,576	2,040	.340
ASXW-10T	ASXG-10T	.6250	.750	.577	2.500	1.525	.752	.985	1.125	1.000	.375	1.062	1.375	3/4-16	12	1	10	25,254	22,891	2,430	.490
ASXW-12T	ASXG-12T	.7500	.875	.640	2.875	1.775	.892	1.110	1.250	1.125	.375	1.250	1.625	7/8-14	13	1	10	33,457	30,327	2,810	.740

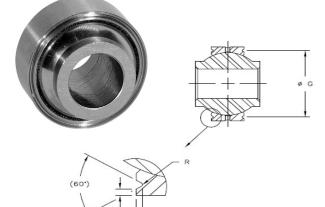


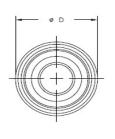


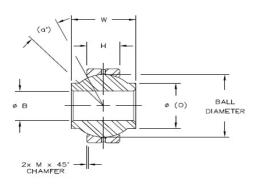


Race - 17-4 PH stainless steel, heat treated

Ball - 440C stainless steel, heat treated, chrome plated (MFG. option)







BEARII	NG NO.			I	DIME	NSIO	NS IN	INCH	ES						RADIAL	
Plain	Grooved	B +.0000 0005	D ±.0000 0005	W +.000 005	H ±.005	M Ref.	O Ref.	P +.000 010	S Min.	G +.000 008		Ball Dia. Ref.	aº Misalign. Angle REF	Radial Clearance In	STATIC LIMIT LOAD CAPACITY Lbs.	APPROX. BEARING WEIGHT Lbs.
HAB-3E-3	HAB-3EG-3	.1900	.5625	.500	.210	.010	.319	.025	.010	.494	.010	.437	13		6,334	.02
HAB-4E	HAB-4EG	.2500	.7400	.593	.255	.010	.390	.025	.010	.674	.010	.593	23		10,564	.04
HAB-5E-4	HAB-5EG-4	.3125	.6875	.625	.255	.010	.418	.025	.010	.629	.010	.593	18		10,564	.03
HAB-6E	HAB-6EG	.3750	.9060	.813	.345	.020	.512	.025	.010	.840	.010	.781	23		18,881	.07
HAB-7E	HAB-7EG	.4375	1.0000	.875	.345	.020	.618	.025	.010	.934	.010	.875	21		21,302	.10
HAB-8E	HAB-8EG	.5000	1.1250	.937	.401	.020	.730	.025	.010	1.059	.010	1.000	19		28,326	.16
HAB-10E	HAB-10EG	.6250	1.3750	1.200	.567	.020	.856	.035	.020	1.279	.015	1.250	19	.002 Max.	49,837	.25
HAB-12E	HAB-12EG	.7500	1.5625	1.280	.620	.030	.970	.035	.020	1.467	.015	1.375	18	.002 IVIAX.	60,013	.32
HAB-14E	HAB-14EG	.8750	1.7500	1.400	.625	.030	1.140	.035	.020	1.654	.015	1.531	17		67,810	.43
HAB-16E	HAB-16EG	1.0000	2.1250	1.875	.835	.030	1.278	.055	.020	2.000	.015	1.875	20		110,530	.83
HAB-18E	HAB-18EG	1.1250	2.3125	1.875	.942	.030	1.400	.055	.020	2.188	.015	2.062	20		136,957	1.10
HAB-20E	HAB-20EG	1.2500	2.5000	1.875	1.005	.030	1.523	.055	.020	2.375	.015	2.250	21		159,756	1.32
HAB-22E	HAB-22EG	1.3750	2.7500	2.125	1.097	.030	1.670	.055	.020	2.625	.015	2.500	22		194,078	1.80
HAB-24E	HAB-24EG	1.5000	3.0000	2.250	1.175	.030	1.800	.055	.020	2.875	.015	2.672	21		222,208	2.22



Corrosion Resistant- PTFE Lined

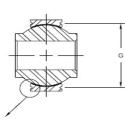


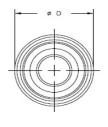
Race - 17-4 PH stainless steel, heat treated

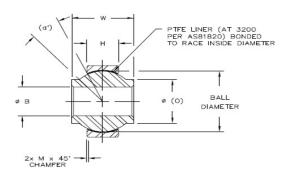
Ball - 440C stainless steel, heat treated, chrome plated (MFG. option)

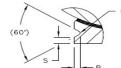
Liner - (AT 3200) Permanently bonded to race inside diameter, qualified to SAE-AS81820









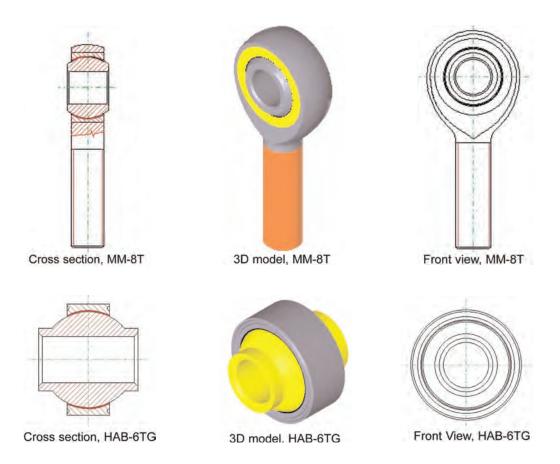


BEARING NO.		DIMENSIONS IN INCHES														RADIAL	
Plain	Grooved	B +.0000 0005	D ±.0000 0005	W +.000 005	H ±.005	M Ref.	O Ref.	P +.000 010	S Min.	G +.000 008	R +.002 005	Ball Dia. Ref.	aº Misalign. Angle REF	NO-LOAD BREAKAWAY TORQUE (IN-LBS)		STATIC LIMIT LOAD CAPACITY Lbs.	APPROX. BEARING WEIGHT Lbs.
														Min.	Max.		
HAB-3ET-3	HAB-3ETG-3	.1900	.5625	.500	.210	.010	.319	.025	.010	.494	.010	.437	13	.25	5	6,334	.02
HAB-4ET	HAB-4ETG	.2500	.7400	.593	.255	.010	.390	.025	.010	.674	.010	.593	23	.25	5	10,564	.04
HAB-5ET-4	HAB-5ETG-4	.3125	.6875	.625	.255	.010	.418	.025	.010	.629	.010	.593	18	1	15	10,564	.03
HAB-6ET	HAB-6ETG	.3750	.9060	.813	.345	.020	.512	.025	.010	.840	.010	.781	23	1	15	18,881	.07
HAB-7ET	HAB-7ETG	.4375	1.0000	.875	.345	.020	.618	.025	.010	.934	.010	.875	21	1	15	21,302	.10
HAB-8ET	HAB-8ETG	.5000	1.1250	.937	.401	.020	.730	.025	.010	1.059	.010	1.000	19	1	15	28,326	.16
HAB-10ET	HAB-10ETG	.6250	1.3750	1.200	.567	.020	.856	.035	.020	1.279	.015	1.250	19	1	15	49,837	.25
HAB-12ET	HAB-12ETG	.7500	1.5625	1.280	.620	.030	.970	.035	.020	1.467	.015	1.375	18	1	15	60,013	.32
HAB-14ET	HAB-14ETG	.8750	1.7500	1.400	.625	.030	1.140	.035	.020	1.654	.015	1.531	17	1	24	67,810	.43
HAB-16ET	HAB-16ETG	1.0000	2.1250	1.875	.835	.030	1.278	.055	.020	2.000	.015	1.875	20	1	24	110,530	.83
HAB-18ET	HAB-18ETG	1.1250	2.3125	1.875	.942	.030	1.400	.055	.020	2.188	.015	2.062	20	1	24	136,957	1.10
HAB-20ET	HAB-20ETG	1.2500	2.5000	1.875	1.005	.030	1.523	.055	.020	2.375	.015	2.250	21	1	24	159,756	1.32
HAB-22ET	HAB-22ETG	1.3750	2.7500	2.125	1.097	.030	1.670	.055	.020	2.625	.015	2.500	22	1	24	194,078	1.80
HAB-24ET	HAB-24ETG	1.5000	3.0000	2.250	1.175	.030	1.800	.055	.020	2.875	.015	2.672	21	1	24	222,208	2.22

THE MOTION-TRANSFER SPECIALISTS



EXCLUSIVE: 2D AND 3D CAD DRAWINGS OF AURORA BEARING ROD END AND SPHERICAL BEARINGS



Aurora Bearing has developed a CAD drawing library of its entire catalog offering of Rod End and Spherical Bearings, including Mil Spec approved parts. These 2D and 3D images are importable into most major CAD and solid modeling packages, and includes both line drawings and 3D models.

Files are accessible at www.aurorabearing.com.

Try us online... where we're more than a website, we're a resource!

The Aurora Bearing website is more than just an Internet location for the Aurora Bearing product catalog. It allows immediate access to:

- exclusive Aurora Bearing CAD drawing library
- technical resources such as industry terms and definitions
- answers to frequently asked technical questions
- reprints of articles regarding rod ends and spherical bearings
- in-depth technical data
- interchange guides for parts used in specialized industries

AEROSPACE – MILITARY – MOTORSPORTS – MARINE TRANSPORTATION – ATTRACTIONS – PACKAGING



Aurora Bearing Company | 901 Aucutt Road | Montgomery, IL 60538 U.S.A.

PHONE: (630) 859-2030 FAX: (630) 859-0971

nurora rodends@aurorabearing.com

This catalog is being provided as a convenience and is for informational purposes only. The Aurora Bearing Company bears no responsibility for the accuracy of the catalog or for that of information presented therein. Contact the Aurora Bearing Company for answers to questions regarding its content.