
# PRODUCT CATALOGUE



Colours & protects your wood in one single layer





## LEGEND



Drying time





Packaging

## CONTENT

RUBIO OFFICES...

RUBIO MONOCOAT	04
	06
	10
PRE-TREATMENT	
Rubio Monocoat Oil Plus 2C	
Rubio Monocoat FR Oil System Rubio Invisible Protector	
MAINTENANCE	
STAINS	
REFRESH & RENOVATE	
DISINFECT	
EXTRA	
EXTERIOR	40
PREPARATION	
PRE-TREATMENT	
PROTECTION	
Rubio Monocoat Hybrid Wood Protector	
Rubio WoodCream	
MAINTENANCE	
Rubio Monocoat Hybrid Wood Protector	
Rubio WoodCream	
INDUSTRY	
PRE-TREATMENT	64
PROTECTION	
Rubio Monocoat Oil UV R2	
Rubio Monocoat Oil UV Topcoat R2	
Rubio Monocoat LED Oil	68
EXTRA	
_	
RUBIO ENVIRONMENT & SAFETY	
RUBIO ACADEMY	74

## Usage

Water resistance





# **RUBIO MONOCOAT**

TECHNOLOGY
INTERIOR.
PREPARATION
PRE-TREATMENT
PROTECTION
Rubio Monocoat Oil Pl
Rubio Monocoat FR Oi
Rubio Invisible Protecto
MAINTENANCE
CLEANING
STAINS.
REFRESH & RENOVATE
DISINFECT
EXTRA
EXTERIOR.
PREPARATION
PRE-TREATMENT.
PROTECTION
Rubio Monocoat Hybri
Rubio WoodCream
MAINTENANCE
Rubio Monocoat Hybri
Rubio WoodCream
INDUSTRY

PRE-TREATMENT\_\_\_\_\_ PROTECTION\_\_\_\_\_ Rubio Monocoat Oil UV Rubio Monocoat Oil UV Rubio Monocoat LED Oi

	12
	14
s 2C.	
System.	24
	28
	34
	42
	48
Wood Protector	
	.52
Wood Protector	
	60
	62
	.66
R2	66
Topcoat R2	67
il	.68
	00



TECHNOLOGY

# THE ULTIMATE WOOD PROTECTION BASED ON MOLECULAR BINDING

Rubio<sup>®</sup> Monocoat is the go-to brand when it comes to the high-quality and environmentally friendly protection of wood. The advanced technology of molecular binding on which Rubio<sup>®</sup> Monocoat is based, makes our oils not only durable but also extremely economical and user-friendly.

**MOLECULAR BINDING** 

The Rubio Monocoat oil adheres - within a couple of minutes - to the upper microns in the wood by a strong molecular binding (no film forming, no saturation). This unique technology has set Rubio Monocoat apart from other wood protection products for many years.

## 

## Varnishes

Saturation

• Multiple layers

- Film forming
- Multiple layers (sanding)
- Unrepairable
- No natural feel





## Rubio Monocoat oil

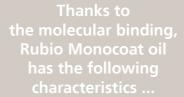
• Molecular binding (no overlaps)

Traditional waxes and oils

• Hard to repair (overlaps)

• Intensive maintenance

- One layer!
- Easy maintenance
- Natural look and feel





## **NO OVERLAPS**

Once all free cellulose fibres are molecularly bonded, surplus product will no longer be accepted by the wood or the bonded Rubio Monocoat layer itself. This is why overlaps or starting marks are avoided.



## **UNIQUE COLOURS**

The unique Rubio Monocoat oil pigment technology allows an intense and deep colouring in one single layer, without compromising the natural look and feel of the wood.

## **ALL WOOD TYPES**

Rubio Monocoat oil can be applied to almost all wood types, furniture as well as floors (solid wood, veneer, MDF, ...).



## **ONE SINGLE LAYER**

Thanks to our technology, the consumption is much lower than for a traditional system. This results in a durable colouring and protection in one single layer. Once the fibres are bonded with the oil, the wood doesn't absorb any surplus product which makes a second layer superfluous.



## **DURABLE PROTECTION**

The molecular binding creates a durable, long lasting protection. To obtain this molecular binding it is very important to respect a reaction time of a few minutes. The better the fibres are bonded, the stronger the protection will be.




## **NATURAL INGREDIENTS**

Rubio Monocoat oil doesn't contain any water or solvents and is based on natural ingredients. This means that the product is very safe to use, but equally safe for your environment.



## **EASY TO MAINTAIN**

Surfaces treated with Rubio Monocoat oil are easy to maintain, and isolated scratches or damaged areas are very easy to repair.



# INTERIOR

PREPARATION
PRE-TREATMENT
PROTECTION
Rubio Monocoat Oil Plus 20
Rubio Monocoat FR Oil Syst
Rubio Invisible Protector.
MAINTENANCE
CLEANING
STAINS
REFRESH & RENOVATE
DISINFECT
EXTRA

	.18
em.	24
	28
	30
	30
	32
	34
	36
	37

# PREPARATION

A good preparation of the surface is crucial for an optimal finish. Rubio Monocoat provides four products that can be used for this purpose.





## Rubio Monocoat Cleaner

Rubio Monocoat Cleaner is a cleaner which - following the sanding and hoovering process - thoroughly cleans the surface preparing it for treatment with Rubio Monocoat oil. This product removes even the smallest dust particles. The perfect start for an impeccable finish.

Rubio Monocoat Cleaner can also be used to clean the used materials after the oil application.

# Rubic



1 LITER = ± 75 - 100 m<sup>2</sup>

15 - 60 MINUTES



MANUAL



## Rubio Monocoat Tannin Primer

Rubio Monocoat Tannin Primer is a preventive treatment for untreated tannic wood, suitable for internal and external (sheltered) use. Rubio Monocoat Tannin Primer prevents and delays the appearance of surface tannin marks. This product is ideal for use on parguet flooring, furniture, worktops and external woodwork, in combination with Rubio Monocoat finishing oils. Rubio Monocoat Tannin Primer is resinand polymer-free, as a result of which the optimal molecular bonding of the Rubio Monocoat oils with the wood remains guaranteed.

Rubio Monocoat Tannin Primer improves the intensity of the coloured Rubio Monocoat oil through better pigment absorption.



## Rubio Monocoat WoodPrep

This product removes residues from sanding dust, minimizes sanding errors and reduces wood type-related tannins and oils.

Rubio Monocoat WoodPrep improves the intensity of the coloured Rubio Monocoat oil through better pigment absorption.

MAXIMUM 10 m<sup>2</sup>/L



**BOTTLE:** 100 ml - 1 L **JERRYCAN:** 5 L - 10 L

# **PRE-TREATMENT (OPTIONAL)**

A fumed or smoked look, a creative pre-colouring... Rubio Monocoat has developed a range of products for the pre-treatment of wood, that allow you to create personalised and unique effects.

As Rubio Monocoat oil is always used for the finish, the molecular binding with the wood remains guaranteed.

## Fumed look shown on oak





## Rubio Monocoat Pre-Aging

Get the look of a reactive stain, without the disadvantages

A new floor with an aged look. It is a flooring trend that is very popular right now. In addition to effectively fuming and smoking wood, there are many reactive products to provide a weathered or aged look to the wood.

Rubio Monocoat Pre-Aging is a high-quality, non-reactive pretreatment that creates the look of reactive stains, but without the drawbacks. Rubio Monocoat Pre-Aging is available in 10 standard colours, ranging from a lighter to a darker smoked look, including the warm, green/brown undertones that are so popular. All colours can be mixed with each other, so that the client can get exactly what he wants.



## The unique characteristics

- > Non-reactive water-based pre-treatment
- > 10 standard shades
- > Stable colour that is easy to reproduce
- » Excellent stain resistance after treatment with our Rubio Monocoat oil
- Deep colouring with subtle accents
- Applicable to virtually all wood types
- > Also colours the hard parts of the wood and the sapwood
- No overlaps

This product is a pre-treatment and does not protect the wood. It has to be combined with one of our Rubio finishing products for maximum protection.



## Authentic Amonia look shown on oak





AUTHENTIC #1

AUTHENTIC #3





AUTHENTIC #4

## Smoked look shown on oak



SMOKE INTENSE

The colours shown are for reference only and are not binding. Consult the technical data sheet before using our products.





AUTHENTIC #5



AUTHENTIC #6



The colours can be mixed to get the exact

pre-aged tone the customer has in mind.



## Rubio Monocoat Precolor Easy

Create unique effects and contrasts by precolouring your items using Rubio Monocoat Precolor Easy. Our Rubio Monocoat Precolor Easy is available in 14 different colours, but they can be mixed with each other to obtain endless precolours.

The Rubio Monocoat Precolor Easy is a pre-treatment and should be used in combination with a finishing coat of Rubio Monocoat oil. This unlocks even more colour combinations and unlimited creative options. Rubio Monocoat Precolor Easy is easy to apply and yields consistent results.



## 1 - 3 HOURS

Ē

BOTTLE: 100 ml

**CAN:** 1 L - 2,5 L - 5 L

1 LITER = 15 - 20 m<sup>2</sup>

> This product is a pre-treatment and does not protect the wood. It has to be combined with one of our Rubio Monocoat finishing products for maximum protection.









The colours shown are for reference Consult the technical data sheet be

e only and are not binding. efore using our products.	

## PROTECTION

Colouring and protecting is done with Rubio Monocoat Oil Plus 2C or the fire-retardant Rubio Monocoat FR Oil System. These oils are available in 40 colours that enrich the natural look & feel of the wood. To meet the demand for a transparent finish that also offers the trusted protection of Rubio Monocoat, Rubio Invisible Protector has been added to the product line.

Rubio Monocoat LED Oil completes the picture. This hardwax oil combines the unique characteristics of Rubio Monocoat oil with the advantages of LED drying technologies.

## > PROTECTING AND COLOURING IN ONE SINGLE LAYER



**Rubio Monocoat Oil Plus 2C** the ideal partner for all your projects!

## The certificates



#### Indoor Air Comfort Gold

Meets the following VOC standards: AgBB/ABG · A+ · M1 Belgian VOC regulation · CDPH Section 01350 · EMICODE EC1 Plus · LEED v4 Worldwide · BREEAM International BREEAM Norway · Byggvarubedömningen (BvB) Section 6. Emissions in indoor environment · GreenTag Australia Danish Indoor Climate label (except odour testing) · WELL Building · LEED outside North America

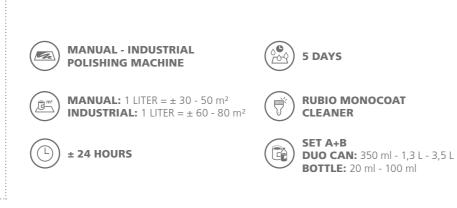




## Rubio Monocoat Oil Plus 2C

The newest generation of oils!

Rubio Monocoat Oil Plus 2C is a next-generation product that colours and protects your wood in one single layer. The combination of the oil (A) and the accelerator (B) ensures a quick dry, quick cure and superior protection.




## The unique characteristics

- Colours and protects in 1 layer
- > 40 standard colours
- > Enhances the natural look and feel of the wood
- > Environmentally friendly: 0% VOC!
- > Does not contain any water or solvents
- > Easy to maintain
- > No overlaps or starting marks
- > Minimal use: 30 50 m<sup>2</sup>/L
- > Can be applied to almost all wood types, furniture as well as floors
- Very wear-resistant
- > Water- and heat-resistant, ideal for kitchens and bathrooms
- > Very fast curing: 80% in 2 days
- » A short 'dry' maintenance period: after 5 days, the surface can be cleaned with water and soap

## Application in 3 easy steps

**PREPARATION:** Untreated wood: sand according to the rules. Vacuum clean thoroughly, remove any remaining dust with Rubio Monocoat Cleaner. Let the surface dry. Carefully mix and stir the 2 components.







WARNING SPONTANEOUS COMBUSTION

Linseed oil is a natural product and not subject to spontaneous combustion. However, oil on a cloth does entails a fire risk. The oxidation of the oil leads to heat accumulation, that can result in spontaneous combustion. Therefore, the cloths must be soaked in water before disposal.



#### Step 1

Apply a small amount of Rubio Monocoat Oil Plus 2C and spread it out with a cloth, a brush or polisher with a thin beige pad.

Treat one zone of 5 - 10 m<sup>2</sup> at a time.

## Step 2

Leave to react for a couple of minutes.



#### Step 3

Remove all excess oil with a non-fluffy cloth or polisher with a thin white pad within 15 minutes per zone. The surface should feel hand-dry after removal of the excess product.

In a well ventilated room, the surface can be used 24 - 36 hours after the application.



## Colours shown on oak

Rubio Monocoat Oil Plus 2C is available in 40 different colours. The wood is coloured and protected in one single layer without compromising the natural feel and look. The colours can also be mixed.





# WANT TO FIND THE PERFECT COLOUR FOR YOUR NEXT PROJECT?

Combine an extensive range of colours in different settings.

- $\checkmark$ A range of more than 40 interior colours
  - Realistic settings

Different types of wood processings to experiment with



Test the configurator!





## Rubio Monocoat, King of Colours

Rubio Monocoat has been the king of colours on wood since 2005. Rubio Monocoat Oil Plus 2C is available in 40 different colours that enhance the natural look & feel of the wood. With 14 optional pre-colours and the possibility to mix these with one another, we can safely state that the sky is the limit when it comes to choosing a colour. At Rubio Monocoat we like to respond to the latest wood trends. We therefore occasionally add several trend colours to our extensive standard colour range. If necessary, we even develop colours tailored to your project. Rubio Monocoat is therefore the ideal partner for the project market!

## Here's a grasp of what's possible - shown on oak





## **> FIRE-RETARDANT OIL SYSTEM**



## Rubio Monocoat FR Oil System

One of a kind fire-retardant oil system class Bfl-s1

Rubio Moncocoat FR Oil System is the first flame-retardant oil system in the world that can present a Bfl-s1 certification on oak (5 mm top layer). Rubio Monocoat FR Oil System obtained a Cfl-s1 certificate with a 2.5 mm oak top layer.

The system combines a pre-treatment with the fire-retardant Rubio Monocoat FR Base and a finish with Rubio Monocoat FR Oil 2C.



## The certificates



## What makes this fire-retardant system so unique?

## > Oil, no film forming

The Rubio Monocoat FR Oil System is based on our well-known molecular binding technology. This entails that the Rubio Monocoat FR Oil forms a molecular bond with the wood's surface microns. This results in a durable protection without a build-up of layers.

#### > No salts

Research has shown that the content of salts can seriously limit the efficacy of flame retardant products. In contrast to many flame retardant systems, Rubio Monocoat FR Oil System does not contain any salts. This increases the durability of the system.

#### > Limiting the development of smoke

One of the focusses during the creation of the Rubio Monocoat FR Oil System was the limitation of smoke development. Statistics have proven that smoke dramatically reduces the chances of saving people caught up in a fire situation. Our system's smoke production achieved an s1 classification for smoke formation. This is a clear indication that our system is also safer in this area.

## The unique characteristics

- > No build-up of layers, no saturation
- > No solvents or water, 0% VOC
- Optimal performance: low consumption
- > Available in all standard interior Rubio Monocoat-colours
- > Manual and industrial application
- Recommended partner for the project market!

Certificate Bfl-s1 and Cfl-s1 tested according to the standard EN 13501-1, EN ISO 11925-2 and EN ISO 9239-1.



WARNING SPONTANEOUS COMBUSTION Linseed oil is a natural product and not subject to spontaneous combustion. However, oil on a cloth does entails a fire risk. The oxidation of the oil leads to heat accumulation, that can result in spontaneous combustion. Therefore, the cloths must be soaked in water before disposal. Given the specialized character of the Rubio Monocoat FR Oil System, each project is supervised individually. Contact our services for advice.

Rubio Monocoat FR Oil System is a system, **neither product** can be used alone. If the oil is used alone, without the primer, the certificate does not apply.

## Rubio Monocoat FR Base

**MANUAL - INDUSTRIAL** POLISHING MACHINE

IN ACCORDANCE WITH THE STANDARD 35 g/m<sup>2</sup> ± 5 (= ca. 25 m<sup>2</sup>/L)



Ē CAN: 1 L - 5 L

## Rubio Monocoat FR Oil 2C

**MANUAL - INDUSTRIAL** 5 DAYS POLISHING MACHINE

IN ACCORDANCE WITH THE STANDARD  $16 \text{ g/m}^2 \pm 2 (= \text{ca. } 50 \text{ m}^2/\text{L})$ 



**RUBIO MONOCOAT** CLEANER

SET A+B Ē **DUO CAN:** 1.3 L - 3.5 L



R

A



0



## **> TRANSPARENT FINISH, DURABLE PROTECTION**



## Rubio Invisible Protector

## For a 100% invisible protection

Rubio Invisible Protector is a wood protection that preserves the natural look of wood, based on a high-quality plant-based emulsion. The original surface gets a durable protection with an invisible finish. You can use Rubio Invisible Protector on almost all wood types and it also preserves the natural look and feel of darker wood types. Rubio Invisible Protector is based on a revolutionary plant-based resin.



## Unique characteristics

#### > 100 % invisible look

- > Based on a plant-based resin and water
- I component
- > Low consumption: 12 14,5 m<sup>2</sup>/L per layer
- > Excellent wear and UV resistance (non-yellowing)
- > Superior resistance to burnishing/polishing (mar resistance)
- > Suitable for almost all indoor wooden surfaces including dark wood species
- > Easy to apply on brushed and sanded wood
- > Natural look and feel of wood are preserved
- **>** Transparent finish
- Limited chance for overlaps or roller marks
- > Can be used on top of Rubio Monocoat Pre-Aging without changing the colour
- > VOC 2010 compliant

TIP

> To achieve the best results, Rubio Invisible Protector must be applied immediately after sanding.

> Rubio Invisible Protector is not compatible with Rubio Monocoat Tannin Primer, Rubio Monocoat WoodPrep, Rubio Monocoat Smoke, Rubio Monocoat Fumed and Rubio Monocoat Precolor Easy



## Rubio Surface Cleaner Multifunctional cleaner for varnished surfaces

Rubio Surface Cleaner is a multifunctional all-purpose cleaner for all wooden floors, furniture and worktops that have been varnished. An extension of this cleaner is that it is also suitable for synthetic floors like LVT, laminate, and ceramic. An additional plus is that when used in the kitchen, it will not damage the stove, wall tiles, glass of the microwave / oven etc.

Rubio Surface Cleaner Refill is the refillable product for Rubio Surface Cleaner, available in a 5 L jerrycan.







BOTTLE: 100 ml ECOSPRAY: 750 ml JERRYCAN: 5 L

## MAINTENANCE

Rubio Monocoat products ensure lasting protection and maintenance of your wood. Rubio Monocoat offers a wide range of maintenance products to keep oiled surfaces in top condition.

## > CLEANING



## Rubio Monocoat Universal Soap

Rubio Monocoat Universal Soap is a maintenance soap intended for the regular cleaning of oil finished, wooden surfaces. The soap thoroughly removes any dirt and grease while maintaining the matte, natural look of the wood.

Rubio Monocoat Universal Soap is very concentrated and hence very economical.

**MANUAL - INDUSTRIAL** 





# Rubio Monocoat Surface Care

MAX. 50 TO 100 ml/10 L WATER

Rubio Monocoat Surface Care is the handy, ready-to-use version of Rubio Monocoat Universal Soap.

Rubio Monocoat Surface Care is suitable for fast cleaning of small floor surfaces and local spots on wooden floors, coffee tables, counter tops,...

MANUAL - INDUSTRIAL



#### TIP

- > Clean maximum once a week with Rubio Monocoat Universal Soap or Rubio Monocoat Surface Care. Cleaning too often or with too much Rubio Monocoat Universal Soap or Rubio Monocoat Surface Care may leave a thin layer on the surface, which dirt and dust may adhere to.
- > Do not leave any water on the surface, a damp-clean is sufficient. Do not walk on the floor until it is completely dry.
- > The best working method is with two buckets: one with the soap mixture and one with clean water to rinse the dirt out of the mop.



Is permissible after a drying time of 24 to 36 hours

## How do I continue to keep my wooden surface clean?



May be done frequently

#### Legend







Rubio Monocoat Universal Soap or Rubio Monocoat Surface Care

## > STAINS

Although many stains can be removed with Rubio Monocoat Universal Soap and Rubio Monocoat Surface Care, Rubio Monocoat also developed a number of specific stain removers. Stubborn lime stains can be handled effectively with Rubio Monocoat Limespot Remover, grease stains with Rubio Monocoat Grease Remover and black/tannin stains with Rubio Monocoat Tannin Remover. If the stain has penetrated the wood too deeply, the spot can be sanded and re-oiled.







## Rubio Monocoat Grease Remover

- > Grease stains
- e.g. olive oil, frying oil, crisps, oil, etc.
- > Also: heel marks and floor polish







## Rubio Monocoat Limespot Remover

> Lime stains and other alkaline stains e.g. urine, fertilizers, rust stains, radiator water, etc.

> Also: white rings



# 30 MIN.

	BOTTLE: 100 ml
	ECOSPRAY: 500 ml

**BOTTLE:** 100 ml

ECOSPRAY: 500 ml

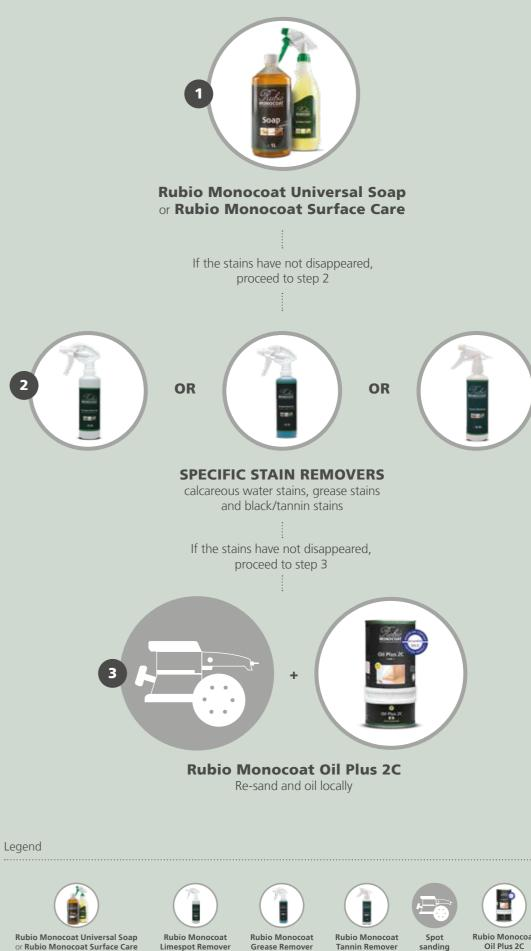
## Rubio Monocoat Tannin Remover

- »Black/tannin stains e.g. rings/stains from cans, flower pots, etc.
- > Also: After water damage on parquet - In case of efflorescence on exterior wood (on the bottom of gates, doors, on walls)





- > After a treatment with Rubio Monocoat Limespot Remover, Rubio Monocoat Grease Remover or Rubio Monocoat Tannin Remover, you may need to apply some oil in the original colour on the spot.
- > If the surface becomes too stain-sensitive, maintain with Rubio Monocoat Oil Plus 2C (in the original colour applied) to repair both colour and protection.



## **HOW TO HANDLE STAINS?**



Rubio Monocoa Oil Plus 2C

## > REFRESH & RENOVATE



## Rubio Monocoat Refresh Eco

Refresh your wood in an instant

Rubio Monocoat Refresh Eco is a ready-to-use sprayable product that refreshes and restores all wooden surfaces that have been treated with oil. Depending on wear and tear, Rubio Monocoat Refresh Eco can be applied several times a year at certain areas. This may be necessary if the surface feels dry.



NOTA

Rubio Monocoat Refresh Eco is not pigmented.

To restore the colour, use Rubio Monocoat Oil Plus 2C in the colour with which the surface area was treated.





Repair colour and protection of your wood

Freshening up

your wood

Legend





Rubio Monocoat Universal Soap or Rubio Monocoat Surface Care

Rubio Monocoat Refresh Eco











## > **DISINFECT**

36



## Rubio Monocoat Disinfectant Spray

Rubio Monocoat Disinfectant Spray disinfects all surfaces treated with Rubio Monocoat oil, without harming the protection. colourless and quick drying alcohol-based spray for disinfecting wooden surfaces treated with Rubio Monocoat oil.

#### MANUAL





## Rubio Monocoat **Universal Maintenance Oil**

Rubio Monocoat Universal Maintenance Oil is available in the following colours: Pure, White and Black. The colour can be selected to reflect the look of the surface which will be treated.



# > Universal use

## > Extra protection

hotels etc.

## Adds shine



## ΝΟΤΑ

WARNING

SPONTANEOUS COMBUSTION

soaked in water before disposal.

Linseed oil is a natural product and not subject to spontaneous combustion. However,

oil on a cloth does entails a fire risk. The oxidation of the oil leads to heat accu-

mulation, that can result in spontaneous combustion. Therefore, the cloths must be

Maintenance with the Rubio Monocoat Oil Plus 2C in its original colour should be done when the treated surface starts to show too much wear and tear or if the colour needs to be repaired.



## Universal maintenance oil, a unique product

Rubio Monocoat Universal Maintenance Oil is a maintenance product to refresh wood that has been treated with Rubio Monocoat Oil, as well as to upgrade surfaces finished with other oils.

## What makes Rubio Monocoat Universal Maintenance Oil so unique?

Rubio Monocoat Universal Maintenance Oil can be used to maintain all oil finished surfaces. This oil can even be used to treat varnished surfaces which are starting to form micro-cracks.

Rubio Monocoat Universal Maintenance Oil will not only refresh a surface; it will also increase the surface's fluid-resistance. This makes the oil extremely suited for 'high traffic' zones which require extra protection, such as surfaces in public spaces, offices, restaurants,

For people who prefer a slightly lusher finish, Rubio Monocoat Universal Maintenance Oil gives the treated surface a soft, satin shine.







# EXTERIOR

## PREPARATION

Exterior wood is exposed to excessive dirt and deposits. It is crucial to thoroughly clean the surface before treating it with Rubio Monocoat oil.



## Rubio Monocoat Exterior Wood Cleaner

## Efficient cleaning of exterior wood

Rubio Monocoat Exterior Wood Cleaner is a product for the cleaning of wooden patios, fences, exterior doors, carports,... The product removes grey discolouration, green deposits and dirt. Rubio Monocoat Exterior Wood Cleaner can be applied on all types of wood.



New, weathered as well as treated wood must always be cleaned with Rubio Monocoat Exterior Wood Cleaner before an application with one of our exterior oils.


## Advantages

## > New wood

Grease that by nature appears in certain types of wood is removed. The pores are opened, which provides more even results.

## > Weathered and treated wood

The treatment will degrease and restore the wood. This results in a far more equal colour, which enables better management of the end result.





# **PRE-TREATMENT (OPTIONAL)**

In the contemporary architecture, the outdoors becomes more important every year. With Rubio Monocoat Hybrid Wood Protector (HWP), Rubio Monocoat contributes to that trend with a decorative and durable treatment for exterior wood. And to further intensify the colouring, we recently added Rubio Monocoat Sunprimer HWP to the exterior range.



## Rubio Monocoat Sunprimer HWP

## For a more intense colour on vertical wood

Rubio Monocoat Sunprimer HWP is a water-based primer which limits the effects of UV light and which can be used as an optional primer when applying a finishing coat of Rubio Monocoat Hybrid Wood Protector on vertical wood.

Rubio Monocoat Sunprimer HWP - which is always applied in the same colour as Rubio Monocoat Hybrid Wood Protector - guarantees the deep penetration of colour pigments thanks to nanotechnology. This will result in an intense colour.



## The unique characteristics

Ready for use

> Retains the natural look of the wood
> Provides a deep and intense colour for vertical wood
> Provides better cover and a more uniform effect
> 20 unique colours

This product is a pre-treatment and **has to be combined with** our Rubio Monocoat Hybrid Wood Protector.





• Always clean the wood using Rubio Monocoat Exterior Wood Cleaner before applying Rubio Monocoat Sunprimer HWP. This will significantly increase the finish's durability.

> Always use the same colour of Rubio Monocoat Sunprimer HWP and Rubio Monocoat Hybrid Wood Protector.

• When using Rubio Monocoat Sunprimer HWP, adding 10% Rubio Monocoat Accelerator to Rubio Monocoat Hybrid Wood Protector is obligatory.







#### TIP

The pigment in the various Rubio Monocoat Hybrid Wood Protector colours contributes to the protection of the wood from greying. **PLEASE NOTE:** The colour PURE is not pigmented, however, which will cause the natural greying to occur faster.



For finishing exterior walls, garden sheds and gates, wood is being used more and more, often combined with other materials. The wood can be protected in various ways, depending on the desired result. Rubio Monocoat has had the Rubio Monocoat Hybrid Wood Protector in its assortment with great success for years. It is a high-guality oil that protects and colours the exterior wood in one coat. It is available in 20 colours.

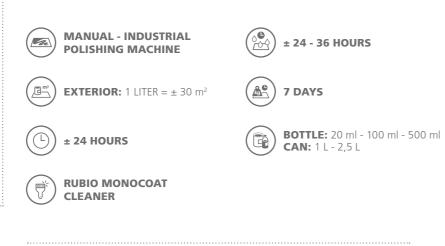
## > PROTECTING AND COLOURING IN ONE SINGLE LAYER



Rubio Monocoat Hybrid Wood Protector, a qualitative and highly rated all-rounder!

## Rubio Monocoat Hybrid Wood Protector

Rubio Monocoat Hybrid Wood Protector is a genuine 'monocoat', suitable for colouring and protecting all exterior wood in one single layer. The easy application and maintenance makes this oil an exceptionally user-friendly product.



The certificates





## The unique characteristics

- > Based on Rubio Monocoat technology using integrated UV stabilizer
- > Easy to apply: no overlaps, fast-drying
- > Economical: 1-layer application, minimum consumption
- > Eco-friendly: no solvents, water or Volatile Organic Compounds (VOCs)
- > Universal: suitable for almost all types of wood, outside
- Aesthetic: 12 contemporary wood colours and 8 trendy pop colours!



Linseed oil is a natural product and not subject to spontaneous combustion. However, oil on a cloth does entails a fire risk. The oxidation of the oil leads to heat accumulation, that can result in spontaneous combustion. Therefore, the cloths must be soaked in water before disposal.

## Application in 3 easy steps

## PREPARATION

- > Wet the wood.
- > Clean the surface with a medium hard nylon brush and Rubio Monocoat Exterior Wood Cleaner.
- > Rinse thoroughly until all foam has dissappeared.

NB: This cleaning process must be carried out on old and new wood.




Apply the oil.

Let the oil react with the surface for 5-10 minutes.



INDUSTRIAL APPLICATION Adding 10% Rubio Monocoat Accelerator - Comp. B to the Rubio Monocoat Hybrid Wood Protector is obligatory.





Remove excess product.

Rubio Monocoat Hybrid Wood Protector is available in 12 traditional colours and 8 trendy POP colours. The colours can also be mixed.

## Traditional colours shown on pine



## Trendy POP colours shown on pine




The colours shown are for reference only and are not binding. Consult the technical data sheet before using our products.



TIP

The pigment in the various Rubio Monocoat Hybrid Wood Protector colours contributes to the protection of the wood from greying. **PLEASE NOTE:** The colour PURE is not pigmented, however, which will cause the natural greying to occur faster.



## MAINTENANCE

## > CLEANING



## Rubio Monocoat Exterior Soap

Rubio Monocoat Exterior Soap is a soap with a cleaning and nourishing action. This product is used for the interim cleaning of external wooden surfaces which have been treated with a product from the Rubio Monocoat exterior assortment.

MANUAL	WATER
1 LITER / 3 LITER WATER	BOTTLE: 100 ml - 1 L JERRYCAN: 5 L
(L) ± 30 MIN.	

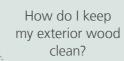


## Rubio Monocoat Exterior Soap Ecospray

Rubio Monocoat Exterior Soap Ecospray is the handy, ready-to-use version of Rubio Monocoat Exterior Soap. This spray is suitable for cleaning smaller surfaces and can be refilled with Rubio Monocoat Exterior Soap.



ECOSPRAY: 500 ml










53

## > REFRESH & RENOVATE

Refreshing the colour and protection of wood treated with Rubio Monocoat Hybrid Wood Protector is done with the same product, in the same colour you originally selected. You don't need to sand before applying it. Clean the surface you wish to freshen up using either water or - in the event of moss growth - Rubio Monocoat Exterior Wood Cleaner.

The frequency of maintenance of vertical wood can differ from project to project. Depending on the wood type, the colour of the oil and the location, maintenance will be required sooner for some than for others. Patios should have maintenance every year.



# **MY PATIO/WOOD** HAS MOSS GROWTH 1 3 WHEN? Patios annually

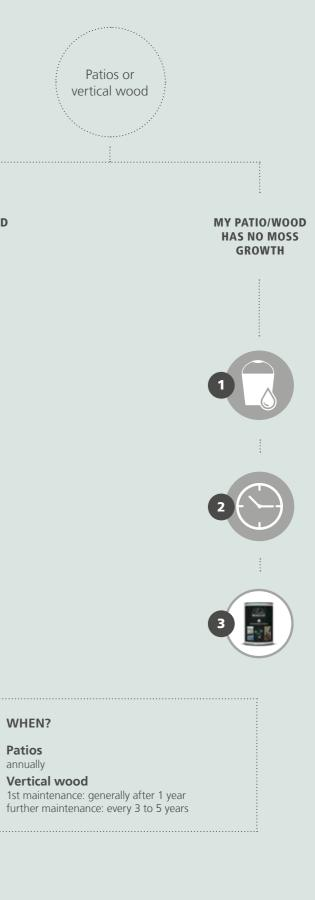
Legend

Rubio Monocoat Exterior Wood Cleaner



Vertical wood

Patios or vertical wood





Rubio Monocoat Hybrid Wood Protector



Clean with wate

# PROTECTION

Outdoors, it's vital to treat wooden surfaces with the right product. After all, you want the wood to look good for a long time. Rubio WoodCream is based on hydrophobic technology especially developed for maximum wood protection. Its unique and active self-cleaning formula intensely nourishes the wood, preserves the breathable structure, and makes it water-repellent. And the beauty of it all: the wax cream comes in a wide range of colours and brushes smoothly. A joy to work with and a feast for the eyes!



Rubio WoodCream, gives your vertical exterior wood an instant colour with maximum protection!

## Rubio WoodCream

## Protecting the natural beauty of wood

Rubio WoodCream is a breathable hydrophobic wax-based cream that colours and protects wood and makes it water-repellent. The hydrophobic Rubio WoodCream technology in combination with its unique cream structure offers both on product as on application level important benefits. This moisture-regulating cream provides a water-repellent and self-cleaning wood protection. The long contact technology ensures a perfect absorption of the cream into the wood's pores, without covering them, thus ensuring the wood's natural moisture balance and structure.

Rubio WoodCream gives wood surfaces a semi-transparent, aged, or covering look and is available in 3 colour collections: The Grey Collection, The Traditional Collection, and The Scandinavian Collection. A transparent version (#0) is also available in order to create a noncoloured effect. While this version has no UV-filter it allows the wood to age naturally, but it still protects the wood and makes it waterrepellent. This transparent version will also protect already aged wood.

Depending on the chosen colour, wood type and orientation of the vertical wood, the colour will last between 5 to 10 years. After about 5 years, the pearl effect (water-beading) will gradually diminish.

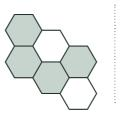
MANUAL - INDUSTRIAL	the pearl effect will appear
ر <u>الم</u> ± 12-20 m²/L	WATER
L ± 12 HOURS	CAN: 100 ml - 1 L - 2,5 L - 5 L - 20 L

## The unique characteristics

> Wax-based cream
 > Nourishing
 > Breathable
 > Water-repellent
 > Self-cleaning

## Innovative technology with unique benefits

The hydrophobic Rubio WoodCream technology in combination with its unique cream structure offers both on product as on application level important benefits.



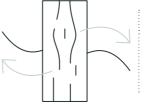
## WAX-BASED CREAM

The **cream structure** of Rubio WoodCream not only guarantees **ease of application**, but it also ensures a long contact time with the wood. This gives the wood time to optimally absorb Rubio WoodCream, without covering the wood pores. Rubio WoodCream can be applied in one layer, or for a more covering result, in several layers, without changing these unique properties. The unique structure also guarantees **very low consumption**.



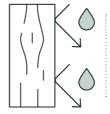
#### NOURISHING

Rubio WoodCream not only colours and protects the wood, but also nourishes it. The cream penetrates deep into the wood and ensures that the surface remains **vapour permeable**. The cream **doesn't contain fillers** and doesn't form a sealing layer on the wood as other paint products and lacquers do. Rubio WoodCream **will not flake off** and therefore guarantees a **much longer lifespan** of the wood.



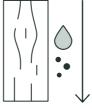
### BREATHABLE

Wood must be able to breathe to maintain its beauty. Our hydrophobic cream ensures that the **wood pores remain open** and **moisture regulation is retained**. As a result, water is repelled, and air and water vapour can still pass through. The **natural look & feel** of the wood is also preserved.



## WATER-REPELLENT

The capillary force of the wood fibres, the force that attracts water, is converted into a waterrepellent force because of the hydrophobic character of Rubio WoodCream. This results in a **long-lasting pearl effect** which gives the wood a **very durable protection** against extreme weather conditions.



## SELF-CLEANING

The pearl effect provides **100% protection against water**, and at the same time creates a self-cleaning effect. Water droplets slide off the wood, removing dirt particles from the surface. The water-repellent and self-cleaning effect **reduces the risk of micro-organism growth** (algae, molds, fungi) and prevents frost damage.

## TIPS

- > Avoid direct sunlight on the surface.
- In case of high temperatures (> 30°C) or when there is no shadow, we recommend diluting Rubio WoodCream with Rubio WoodCream Softener in order to make the product easier to apply and to allow it to dry less quickly.
- On rough and very absorbent wood surfaces, we recommend diluting Rubio WoodCream with Rubio WoodCream Softener so you can easily apply Rubio WoodCream on the surface. For a more covering effect you can apply a second layer.

## The Grey Collection on pine




TIPS
 Create an instant aged look by adding Rubio WoodCream Softener to one of the colours from this Grey colour collection.

• A transparent version (#0) is also available in order to create a **non-coloured effect**. While this version has no UV-filter, Transparent (#0) allows the wood to age naturally, but it still protects the wood and makes it water-repellent. Apply it undiluted.


## The Traditional Collection on pine



## The Scandinavian Collection on pine



The colours shown are for reference only and are not binding. Consult the technical data sheet before using our products.



## IS YOUR WOOD SUFFERING FROM DIRT AND GREEN DEPOSITS, FADING OF COLORS OR DIMINISHING PEARL EFFECT?



VOC

MAINTENANCE

## Rubio WoodCream Softener

Accompanies Rubio WoodCream for colour effects and maintenance solutions

### > For maintenance solutions

Rubio WoodCream Softener is the perfect Rubio WoodCream partner for maintenance solutions on wooden surfaces treated with Rubio WoodCream. This combination is ideally applied after an annual visual check just after the winter season.

## > For colour effects

Rubio WoodCream Softener can also be used to create different colour effects. This way you can decrease the colour intensity of the existing Rubio WoodCream colours to achieve a more transparent effect. Rubio WoodCream Softener also offers the solution for fans of an instant aged look: mix one of the colours from the Grey Collection with Rubio WoodCream Softener.

BOTTLE: 100 ml - 1 L

JERRYCAN: 5 L

Ē

Rubio WoodCream Softener must always be used in combination with Rubio WoodCream. Do not use Rubio WoodCream Softener on a standalone basis.

	MANUAL
	WATER

**USE 9 PARTS RUBIO WOODCREAM** TO 1 PART RUBIO WOODCREAM SOFTENER

## The unique characteristics

## >0% VOC

> Reduces the solid content without changing the viscosity > Elongation of the drying time

- > Easier to work with in hot conditions
- Reduces the risk of overlaps
- > Easier spreadability on rough and absorbent substrate

» Reduces layer build-up when renovating and refreshing Rubio WoodCream and when Rubio WoodCream is applied in 2 layers

## ATTENTION

Adding Rubio WoodCream Softener reduces the UV resistance of the product. This can cause premature discolouration. This discolouration effect depends on the amount of Rubio WoodCream Softener added.



**CLEAN THE WOOD** 



Mix, stir and dilute Rubio WoodCream with Rubio WoodCream Softener

in a ratio from 9 parts Rubio WoodCream and 1 part Rubio WoodCream Softener



Apply the mixture Spread out the product in one go, carefully and evenly, in the direction of

Legend





Clean the wood with a mixture of 10% Rubio Monocoat Exterior Wood Cleaner and water. Consult the technical datasheet before use

the wood fibre. Work in zones of 3 to 4 boards. It's best to work wet in wet.



Rubio WoodCream



Rubio Monocoat



# INDUSTRY

coat R2	
	68

# **PRE-TREATMENT (OPTIONAL)**

For the realisation of personalised projects on industrial finishing lines, Rubio Monocoat has developed the industrial pre-colouring Rubio Monocoat Nano Industrial. As Rubio Monocoat oil is always used for the finish, the molecular bonding with the wood remains guaranteed.

## **> INDUSTRIAL PRE-COLOURING**

64



Nano Industrial, industrial pre-colouring based on nanotechnology!

## Rubio Monocoat Nano Industrial

## Pre-colouring

Rubio Monocoat Nano Industrial is a product for the creative precolouring of wood with an industrial line. The product does not react with the tannic acid in the wood and camouflages the sapwood.



## The unique characteristics

> Fast-drying: very suitable for industrial applications > User-friendly: releases no toxic or irritating vapours > Available in 9 different shades:

> **Smoke**: smoked effect Fumed: weathered effect **Colours**: contrasting or complementary colour effects These colours can be inter-mixed

> The shades can be made lighter by using Rubio Monocoat Nano Industrial Dilution Medium > We can assist you with custom-made colours

This product is a pre-treatment and does not protect the wood. It has to be combined with one of our Rubio Monocoat finishing products for maximum protection.



## Colours shown on oak







**BROWN TEAK** 

CAMEL



FUMED INTENSE

The colours shown are for reference only and are not binding. Consult the technical data sheet before using our products.



SMOKE





FUMED LIGHT

NATURAL OAK



BLACK



You can colour and protect industrially with Rubio Monocoat Oil UV R2, a UV-catalysed finishing oil based on our familiar technology. An extra protection layer of Rubio Monocoat Oil UV Topcoat R2 guarantees a resistant and durable result.

## **> INDUSTRIAL FINISHES**



## Rubio Monocoat Oil UV R2 UV-catalysed finishing oil

Rubio Monocoat Oil UV R2 is a UV-catalysed, oxidative oil that undergoes a molecular reaction with the top microns of the wood. By means of this technology, the wood is coloured and protected in one single layer.

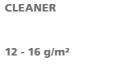
INDUSTRIAL

#### **IMMEDIATELY AFTER** UV-DRYING

**CAN:** 1 kg - 5 kg









# Extra protective layer

increases the sheen.



## IMME UV-DR

CAN:

## The uniqu

- Excellent vie
- Low energy
- > Retains the
- » Non-water-
- » Eco-friendly
- Can be was
- > Complies w



## The unique characteristics

- Colours and protects wood in a single layer
- » Minimal consumption/economical application: 12 16 g/m<sup>2</sup>
- > Available in 40 standard interior colours
- Low energy consumption
- > Can be reconditioned with Rubio Monocoat Oil Plus 2C
- Non-water-based
- Controls moisture
- > Durable and long-lasting protection!



 $(\mathbf{G})$ 

SPONTANEOUS COMBUSTION

Linseed oil is a natural product and not subject to spontaneous combustion. However, oil on a cloth does entails a fire risk. The oxidation of the oil leads to heat accumulation, that can result in spontaneous combustion. Therefore, the cloths must be soaked in water before disposal.

# Rubio Monocoat Oil UV Topcoat R2

Rubio Monocoat Oil UV Topcoat R2 is applied as an extra protective layer over the Rubio Monocoat Oil UV R2. It intensifies the colour of the Rubio Monocoat Oil UV R2 and when brushed prior to drying,

TRIAL		RUBIO MONOCOAT CLEANER
DIATELY AFTER YING		4 - 7 g/m²
1 kg - 5 kg		
e characteristics eld 4 - 7 g/m <sup>2</sup> consumption natural look of the wood based v, based on vegetable oils shed off your hands with rith the VOC EU 2010 Dire	soap ai	nd water

## SPONTANEOUS COMBUSTION

Linseed oil is a natural product and not subject to spontaneous combustion. However, oil on a cloth does entails a fire risk. The oxidation of the oil leads to heat accumulation, that can result in spontaneous combustion. Therefore, the cloths must be soaked in water before disposal.

## **RUBIO LED-CURING SOLUTIONS**

At Rubio Monocoat we like to set trends and we dare to stick our necks out for things we believe in. When we launched our first oil in 2005, we resolutely decided to develop a product that is safe for the user and his environment. Rubio Monocoat Oil contains no (0%!) VOC or water and is based on vegetable oil. The introduction of LED technology in our range therefore fits in perfectly with environmentally conscious business practices, which is very important to us.



Rubio Monocoat LED Oil, based on our signature technology of molecular binding!

# Rubio Monocoat LED Oil

## LED's cure it in one layer

Rubio Monocoat LED Oil is a high-quality hardwax oil, which, just like every Rubio Monocoat Oil, is based on our signature technology of molecular binding. The combination of durability, wear resistance and ease of maintenance, makes Rubio Monocoat LED Oil a perfect partner for the project market.

When the Rubio Monocoat LED Oil comes into contact with LED light, the oil will cure instantly and the floor can be immediately walked on. Such a time-saver will sound like music to the ears for project developers, who always face time constraints.



## The unique characteristics

- > Apply in just 1 coat
- >0% VOC
- » Natural look and feel like with Rubio Monocoat oxidative finishing > Lasting protection and colouring of the wood
- > Easy to maintain with Rubio Monocoat product range
- > Easy to use, no overlaps possible
- Can be used on almost all wood types

## Colours

Rubio Monocoat LED Oil is available in 40 different colours. The wood is coloured and protected in one single layer without compromising the natural feel and look. The colours can also be mixed.

These 40 colours are the same as in our Rubio Monocoat Oil Plus 2C range (page 20).

\* The colour Silver Grey is not available for Rubio Monocoat LED Oil.



#### **SMALL ECOLOGICAL FOOTPRINT**

LED lights clearly have a much smaller ecological footprint than UV lights. They contain no mercury, emit no unpleasant odour, and there is no ozone emission. The latter saves industrial users a lot of money, because no exhaust has to be installed on their finishing machines. In addition, LED does not require special chemical waste processing, in contrast to mercury bulbs and they are largely recyclable.



#### **ENERGY-EFFICIENT**

When using traditional (UV) lightbulbs the warming up and cooling off times of the lights need to be taken into account. Continually switching them on and off can also greatly affect the aging process of the lightbulbs. LED lights, on the other hand, are less sensitive to warm-up time, have a longer lifespan and are fully operational immediately after switching on so that work can be done guickly and efficiently.

LED lights can simply be connected to the electricity network. Expensive investments in a high voltage cabin are not required.



## WOOD CAN BE WALKED ON IMMEDIATELY

After the wood has been treated with Rubio Monocoat LED Oil it can be cured instantly with LED light. This can be applied both industrially and on-site. The wood can be walked on or packaged immediately after treatment, resulting in enormous time savings. The Rubio Monocoat LED technology is therefore the best partner for the project market, where time is always a challenge.



### SHOCK-RESISTANT

LED lights are very shock-resistant. They also tolerate cold and vibrations much better than other lights. Particularly for on-site applications, this is a great advantage.

## **OPTIMUM YIELD**



immediately after curing!

# IMPORTANT

Investing in LED as technology for colouring and protecting wood is certainly very cost-effective. The cost of the purchase of LED curing equipment (industrial / on-site) is negligible compared to the savings that LED technology brings with it. In addition to a significantly longer service life of the LED lights, and remarkable savings in energy, LED technology particularly has great time savings as an advantage. Because the finished wood is cured instantly after contact with LED light, there are no curing times that need to be respected and the project can be delivered

> It is very important to not expose the Rubio Monocoat LED Oil to direct daylight. When the LED Oil comes in contact with daylight, the oil will dry and can no longer be processed as a result. Windows should be blinded during the application.



# **EXTRA**

RUBIO ENVIRONMENT & SAFETY RUBIO ACADEMY. RUBIO OFFICES....

74

## **RUBIO MONOCOAT**

## ENVIRONMENTALLY-CONSCIOUS PRODUCTS WHICH ARE SAFE FOR BOTH THE USER AND THEIR ENVIRONMENT

All of Rubio's employees live and breathe wood. The goal of Rubio Monocoat's products is to protect the natural beauty of wood in all its amazing shades while also increasing its lifespan. Our focus is on maintaining the natural look and feel of the wood.



#### Rubio Monocoat, the first oil which actually contains 0% VOC

Back during the development phase of Rubio Monocoat's first oil - three years before the introduction of the first VOC regulations - we decided to set the bar high when it came to the emission of hazardous vapours during the application of our products. We expressly decided not to work with a 'low-level of VOC emissions' but instead decided to opt for 0% VOC.

Rubio Monocoat oil is based on molecular bonding. This means that all dangerous materials can be excluded without having to lower our quality standards. We are proud to conclude that from the very beginning we have set emission standards that are stricter than those which have been prescribed in the legislation dating back to 2010.

#### What are VOCs?

'Volatile Organic Compounds' is a generic term for the chemical substances that evaporate into the air after applying oil. Organic refers to the chemical composition of the components and volatile refers to the fact that they evaporate while drying.

#### Why are they hazardous?

Using products that contain VOCs releases vapours that are hazardous to both man and the environment. Excessive contact with VOCs can cause allergic reactions, breathing problems and eye problems. Furthermore, they affect the ozone layer and increase the greenhouse effect. No wonder that legislative bodies have found it necessary to intervene.

In spite of the hazardous characteristics demonstrated in VOCs, manufacturers refuse to stop using them altogether. They reduce their content to the lowest possible quantity, but they often do not abandon VOCs completely. This is because VOCs contribute to a large extent to the optimal workability of the traditional woodfinishing products. The action of Rubio Monocoat, however, is based on molecular bonding: a revolutionary technology in which the hazardous factors are eliminated while guaranteeing incontestable quality.



## International certificates

Our focus on sustainable entrepreneurship is reflected in the certificates our products have been awarded by numerous independent, international institutes. A list of the most important certificates we have been awarded:

#### > Eurofins Indoor Air Comfort Gold

Rubio Monocoat is the first in the wood treatment sector to get the Eurofins Indoor Air Comfort Gold label. This shows the focus we put on quality and the contribution to a healthy environment. The label unites the most relevant emission specifications and requirements in Europe. It guarantees our customers that we will continue to meet the expected strict standards regarding emission in the coming years.

#### › Ü Label – DiBt

Official, independent, German institute which tests the emissions released by industrial products used indoors. This label is mandatory for each product used in public spaces like doctor's practices, hospitals, offices and shops.

#### › A+ label

French legislation which measures the number of VOCs in products and which awards a grade from A+ (lowest emission) to C (highest emission).

#### > FR-certificate BFL-S1

The Rubio Monocoat FR Oil System, our flame-retardant oil system, has been tested in accordance with the following standards: EN 13501-1, EN ISO 11925-2 and EN ISO 9239-1. Achieving a Bfl s1 rating is a first. The B-certificate is the highest classification ever achieved by an oil system. The s1 refers to the extent that smoke development is limited. This is something we consistently strived to achieve during the development phase.

#### > Toy safety EN 71-3


This European guideline regulates the migration of certain hazardous elements like barium, cadmium and mercury etc. in different types of toys. The decision reflects that wood treated with Rubio Monocoat Oil Plus 2C or Rubio Monocoat Hybrid Wood Protector is safe for children.

#### › Food Contact Compliance

As our product lives up to the European toy standard, we also wanted to make sure that our Rubio Monocoat Oil Plus 2C can be used on wood that comes into contact with food. Eurofins has tested Rubio Monocoat Oil Plus 2C according to underlying specification of European Framework Regulation 1935/2004 for Food Contact Materials, and the test results show that Rubio Monocoat Oil Plus 2C is in full compliance, when applied to a wooden surface. This means that cutting boards, kitchen worktops, tabletops, etc. that have been treated with Rubio Monocoat Oil Plus 2C are also safe for household use which becomes more and more a recommendation for a lot of projects.

#### › M1

The aim of this classification is to enhance the development and use of low-emitting building materials. The classification presents emission requirements for the materials used in ordinary work spaces and residences with respect to good indoor air quality. M1 stands for low emissions.



# **RUBIO ACADEMY**

## EXPERIENCE AND KNOWLEDGE AT THE SERVICE OF OUR CUSTOMER



## **Rubio Academy - customized training for clients**

What exactly does 'sanding according to the rules' entail? Which pre-colouring provides the best result on a particular type of wood? What should you mainly take into account when you select a certain product?

These questions and many others are clearly answered during training by our specialists in the Rubio Academy.

After a short theoretical part, you immediately start gaining practical knowledge. Depending on the professional area of the customer, this takes place in a hall where a full industrial set-up is found or at the site organized for manual applications. A combination of both is also possible!

#### Test environment - we are sure of what we promise

Our products are distributed to customers only after a thorough testing phase in our lab and in practice halls. In this environment our specialists test the various application methods, consumption is measured, and drying times are monitored. After drying, the test boards are still not spared. They still have to be tested on their resistance to liquids and scratches. All this with one objective in mind: to guarantee that an Rubio Monocoat product actually lives up to what we promise.



LEFT: GINO DEWAELE - OUR ON-SITE SPECIALIST **RIGHT: PATRICK AELBRECHT - OUR INDUSTRIAL SPECIALIST** 

#### **Contact us**

Interested in customized training for your sales people or customers? Send an email to academy@rubiomonocoat.com with your specific wishes.

# **RUBIO OFFICES**

## RUBIO MONOCOAT, A RAPIDLY EXPANDING BRAND



## Things are happening at Rubio Monocoat!

To incorporate the constant growth and because we invest in a high level of service, our company structure is undergoing some drastic changes. In the summer of 2016, a completely new factory was put into operation, which is devoted solely to Rubio Monocoat products. In addition to a bigger stock, all processes are being automated, both administrative, and, for example, filling, labelling and packaging orders. This will enable us to deliver our products and services even faster and more efficiently.



## **Branch Offices**

Africa • Australia • Austria • Azerbaijan • Belarus • Belgium (Headoffice) & Luxembourg Bosnia • Bulgaria • Canada • Chili • China • Croatia • Czech Republic • Denmark • Estonia Finland • France • Germany • Greece • India • Ireland • Italy • Japan • Jordan • Kazakhstan Kosovo • Latvia • Lithuania • Macedonia • Mexico • Middle East • Moldova • Montenegro New Zealand • Netherlands • Norway • Peru • Poland • Portugal & Spain • Romania • Russia Serbia • Singapore • Slovenia • South Korea • Sweden • Switzerland • Taiwan • Turkey United Kingdom • United States • Ukraine • Vietnam



# WELCOME TO THE RUBIO MONOCOAT FAMILY

More than 2 countries - 50.000.000 m<sup>2</sup> treated wood per year



Rubio Monocoat Head office • Roeselaarsestraat 535, 8870 lzegem (Belgium) Tel. +32 (0)51 30 80 54 • info@rubiomonocoat.com • www.rubiomonocoat.com