How to Measure Your Mirror



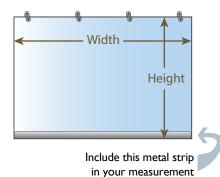
Fill out the measurements below and you'll have everything you need to order. Questions? Phone: 866.304.6283 info@mirrormate.com

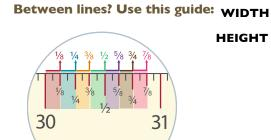
Mirror sizes vary, so each mirror MUST be measured separately.

YOUR FRAME CHOICE

Qty. or Room	Qty. or Room Qty. or Room
Master	
NAME Bellemeade	

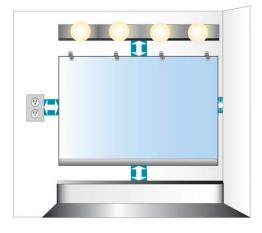
Step 1: MIRROR MEASUREMENTS





48 112 **HEIGHT** 36 5 8

Step 2: MIRROR PLACEMENT





5/8"+ TOP **LEFT** 3/4" 0 **RIGHT** воттом 3/8

COLOR

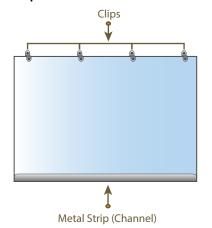
Silver

Why do we need this information?

When possible we extend the frame beyond the mirror up to 5/8" to hide the mirror's edge.

Measure distance from each edge of mirror to nearest wall, outlet, backsplash, etc. No room? No problem. Just enter 0. More than 5/8"? Just enter 5/8"+.

Step 3: MIRROR ATTACHMENT





CHECK SIDES MIRROR HAS **CLIPS OR A METAL STRIP**

NONE | None

NOTE: Do your clips look like this? Yes I" long and I" wide plastic? If \boldsymbol{Yes} , they may not work with the frame.

We will send replacement clips FREE.

☐ None ■ None ☐ Yes ☐ Yes