EQ Corner Bracket Wall:Ceiling

Version 1.1

Installation Guide

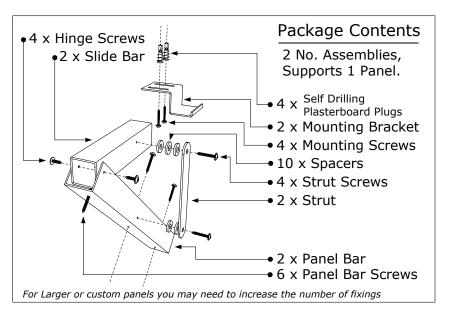
Supported Products

Spectrum 2.0 Tiles and Bass Traps Including:

L5 Tile L10 Tile L10 Bass Trap L10C Corner Bass Trap

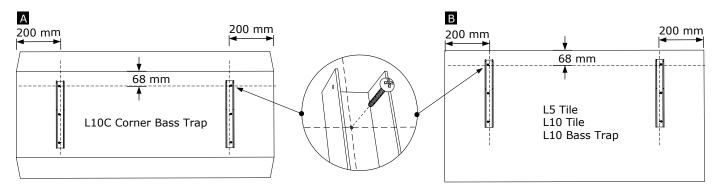
Glasswool and mineral fibre products are NOT supported.

NOTE: We cannot guarantee the supplied fixings are suitable for all ceilings. We recommend you consult a professional before you proceed.



1

Connect the panel bars to the back of the panel as shown in drawings \bf{A} and \bf{B}




2

Once the panel bar is fixed to the panel, attach the slide bar and strut as shown below.

Ensure the fixings mirror each other with the strut on the outer sides.

3 No. spacers on slide bar; 2 No. on panel bar





EQ Corner Bracket Wall:Ceiling

