

Remote Lamps for LED Exit, Combo or Emergency Units

Model:

LED Series

Date:

The MLED Series is a multi-voltage, high-performance, highimpact thermoplastic adjustable LED lamp head designed to increase center-to-center spacing. Suitable for indoor and outdoor applications.

## FEATURES AND BENEFITS

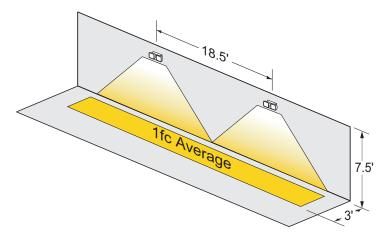
- Compatible with CLED, LED-90, LED-95, LED-RX, NFT, RS2, VEX-R, VEX-WPC, VEX-WPCR, or VLED-EL90 units only
- Each 1.5 Watt lamp head contains twelve long-lasting, efficient, ultra-bright white LEDs in a high-performance reflector with glass lens (outdoor) or plastic lens (indoor)
- · All models include mounting plate
- Operating Voltages: 3.6V, 6V, 9.6V & 12V
- Temperature rating of -20°C to 50°C (-4°F to 122°F)
- Optional Wet Location rating (WP) available for outdoor applications
- Rugged, injection-molded 5VA flame retardant, high-temperature thermoplastic housing
- · Adjustable LED lamp heads optimize spacing
- · Low cost easy installation
- Single and double head configurations available
- · Suitable for ceiling or wall mount
- Standard finishes: black or white for indoor, black, gray or white for outdoor
- UL 924 Listed

## WARRANTY

Any component that fails due to manufacturing defect is guaranteed for five years. The warranty does not cover physical damage, abuse or instances of uncontrollable natural forces. See the full Exitronix warranty document for detailed information. (Terms and Conditions Apply)

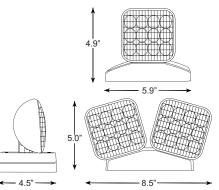
## SAMPLE PHOTOMETRICS

Using multiple MLED (1.5 Watt lamps) units mounted at a typical 7.5' height delivers 18.5' on-center spacing with a 3' wide path of egress.

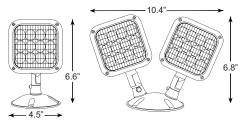


Specifications are subject to change without notice. Installation must be performed in accordance with Barron Lighting Group installation instructions.





## **Outdoor (WP Option)**





ORDERING INFORMATION	Example: MLED1-B-G2-WP	
Series <sup>1</sup>	Finish	Options
MLED1 = Single Remote Lamp	B = Black	G2 <sup>3</sup> = Self-test/Self-diagnostics Compatible
MLED2 = Double Remote Lamp	G² = Gray	WP = Weatherproof Applications
	W = White	
Notes		

<sup>1</sup> MLED series compatible with CLED, LED-90, LED-95, LED-RX, NFT, RS2, VEX-R, VEX-WPC, VEX-WPCR, or VLED-EL90 units only

<sup>2</sup> Available only with WP option

<sup>3</sup> Unit powering remote lamp head must also have G2 option

Specifications are subject to change without notice. Installation must be performed in accordance with Barron Lighting Group installation instructions.

