PRODUCT CATALOG

20 20













GAS & DUAL FUEL RANGES
OUTDOOR KITCHEN
RANGE TOPS . HOODS
WINE COOLERS
DISHWASHERS
REFRIGERATORS
COOKWARE
ACCESORIES





STYLE AND SIMPLICITY

WWW.KUCHT.COM

INDEX -






















KRG**4804**U



FEATURES

- 3X 15,000 BTU DUAL BURNERS WITH SIMMER,
- 3X 12,000 BTU BURNERS, 1X 18,500 BTU GRIDDLE
- 6.7 CU.FT. OVEN
- EXTRA LARGE OVEN WINDOW
- HEAVY DUTY CAST-IRON COOKING GRATES
- MANUAL OVEN CONTROL
- ELECTRONIC IGNITION W/AUTO RE-IGNITION
- MANUAL CONVECTION COOKING MODE
- INCLUDES BROIL PAN
- FULL STAINLESS STEEL SIDE PANELS
- PROFESSIONAL HANDLE
- HIGH QUALITY CONTROL KNOBS
- FULLY ADJUSTABLE HEAVY-DUTY LEGS



OVEN 30" UNIT

- 4.2 CU.FT. OVEN CAPACITY
- 22.000 BTU CONVECTION OVEN
- 16,500 BTU INFRARED BROILER
- BLUE PORCELAIN OVEN INTERIOR
- HEAVY DUTY OVEN FAN
- 2 HALOGEN LIGHTS

OVEN 18" UNIT

- 2.5 CU.FT OVEN CAPACITY
- 15.000 BTU TUBE BURNER
- BLUE PORCELAIN OVEN INTERIOR
- 1 HALOGEN LIGHT

NEW KNOB COLORS AVAILABLE





(III) ROYAL BLUE (III) TUXEDO BLACK (III) CLASSIC SILVER



DIMENSIONS

OVERALL HEIGHT: 36" (without backsplash)

40" (with backsplash)

OVERALL WIDTH: 48" OVERALL DEPTH: 28-7/8"

ELECTRICAL REQUIREMENTS

120V/60HZ/15 OR 20A



KRG**3618**U

FEATURES

- 1X 18,000 BTU BURNER, 2X 15,000 BTU DUAL BURNERS WITH SIMMER, 3X 12,000 BTU BURNERS
- 22,000 BTU CONVECTION OVEN
- 16,500 BTU INFRARED BROILER
- 5.2 CU.FT. OVEN
- BLUE PORCELAIN OVEN INTERIOR
- EXTRA LARGE OVEN WINDOW
- BLACK PORCELAIN TOP
- HEAVY DUTY CAST-IRON COOKING GRATES
- MANUAL OVEN CONTROL
- ELECTRONIC IGNITION WITH AUTO RE-IGNITION

KUCHT

NEW KNOB COLORS AVAILABLE





ROYAL BLUE TUXEDO BLACK CLASSIC SILVER





- MANUAL CONVECTION COOKING MODE
- INCLUDES BROIL PAN
- 2 RACKS
- 4" STAINLESS STEEL BACKSPLASH
- 2 HALOGEN INTERIOR LIGHTS
- 2 LAYERS GLASS WINDOW
- FULL STAINLESS STEEL SIDE PANELS
- PROFESSIONAL HANDLE
- HIGH QUALITY CONTROL KNOBS
- FULLY ADJUSTABLE HEAVY-DUTY LEGS



DIMENSIONS

OVERALL HEIGHT: 36" OVERALL WIDTH: 36" OVERALL DEPTH: 28-7/8"

ELECTRICAL REQ. 120V/60HZ/15 OR 20A





NEW KNOB COLORS AVAILABLE

march Royal blue tuxedo black cassic silver

- MANUAL CONVECTION COOKING MODE
- INCLUDES BROIL PAN
- •2 RACKS
- 4" STAINLESS STEEL BACKSPLASH
- •2 HALOGEN INTERIOR LIGHTS
- •2 LAYERS GLASS WINDOW
- FULL STAINLESS STEEL SIDE PANELS
- PROFESSIONAL HANDLE
- HIGH QUALITY CONTROL KNOBS
- FULLY ADJUSTABLE HEAVY-DUTY LEGS

DIMENSIONS

OVERALL HEIGHT: 36"
OVERALL WIDTH: 36"
OVERALL DEPTH: 28-7/8"

ELECTRICAL REQ. 120V/60HZ/15 OR 20A





KRG**3080**U



FEATURES

- 1X 18,000 BTU BURNER, 1X 15,000 BTU DUAL BURNER WITH SIMMER, 2X 12,000 BTU BURNERS
- 22,000 BTU CONVECTION OVEN / 15,000 BTU TUBE BURNER BROILER
- 4.2 CU.FT. OVEN
- BLUE PORCELAIN OVEN INTERIOR
- EXTRA LARGE OVEN WINDOW
- BLACK PORCELAIN TOP
- HEAVY DUTY CAST-IRON COOKING GRATES
- MANUAL OVEN CONTROL
- ELECTRONIC IGNITION WITH AUTO RE-IGNITION

NEW KNOB COLORS AVAILABLE







ROYAL BLUE TUXEDO BLACK CLASSIC SILVER

- MANUAL CONVECTION COOKING MODE
- INCLUDES BROIL PAN
- 2 RACKS
- 4" STAINLESS STEEL BACKSPLASH
- 2 HALOGEN INTERIOR LIGHTS
- 2 LAYERS GLASS WINDOW
- FULL STAINLESS STEEL SIDE PANELS
- PROFESSIONAL HANDLE
- HIGH QUALITY CONTROL KNOBS
- FULLY ADJUSTABLE HEAVY-DUTY LEGS



DIMENSIONS

OVERALL HEIGHT: 36" OVERALL WIDTH: 30"

120V/60HZ/15 OR 20A

ELECTRICAL REQ. OVERALL DEPTH: 28-7/8"



KRG**243**U

FEATURES

- 1X 12,000 BTU BURNER, 1X 9,000 BTU BURNER, 1X 6,000 BTU BURNER, 1X 3,500 BTU BURNER.
- 9,000 BTU BOTTOM TUBE BURNER
- 3.73 CU.FT. OVEN
- BLACK PORCELAIN DRIP PAN AND OVEN INTERIOR
- EXTRA LARGE OVEN WINDOW
- 2 OVEN RACKS
- HEAVY DUTY CAST-IRON COOKING GRATES
- MANUAL OVEN CONTROL
- FULL STAINLESS STEEL SIDE PANELS
- PROFESSIONAL HANDLE
- HIGH QUALITY CONTROL KNOBS
- FULLY ADJUSTABLE HEAVY-DUTY LEGS

NEW KNOB COLORS AVAILABLE





DIMENSIONS

OVERALL HEIGHT: 36" OVERALL WIDTH: 24" OVERALL DEPTH: 24"

ELECTRICAL REQ.

120V/60HZ/15 OR 20A











FEATURES

- 2X 9,000 BTU BURNERS / 2X 15,000 BTU BURNERS
- 22,000 BTU CONVECTION OVEN / 10,000 BTU TUBE BURNER BROILER
- 4.2 CU.FT. OVEN
- BLUE PORCELAIN OVEN INTERIOR
- EXTRA LARGE OVEN WINDOW
- BLACK PORCELAIN TOP
- HEAVY DUTY CAST-IRON COOKING GRATES
- MANUAL OVEN CONTROL
- ELECTRONIC IGNITION WITH AUTO RE-IGNITION
- MANUAL CONVECTION COOKING MODE
- INCLUDES BROIL PAN
- 2 RACKS
- 4" STAINLESS STEEL BACKSPLASH
- 2 HALOGEN INTERIOR LIGHTS
- 2 LAYERS GLASS WINDOW
- FULL STAINLESS STEEL SIDE PANELS
- PROFESSIONAL HANDLE
- HIGH QUALITY CONTROL KNOBS
- FULLY ADJUSTABLE HEAVY-DUTY LEGS



DIMENSIONS

OVERALL HEIGHT: 36" OVERALL WIDTH: 30" OVERALL DEPTH: 28-7/8"



ELECTRICAL REQ. 120V/60HZ/15 OR 20A

KNG**361**

FEATURES

- 1X 6,000 BTU BURNER / 2X 9,000 BTU BURNERS / 2X 15,000 BTU BURNERS / 1X 20,000 BTU DUAL FLAME TRIPLE CROWN BURNER WITH EXTRA LOW SIMMER
- 22,000 BTU CONVECTION OVEN
- 10,000 BTU TUBE BURNER BROILER
- 5.2 CU.FT. OVEN
- BLUE PORCELAIN OVEN INTERIOR
- EXTRA LARGE OVEN WINDOW
- BLACK PORCELAIN TOP
- HEAVY DUTY CAST-IRON COOKING GRATES
- MANUAL OVEN CONTROL





- MANUAL CONVECTION COOKING MODE
- INCLUDES BROIL PAN
- 2 RACKS
- 4" STAINLESS STEEL BACKSPLASH
- 2 HALOGEN INTERIOR LIGHTS
- 2 LAYERS GLASS WINDOW
- FULL STAINLESS STEEL SIDE PANELS
- PROFESSIONAL HANDLE
- HIGH QUALITY CONTROL KNOBS
- FULLY ADJUSTABLE HEAVY-DUTY LEGS

DIMENSIONS

OVERALL HEIGHT: 36" OVERALL WIDTH: 36" OVERALL DEPTH: 28-7/8"

ELECTRICAL REQ. 120V/60HZ/15 OR 20A



KNG481



FEATURES

- 2X 6,000 BTU BURNERS / 2X 9,000 BTU BURNERS / 2X 12,000 BTU BURNERS / 2X 20,000 BTU DUAL FLAME TRIPLE CROWN BURNER WITH EXTRA LOW SIMMER
- 6.7 CU.FT. OVEN
- EXTRA LARGE OVEN WINDOW
- HEAVY DUTY CAST-IRON COOKING GRATES
- MANUAL OVEN CONTROL
- ELECTRONIC IGNITION W/AUTO RE-IGNITION
- MANUAL CONVECTION COOKING MODE
- INCLUDES BROIL PAN
- FULL STAINLESS STEEL SIDE PANELS
- PROFESSIONAL HANDLE
- HIGH QUALITY CONTROL KNOBS
- FULLY ADJUSTABLE HEAVY-DUTY LEGS

OVEN 30" UNIT

4.2 CU.FT OVEN CAPACITY
CONVECTION OVEN
22,000 BTU CONVECTION OVEN
10,000 BTU TUBE BURNER BROILER
BLUE PORCELAIN OVEN INTERIOR
HEAVY DUTY OVEN FAN
2 HALOGEN LIGHTS

OVEN 18" UNIT

2.5 CU.FT OVEN CAPACITY
10,000 BTU TUBE BURNER
BLUE PORCELAIN OVEN INTERIOR
1 HALOGEN LIGHT





DIMENSIONS

OVERALL HEIGHT: 36" (without backsplash)

40" (with backsplash)

OVERALL WIDTH: 48" OVERALL DEPTH: 28-7/8"

ELECTRICAL REQUIREMENTS







Kucht Culinary Professional 10-Piece 3-Ply Set

We bring back the art of affordable, professional class cooking for those who love to cook - whether it be for family, friends or entertaining.

Our professional-style appliances and cookware will transform your kitchen into a restaurant-quality showcase gallery.













10 PIECE SET INCLUDES:

- 7 QT. STOCK POT WITH LID
- 8.5" PASTA STEAMER/COLANDER
- · 3.4 QT, SAUTÉ PAN WITH LID
- · 3.2 QT. SAUCE PAN WITH LID
- 1.6 QT. CASSEROLE PAN WITH LID
- 10" FRY PAN



KUCHT CULINARY PROFESSIONAL **3-PLY CONSTRUCTION**

_18/10 STAINLESS STEEL INTERIOR

ALUMINIUM ALLOY CORE FOR EVEN **HEAT DISTRIBUTION**

INDUCTION CAPABLE MAGNETIC STAINLES STEEL EXTERIOR

DOUBLE-RIVETED STAINLESS STEEL CASTING HANDLES PROVIDE A COMFORTABLE GRIP AND REMAIN COOL.

DURABLE, FULL BODY 3-PLY ALLOWS GOOD TRANSMISSION OF TEMPERATURE FOR EVEN HEAT DISTRIBUTION.





KRD486F



FEATURES

- 2X 18,000 BTU BURNERS, 2X 15,000 BTU BURNERS WITH SIMMER, 2X 12,000 BTU DUAL BURNERS, 1X 18.500 BTU GRIDDLE
- 6.7 CU.FT. OVEN
- EXTRA LARGE OVEN WINDOW
- HEAVY DUTY CAST-IRON COOKING GRATES
- MANUAL OVEN CONTROL
- ELECTRONIC IGNITION WITH AUTO RE-IGNITION
- MANUAL CONVECTION COOKING MODE
- INCLUDES BROIL PAN
- FULL STAINLESS STEEL SIDE PANELS
- PROFESSIONAL HANDLE
- HIGH QUALITY CONTROL KNOBS
- FULLY ADJUSTABLE HEAVY-DUTY LEGS

OVEN 30" UNIT

- 4.2 CU.FT OVEN CAPACITY
- CONVECTION OVEN
- OVEN BAKE (TWO-ELEMENT): 3,000 W (BASE) & 850 W (TOP) BROILER HEATING ELEMENT: 3,500 W (TOP)
- PORCELAIN OVEN INTERIOR
- HEAVY DUTY OVEN FAN
- 2 HALOGEN LIGHTS

OVEN 18" UNIT

- 2.5 CU.FT OVEN CAPACITY
- BAKE ELEMENT: 2,500 W (BASE)
- PORCELAIN OVEN INTERIOR

NEW KNOB COLORS AVAILABLE





(II) ROYAL BLUE (III) TUXEDO BLACK (III) CLASSIC SILVER



DIMENSIONS

OVERALL HEIGHT: 36" (without backsplash)

40" (with backsplash)

OVERALL WIDTH: 48" OVERALL DEPTH: 28-7/8"

ELECTRICAL REQUIREMENTS





KRD366F



FEATURES

- 3X 18,000 BTU BURNERS, 2X 15,000 BTU DUAL BURNERS WITH SIMMER, 1X 12,000 BTU BURNER
- OVEN BAKE (TWO-ELEMENT): 3,000 W (BASE) & 850 W (TOP) BROILER HEATING ELEMENT: 3,500 W (TOP)
- CONVECTION OVEN 5.2 CUBIC FEET CAPACITY
- HEAVY DUTY CAST-IRON COOKING GRATES
- BLACK PORCELAIN TOP
- FULL STAINLESS STEEL SIDE PANELS
- HIGH QUALITY CONTROL KNOBS
- PORCELAIN OVEN INTERIOR
- EXTRA LARGE OVEN WINDOW

NEW KNOB COLORS AVAILABLE





(II) ROYAL BLUE (III) TUXEDO BLACK (III) CLASSIC SILVER



- MANUAL OVEN CONTROL
- ELECTRONIC IGNITION WITH AUTO RE-IGNITION
- MANUAL CONVECTION COOKING MODE
- INCLUDES BROIL PAN
- 2 RACKS
- 4" STAINLESS STEEL BACKSPLASH
- 2 HALOGEN INTERIOR LIGHTS
- 2 LAYERS GLASS WINDOW
- PROFESSIONAL HANDLE
- FULLY ADJUSTABLE HEAVY-DUTY LEGS





DIMENSIONS

OVERALL HEIGHT: 36" OVERALL WIDTH: 36"

OVERALL DEPTH: 28-7/8"


ELECTRICAL REQ.

FEATURES

- 1X 18,000 BTU BURNER, 1X 15,000 BTU DUAL BURNER WITH SIMMER, 2X 12,000 BTU BURNERS
- OVEN BAKE (TWO-ELEMENT): 3,000 W (BASE) & 850 W (TOP)
- BROILER HEATING ELEMENT: 3,500 W (TOP)
- 4.2 CUFT OVEN
- PORCELAIN OVEN INTERIOR
- EXTRA LARGE OVEN WINDOW
- BLACK PORCELAIN TOP
- HEAVY DUTY CAST-IRON COOKING GRATES
- MANUAL OVEN CONTROL
- ELECTRONIC IGNITION WITH AUTO RE-IGNITION







- MANUAL CONVECTION COOKING MODE
- INCLUDES BROIL PAN
- 2 RACKS
- 4" STAINLESS STEEL BACKSPLASH
- 2 HALOGEN INTERIOR LIGHTS
- 2 LAYERS GLASS WINDOW
- FULL STAINLESS STEEL SIDE PANELS
- PROFESSIONAL HANDLE
- HIGH QUALITY CONTROL KNOBS
- FULLY ADJUSTABLE HEAVY-DUTY LEGS

NEW KNOB COLORS AVAILABLE

ROYAL BLUE TUXEDO BLACK CLASSIC SILVER





DIMENSIONS

OVERALL HEIGHT: 36" OVERALL WIDTH: 30"

OVERALL DEPTH: 28-7/8"

ELECTRICAL REQ.





KRT301GU

FEATURES

- 2X 18,000 BTU BURNERS, 2X 12,000 BTU BURNERS
- BLACK PORCELAIN TOP
- HEAVY DUTY CAST-IRON COOKING GRATES
- ELECTRONIC IGNITION WITH AUTO RE-IGNITION
- 4" STAINLESS STEEL BACKSPLASH
- FULL STAINLESS STEEL SIDE PANELS
- HIGH QUALITY CONTROL KNOBS



DIMENSIONS

OVERALL HEIGHT: 7.5" OVERALL WIDTH: 30" OVERALL DEPTH: 27"

ELECTRICAL REQ.

120V



KRT361GU



FEATURES

- 1X 18,000 BTU BURNER, 2X 15,000 BTU DUAL BURNERS WITH SIMMER, 3X 12,000 BTU BURNERS
- BLACK PORCELAIN TOP
- HEAVY DUTY CAST-IRON COOKING GRATES
- FULL STAINLESS STEEL SIDE PANELS
- ELECTRONIC IGNITION WITH AUTO RE-IGNITION
- HIGH QUALITY CONTROL KNOBS
- ILLUMINATED TURN KNOB CONTROLS

NEW KNOB COLORS AVAILABLE





ROYAL BLUE TUXEDO BLACK CLASSIC SILVER



DIMENSIONS

OVERALL HEIGHT: 7,5" OVERALL WIDTH: 36" OVERALL DEPTH: 27"

ELECTRICAL REQ.

120V



KRT481GU

FEATURES

- 2X 18,000 BTU BURNERS, 2X 15,000 BTU DUAL FLAME BURNERS WITH SIMMER, 2X 12,000 BTU BURNERS, 1X 18,500 BTU GRIDDLE
- BLACK PORCELAIN TOP
- HEAVY DUTY CAST-IRON COOKING GRATES
- ELECTRONIC IGNITION WITH AUTO RE-IGNITION
- 4" STAINLESS STEEL BACKSPLASH
- FULL STAINLESS STEEL SIDE PANELS
- HIGH QUALITY CONTROL KNOBS
- •ILLUMINATED TURN KNOB CONTROLS



NEW KNOB COLORS AVAILABLE









DIMENSIONS

OVERALL HEIGHT: 9.2" OVERALL WIDTH: 48" OVERALL DEPTH: 27"

ELECTRICAL REQ. 120V

TURN YOUR AVERAGE HOME COOKING AREA INTO A **RESTAURANT- QUALITY KITCHEN.**



KRH3010A | KRH3610A | KRH4810A |



FEATURES

- HIGH QUALITY 1.0 MM THICKNESS
- 430 GRADE STAINLESS STEEL
- FOUR SPEED BLOWER: 385 CFM, 490 CFM, 615 CFM AND 900 CFM
- QUIET OPERATION MODE
- LCD DISPLAY WITH SENSOR TOUCH AND REMOTE CONTROL
- STAINLESS STEEL BAFFLE FILTERS DISHWASHER FRIENDLY
- 2X 1.5-WATT LED LAMPS. (4X 1.5WATT LED LAMP FOR THE 48" MODEL)
- OFF TIME-DELAY FUNCTION
- 7 IN. VENTILATION PIPE INNER DIAMETER
- TWO 16 IN. ADJUSTABLE CHIMNEY

WALL MOUNTED HOOD

To add the finishing touch to any gourmet kitchen, pair your Kucht pro-style range with this professional stainless steel wall-mounted Kucht range hood that will give you serious cooking power whith a quiet performance.

Equipped with dishwasher safe baffle filters, 4 speed controls, LED lights. It's everything a demanding cook could ask for in a professional hood.



KRH3011A KRH3611A WALL MOUNTED HOOD

- HIGH QUALITY 1.0 MM THICKNESS
- 430 GRADE STAINLESS STEEL
- FOUR SPEED BLOWER: 385 CFM, 490 CFM, 615 CFM AND 900 CFM QUIET OPERATION MODE
- LCD DISPLAY WITH SENSOR TOUCH AND REMOTE CONTROL
- STAINLESS STEEL BAFFLE FILTERS DISHWASHER FRIENDLY
- 2X 1.5-WATT LED LAMPS
- OFF TIME-DELAY FUNCTION
- 7 IN. VENTILATION PIPE INNER DIAMETER
- TWO 16 IN. ADJUSTABLE CHIMNEY
- 2 YEARS WARRANTY FOR PARTS AND LABOR





ISLAND HOOD KRH3613|S

FEATURES

- HIGH QUALITY 1.00MM THICK STAINLESS STEEL
- REMOTE CONTROL
- DUAL SIDE TOUCH CONTROL
- RATED POWER: 900 CFM
- VENTILATION PIPE INNER DIAMETER 7"
- 4 SPEED LCD SWITCH WITH SENSOR TOUCH / 385 CFM. 490 CFM, 615 CFM AND 900 CFM
- 4X 1.5W LED LAMPS
- STAINLESS STEEL BAFFLE FILTER, DISHWASHER FRIENDLY
- 2X 16 IN. ADJUSTABLE CHIMNEY



LCD DISPLAY ON BOTH SIDES

ISLAND HOOD KRH4812IS KRH3612IS

- HIGH QUALITY 1.00MM THICK STAINLESS STEEL
- REMOTE CONTROL
- DUAL SIDE TOUCH CONTROL
- RATED POWER: 900 CFM
- VENTILATION PIPE INNER DIAMETER 7"
- 4 SPEED LCD SWITCH WITH SENSOR TOUCH / 385 CFM, 490 CFM, 615 CFM AND 900 CFM
- •4X 1.5W LED LAMPS
- STAINLESS STEEL BAFFLE FILTER, DISHWASHER FRIENDLY
- •2X 16 IN. ADJUSTABLE CHIMNEY
- 2 YEARS WARRANTY FOR PARTS AND LABOR





KRH3001U | KRH3601U | KRH4801U

UNDER CABINET HOOD

This powerful pro-style range hood will give proper ventilation to your Kucht pro-style range with high BTU output while performing in a quiet operation with 4 noise levels.

LCD display with sensor touch allows you to choose the right speed. Includes remote control for those who prefer to operate the unit from a hand-held device.

Our stylish range hood comes with two stainless steel baffle (three on the 48" model) filters that are also dishwasher friendly.





- HIGH QUALITY 1.0 MM THICKNESS 430 GRADE STAINLESS STEEL
- FOUR SPEED BLOWER: 385 CFM, 490 CFM, 615 CFM AND 900 CFM
- QUIET OPERATION WITH 4 NOISE LEVELS OF 1.5 SONE (46 DB), 3.5 SONE (58 DB), 5.3 SONE (64 DB) AND 7.5 SONE (69 DB)
- LCD DISPLAY WITH SENSOR TOUCH AND REMOTE CONTROL
- STAINLESS STEEL BAFFLE FILTERS DISHWASHER FRIENDLY
- 2X 1.5-WATT LED LAMP (3X 1.5-WATT LED LAMP FOR THE 48" MODEL)
- OFF TIME-DELAY FUNCTION
- 7 IN. VENTILATION PIPE INNER DIAMETER
- •2 YEARS WARRANTY FOR PARTS AND LABOR





KRH3002U KRH3602U KRH4802U



UNDER CABINET HOOD

High quality 1.0 mm thickness 430 grade stainless steel pro-style range hood will enhance the look of your gourmet kitchen.

This pro-style range hood features 4 powerful blowers of 385 CFM, 490 CFM, 615 CFM and 900 CFM that will give you different levels of airflow and capture smoke and cooking odors in a quiet operation.

15 minute delay-off feature keeps hood running after cooking to ensure smoke and odors have cleared the environment.

- HIGH QUALITY 1.0 MM THICKNESS 430 GRADE STAINLESS STEEL
- FOUR SPEED BLOWER: 385 CFM, 490 CFM, 615 CFM AND 900 CFM
- QUIET OPERATION WITH 4 NOISE LEVELS OF 1.5 SONE (46 DB), 3.5 SONE (58 DB), 5.3 SONE (64 DB) AND 7.5 SONE (69 DB)
- LCD DISPLAY WITH SENSOR TOUCH AND REMOTE CONTROL
- STAINLESS STEEL BAFFLE FILTERS DISHWASHER FRIENDLY
- 2X 1.5-WATT LED LAMP (3X 1.5WATT LED LAMP FOR THE 48" MODEL)
- OFF TIME-DELAY FUNCTION
- 7 IN. VENTILATION PIPE INNER DIAMETER
- 2 YEARS WARRANTY FOR PARTS AND LABOR









UNDER CABINET HOOD

This powerful pro-style range hood will give proper ventilation to your Kucht pro-style range with high BTU output while performing with a quiet operation and with 4 noise levels.

Our stylish range hood comes with two stainless steel baffle filters that are also dishwasher friendly.

FEATURES

- HIGH QUALITY 1.0 MM THICKNESS 430 GRADE STAINLESS STEEL
- FOUR SPEED BLOWER: 385 CFM, 490 CFM, 615 CFM AND 900 CFM
- QUIET OPERATION WITH 4 NOISE LEVELS OF 1.5 SONE (46 DB), 3.5 SONE (58 DB), 5.3 SONE (64 DB) AND 7.5 SONE (69 DB)
- TWO STAINLESS STEEL BAFFLE FILTERS DISHWASHER FRIENDLY
- 2X 1.5-WATT LED LAMPS
- OFF TIME-DELAY FUNCTION
- 7 IN. VENTILATION PIPE INNER DIAMETER
- 2 YEARS WARRANTY FOR PARTS AND LABOR



UNDER CABINET HOOD

KRH**4805**U

- HIGH QUALITY 1.0 MM THICKNESS 430 GRADE STAINLESS STEEL
- FOUR SPEED BLOWER: UP TO 1200 CFM
- QUIET OPERATION WITH 4 NOISE LEVELS OF 1.5 SONE (46 DB), 3.5 SONE (58 DB), 5.3 SONE (64 DB) AND 7.5 SONE (69 DB)
- FOUR SPEED STAINLESS STEEL PUSH BUTTON CONTROL
- THREE STAINLESS STEEL BAFFLE FILTERS DISHWASHER FRIENDLY
- 3X 1.5-WATT LED LIGHTS
- 15-MINUTE OFF TIME-DELAY FUNCTION
- 2X 7" VENTILATION PIPE INNER DIAMETER
- 2 YEARS WARRANTY FOR PARTS AND LABOR







18" STAINLESS STEEL DISHWASHER 7740

FEATURES

Multiple Filter System. These mesh filters separate soiled water and clean water in different chambers. This gives you a better performance with less water and less energy.

Thanks to its Smart Wash System, it can determine the type of cycle required to clean the dishes and it will clean more efficiently every time.

Stainless steel exterior and fully integrated console with concealed electronic touch controls that are located on the front of the dishwasher for a quick access.

Stainless steel tub that resist corrosion and gives premium look helps to deliver outstanding drying performance.





YOUR BEST PARTNER IN A SMALL KITCHEN

CAPACITY

8 PLACE SETTINGS

DIMENSIONS

OVERALL HEIGHT: 32,4" OVERALL WIDTH: 17,6" OVERALL DEPTH: 22.6"

WATER FEED PRESSURE

5.8 ~ 145 PSI (0.04 ~ 1MPA)

ELECTRICAL REQ.

120V/60HZ





6502 24" STAINLESS STEEL DISHWASHER

Top Control Dishwasher in Stainless Steel with Stainless Steel Tub and Multiple Filter System



FEATURES

Silent performance at 46dBA allows you to run it day or night, even while you entertain.

Thanks to its Smart Wash System, it can determine the type of cycle required to clean the dishes and it will clean more efficiently every time.

Stainless steel exterior and fully integrated console with concealed electronic touch controls that are located on top of the dishwasher LED display for a sleeker appearance.

Stainless steel tub that resists corrosion and gives premium look helps to deliver outstanding drying performance.

Your dishes are ready to use the minute you open your dishwasher thanks to the Dual Fan System (heating drying + fan drying) that creates a sustained fresh and dry air flow to dry the dishes.

CULTERY TRAY

Large capacity that can hold 14 place-setting due to adjustable upper rack height, stemware holders, fold down-tines in the bottom rack and a third layer cutlery basket.





DIMENSIONS

OVERALL HEIGHT: 36" OVERALL WIDTH: 23.6" OVERALL DEPTH: 26"

ELECTRICAL REQ.

120V/60HZ

CLEANING PERFORMANCE AND VERSATILITY

The Multiple Filter System gives a better performance by allowing the dishwasher to operate with less water and less energy.

Premium cleaning performance is assured by three spray arms (upper, middle and lower) and an extra vortex arm for washing heavely soiled pots and pans.



VORTEX WASH





DIFFERENT MODELS TO SUIT YOUR COLLECTION SIZE

WINE STORAGE OPTIONS DEPEND
HEAVILY ON THE SIZE OF YOUR
COLLECTION AND YOUR FUTURE CELLAR NEEDS.

WE OFFER A LARGE VARIETY OF MODELS AND ACCESSORIES THAT WILL FULFILL EVERY COLLECTOR'S EXPECTATIONS.



AT OPTIMAL TEMPERATURE

K148A12 UNDERCOUNTER | SMALL SIZE

FEATURES

- TOUCH-KEY CONTROL PANEL
- STAINLESS STEEL DOOR
- WOODEN SHELVES
- FAN COOLING SYSTEM
- COOL LED LIGHTING
- SAFETY LOCK
- AUTO DEFROST
- VOLTAGE: 110-120V/60Hz
- TEMP, RANGE 41-72 F



SIZE: 23.5" (W) x 24.6" (D) x 35" (H)







V148AH22 UNDERCOUNTER | SMALL SIZE



- DOUBLE DOORS (LEFT AND RIGHT)
- STAINLESS STEEL DOORS & HANDLES
- TOUCH-KEY CONTROL PANEL
- PULL-OUT-WITH-STOPPER BEECH SHELVES
- FAN COOLING SYSTEM FOR BALANCED STORAGE TEMPERATURE
- COOL LED LIGHTING ON EVERY LEVEL
- WATER RECEIVING PAN IN CASE OF CONDENSATE WATER
- SAFETY LOCK
- TEMP. RANGE 37-72 F

DUAL ZONE

CAPACITY 40 BOTTLES

SIZE: 23.5" (W) x 24.6" (D) x 35" (H)

BUILT-IN | MEDIUM SIZE

K280AV22

FEATURES

- DOUBLE DOORS (TOP AND BOTTOM)
- STAINLESS STEEL DOORS & HANDLES
- TOUCH-KEY CONTROL PANEL & LED DISPLAY
- PULL-OUT-WITH-STOPPER WOODEN SHELVES
- •FAN COOLING SYSTEM FOR BALANCED STORAGE TEMPERATURE
- COOL LED LIGHTING ON EVERY LEVEL
- •SAFETY LOCK
- •TEMP. RANGE **37-72 F**

DUAL ZONE

CAPACITY **84 BOTTLES**SIZE: 23.5" (W) x 24.6" (D) x 57.6" (H)









K430AV22 BUILT-IN | LARGE SIZE

FEATURES

- STAINLESS STEEL DOORS & HANDLES
- TOUCH-KEY CONTROL PANEL
- WOODEN SHELVES
- FAN COOLING SYSTEM
- COOL LED LIGHTING
- SAFETY LOCK
- TEMP. RANGE 37-72 F

DUAL ZONE

CAPACITY 155 BOTTLES SIZE: 23.5" (W) x 24.6" (D) x 73.2" (H)







Dual temperature zones allow to Sleek design with glass door, wood chill both whites and reds at their temperatures better-tasting and longer-lasting wines.

LED display panel for adjusting and convenience to retrieve the wine monitoring temperature (°C/°F) for each zone.

trimmed shelves and soft blue interior display lighting in a stainless steel frame.

Adjustable roll-out racks are a real you want.

Soft blue interior LED lighting with ON/OFF switch illuminates the contents to make selection quick and easy.







FRENCH DOOR **REFRIGERATOR** IN STAINLESS STEEL

DIMENSIONS

OVERALL HEIGHT: 68 3/8" **OVERALL WIDTH: 36"** OVERALL DEPTH: 35 3/4"

CAPACITY

26.1-cu ft.

ELECTRICAL REQ. 110V/60HZ







FEATURES

- •Storage drawer has 9 pre-set temperature settings and 3 customizable settings for a total of 12 to ensure your food remains ideal for serving and maintaining freshness
- •Fully cantilevered, adjustable glass shelves providing a variety of configurations to fit wide and tall items
- Tri-level organization system with three large-capacity baskets with removable dividers and smooth-glide roll out
- Pure filtration system circulates clean, filtered air throughout the interior to prevent odor transfer with easy access to fresh ice
- Clear adjustable door bins and a locking utility bin accommodate containers of various sizes while keeping them easily visible
- •Theatre ramp-up multilevel LED lighting gradually illuminates the interior, so it's easier on your eyes during late night snack visits
- •Sliding freezer basket and a plastic basket tray keep frozen food organized, and the self-closing drawer keeps cold air inside
- Humidity-controlled crispers keep fruits and vegetables fresh
- •Temperature alarm system alerts you when there is a power failure, high temperature or the door is ajar, so you don't have to worry about spoiled food









K186PO

PIZZA OVEN

OUTDOOR KITCHENS ARE QUITE COMMON
AS PART OF TRADITIONAL HOUSE DESIGNS.
THEY ARE BASICALLY AN EXTENSION OF THE
INTERIOR LIVING SPACES AND A WONDERFUL
PLACE TO SPEND TIME DURING SUMMER.

SOME ARE FITTED WITH ACCESSORIES LIKE PIZZA OVENS, FIREPLACES OR GRILLS, WHICH MAKES THEM PERFECT FOR ENTERTAINING.











HIGH QUALITY BLACK CAST IRON WOK STAND FOR GAS HOBS.

WOK SUPPORT STAND WILL FIT 99% OF GAS HOBS.

DESIGNED SPECIFICALLY TO PROVIDE SUPPORT AND STABILITY TO FLAT OR ROUND BASED WOKS/PANS

WEIGHT 2.43 POUNDS

OVEN RACK

USE IT TO REPLACEMENT OR ADDON

AVAILABLE FOR KRG & KRD SERIES











CIGARS RACK

CIGARS AT **OPTIMAL HUMIDITY**

HYGROMETER PLACED OUTSIDE ON FRONT OF HUMIDOR FOR EASY READING.

AVAILABLE FOR K148AH22/K430AVH33


WINE BOTTLE HOLDER

45° WINE PRESENTER









KUCHT BRINGS BACK THE JOY OF COOKING TO YOUR HOME. OUR PROFESSIONAL-STYLE APPLIANCES WILL TRANSFORM YOUR KITCHEN INTO A RESTAURANT-QUALITY SHOWCASE GALLERY.

SIMPLY STATED, WE OFFER THE ART OF AFFORDABLE, PROFESSIONAL CLASS COOKING FOR THOSE WHO LOVE TO COOK - WHETHER IT BE FOR FAMILY, FRIENDS OR ENTERTAINING.

HEADQUARTERED IN CLIFTON, NEW JERSEY, KUCHT IS MAKING ITSELF KNOWN FAR AND WIDE IN THE WORLD OF PROFESSIONAL CLASS RANGES AND KITCHEN APPLIANCES.

EACH KUCHT RANGE AND APPLIANCE IS MADE WITH THREE THINGS IN MIND:

FUNCTIONALITY - EVERYTHING WE OFFER MUST WORK AS PROMISED...

QUALITY - EACH PIECE MUST BE BUILT TO LAST, AND LAST...

DESIGN - YOUR NEW APPLIANCE SIMPLY HAS TO LOOK GREAT!

OF COURSE, MAKING OUR PRODUCTS AFFORDABLE IS ALSO ONE HUGE ATTRACTION TO OUR MANY SATISFIED CUSTOMERS!





TAKE OUR COOKING RANGES FOR INSTANCE. EACH IS MADE FROM HEAVY-DUTY MATERIALS - HEAVY STAINLESS STEEL, CAST IRON COOKING GRATES AND PORCELAIN TOPS. THE HIGH BTU BURNERS ARE TOP OF THE LINE, DELIVERING INSTANT HEAT - FROM A SLOW SIMMER TO A QUICK ROLLING BOIL.

THE OVEN IS ALL PORCELAIN COATED, INCORPORATING AN INTERNAL CONVECTION FAN ASSURING EVERY CORNER RECEIVES STEADY, EVEN AND CONSTANT HEAT. THANKS TO THIS SYSTEM, KUCHT RANGES AND OVENS REQUIRE LESS BAKING TIME FOR FOODS, EVEN ALLOWING THE HOME CHEF TO WORK AT LOWER TEMPERATURES THAN IT WOULD NORMALLY TAKE IN A CONVENTIONAL OVEN. FROM THE MOMENT YOU OPEN THE OVEN DOOR YOU'LL PRACTICALLY FEEL THE CAREFUL WORKMANSHIP AND ATTENTION TO DETAIL IN EVERY RANGE AND OVEN IN OUR LINE.

THE MAIN OBJECTIVE OF KUCHT IS TO MEET THE NEEDS AND EXPECTATIONS OF OUR CUSTOMERS. FOR THIS REASON, ALL OUR PRODUCTS ARE SUBJECTED TO RIGOROUS SECURITY AND QUALITY CONTROLS TO BE ABOVE THE NORTH AMERICAN SAFETY STANDARDS.

KUCHT WARRANTY COVERS DEFECTS FOR A 2 YEARS PARTS AND LABOR FROM DATE OF PURCHASE IN USA AND CANADA.







GOOD THINGS NOW DO LAST FOREVER.

2 YEARS WARRANTY

FOR PARTS AND LABOR FROM DATE OF PURCHASE AND UNLIMITED LIFETIME ONLINE SUPPORT.



UPGRADE YOUR STANDARD 2 YEAR PARTS AND LABOR WARRANTY
TO A TOTAL OF 4 YEARS.

DESIGN: LONDON DC - WWW.LONDON-DC.COM