# Scion Trinity 43" Linear Electric Fireplace



## Easy | Flexible

- Bring finishing materials right up to the edge of the fireplace for a flush look
- Flexible installation allows for 3-sided (bay), 2-sided (corner) or single-sided applications
- Adjustable heat, perfect for zone heating with up to 5,000 BTUs of output
- Four flame color themes and 14 ember bed color choices for complete customization



Specifications SF-SCT43-BK

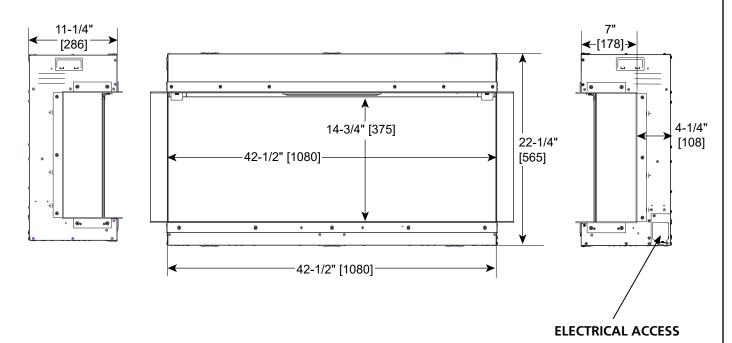


Please consult the manufacturer's installation manual for all details and requirements before making a final design layout decision.

### Scion Trinity 43" Linear Electric Fireplace

					1		
MODEL	FRONT WIDTH		FRONT HEIGHT		DEPTH		VIEWING AREA
MODEL	Actual	Framing	Actual	Framing	Actual	Framing	VIEWING AREA
SF-SCT43-BK	42-1/2" [1080]	42-3/4" [1086]	22-1/4" [565]	22-5/8" [575]	11-1/4" [286]	11-1/2" [292]	42-1/2" x 14-3/4" [1080 x 375]

LEFT SIDE VIEW FRONT VIEW RIGHT SIDE VIEW

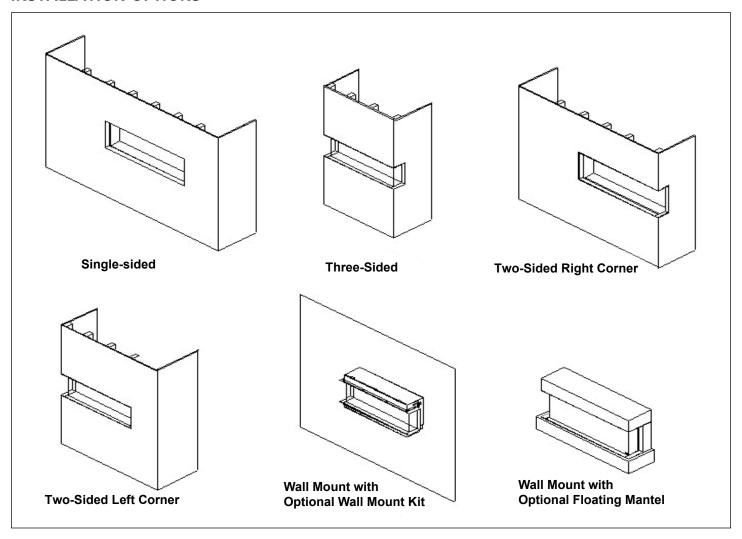


#### **ELECTRICAL CONNECTION REQUIREMENTS**

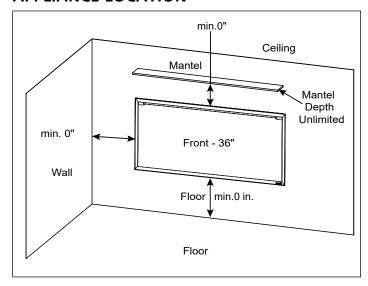
CIRCUIT	CONNECTION METHOD	BTUS
15 AMP, 120V/60 Hz	Hardwire or Plug-in	5,000

**Specifications** SF-SCT43-BK

#### **INSTALLATION OPTIONS**



#### **APPLIANCE LOCATION**



#### MINIMUM CLEARANCES TO COMBUSTIBLES

AREA	CLEARANCES
SIDES	0 "
FLOOR	0 "
TOP TO MANTEL	0 "
ВАСК	0 "
FRONT	36" [914]

Product information provided is not complete and is subject to change without notice. Product installation must adhere strictly to instructions accompanying product to avoid risk of fire and potential injury.

PRODUCT LISTING CODES		
US	CSA 22.2 No 46-M1988	
INTERNATIONAL	CSA 22.2 No 46-M1988	



