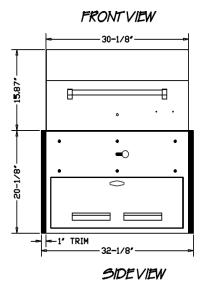
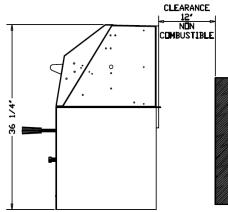
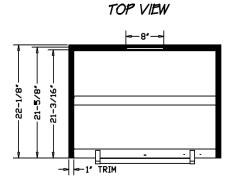
271 Fiesta Built-In Structure Dimensions







All dimensions are to finished surfaces.

Tolerances: + 1/4", -0". Any additional clearance must be within these tolerances or fit of built-in structure may be adversely affected.

FIESTA

