



# **SLB-0122**

# Side of Pole/Wall Mount Bracket (For use with Solarland® SLP010-SLP025 Panels)

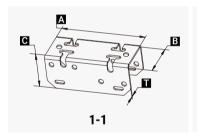
The Solarland® SLB-0122 has been specifically designed to be used with the Solarland® SLP Series panels ranging in size from 10W - 25W. This single panel, side of pole mount bracket provides a safe and secure mount to a pole, wall, fence or any flat surface.

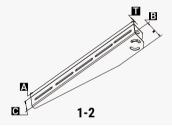
### **Specifications**

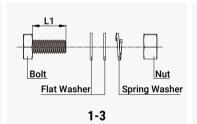
Mounting Type	Side of Pole/Wall Mount
Module Type	Specifically designed to work with Solarland SLP series panels, but can be adapted for use with other panels
Number of Modules	Mounts 1 Panel
Setting Angle	0°~90°
Wind Load	Designed to withstand wind speeds of 90mph
Snow Loading	1.1kN/m²
Warranty	5 Years



### **Components and Parts**







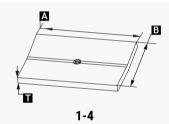
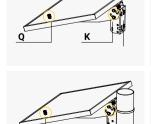
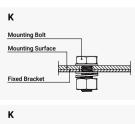


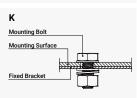
Diagram	Component	Material	Surface Treatment	Quantity	Dimensions
1-1	Fixed Bracket	5052AI	N/A	1	A=160mm[6.30in.],B=53mm[2.01in.], C=56mm[2.20in.],T=3mm[0.12in.]
1-2	Tilt Arm	5052AI	N/A	1	A=390mm[15.35in.],B=80mm[3.15in.], C=60mm[2.36in.],T=3mm[0.12in.]
1-3	Module Bolt	AISI304	N/A	4	M5X20mm[0.79in.]
1-3-1	Mounting Bolt	AISI304	N/A	4	M8X20mm[0.79in.]
1-4	Clamps	5052AI	N/A	2	A=77mm[3.03in.],B=50mm[1.97in.], T=5mm[0.20in.]

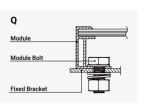
<sup>\*</sup>Note: U Bolts not provided with the kit (2 per mount required).

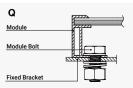
## **Mounting Diagram**











#### Note:

When using this kit with another brand of panel you may need to change the module bolts to suit themounting holes on the panel.