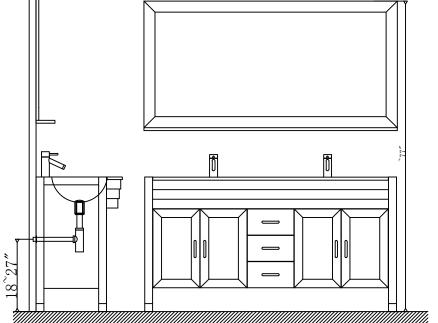
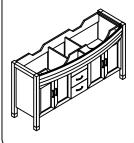


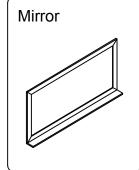
Protect all surfaces from sharp objects, high heat sources, direct prolonged sunlight and chemical hazards.

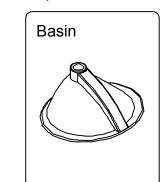
# Professional installation is recommended.

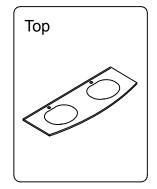


# PARTS LIST (may differ depending on purchase) Cabinet Mirror











www.avant-styles.com

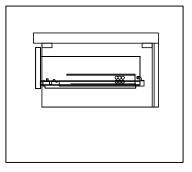
**SKU:** MD-499

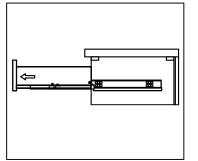
REV3.19.18

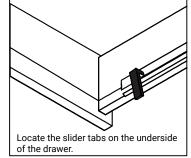
#### **REQUIRED TOOLS**



### **DRAWER REMOVAL**







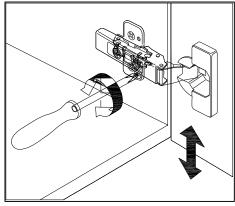
#### REMOVAL

- 1. Pull tabs toward center
- 2. Lift and pull drawer out

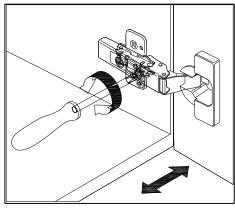
### **RE-INSTALL**

- 1. Align drawer hole with slider stud
- 2. Push tabs back in to secure

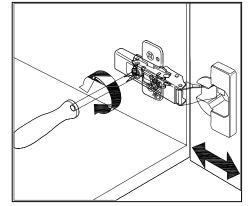
## DOOR ADJUSTMENT



Adjusts the door vertically



Adjusts the door horizontally



Adjusts the door forward and backwards



#### **INSTALLATION INSTRUCTIONS**

www.avant-styles.com

**SKU:** MD-499

REV3.19.18

