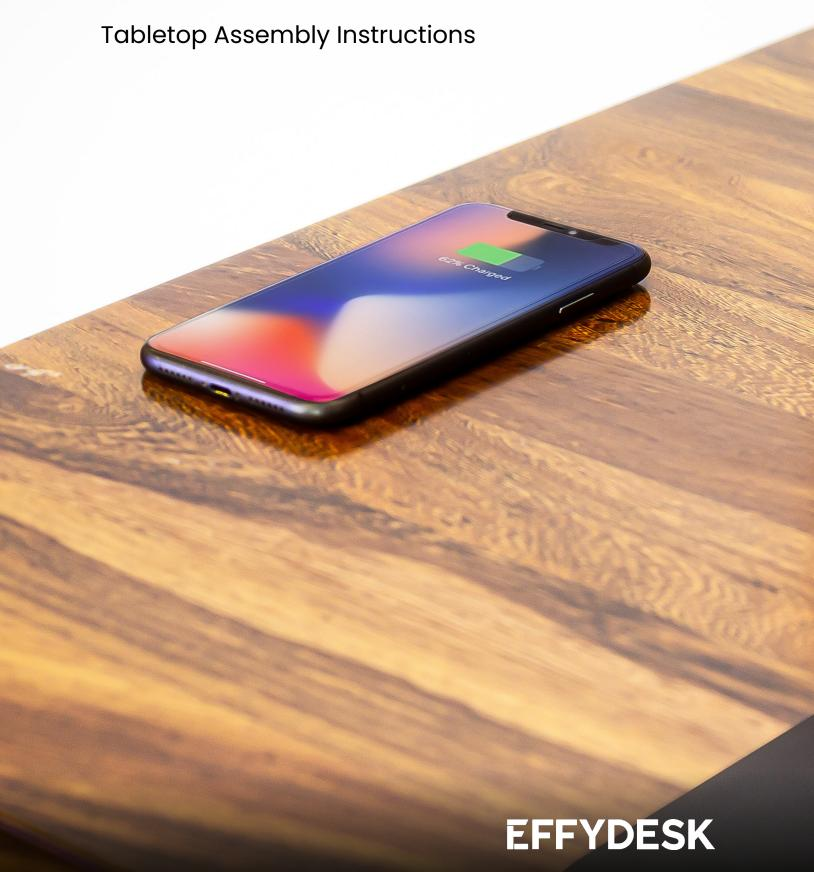
Wildwood Desk



Thanks for choosing EFFYDESK!

We hope you enjoy the most coveted solid wood tabletop. May this desk serve as a stepping stone in your journey to healthy living.

It's time to work with wonder again.

Tools Required



3mm Allen key (included)



4mm Allen key (included)



Screwdriver

Tabletop Parts



Control Box



Power Cable




Extension Cord

Step 1

Connecting your wireless charger

1.1 Begin, by taking the split cable and grabbing the rounded end. Insert this end into the wireless charging plate found underneath the solid wood table top.




1.2 For small size solid wood table tops

You must bend the wire after connecting to the wireless charging plate. This step must be done before attaching the frame. This will avoid the wireless charging cable from being compressed under the frame.

For medium and large size solid wood table tops

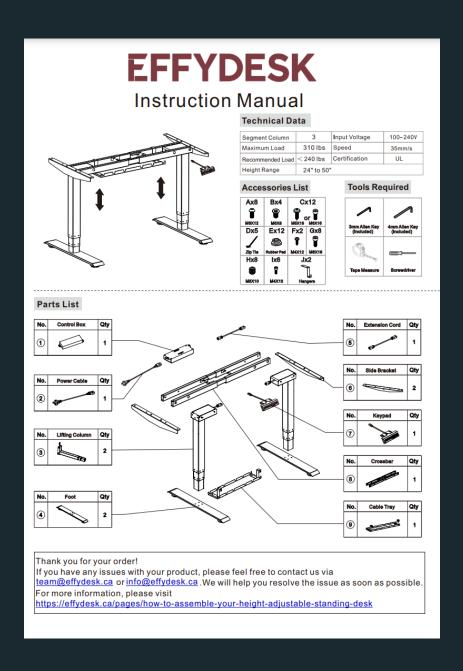
Disregard this step.



1.3 Use the last and third end of the split power cable to plug into the control box. The remaining cable end will be placed into the HS Keypad port beside ports M1 and M2.



Proceed with the Business Desk Instruction Manual OR the Home Desk Instruction Manual.



How to


Replace Wireless Charger

1 To replace the wireless charger, disconnect the power cable.



2 Remove the screws found on the wireless charging plate found underneath the tabletop. Repeat this step on the replacement wireless charging plate.





Remove the old wireless charging plate and place the new wireless charging plate in its place. Use the same 4 screws you removed from the original to attach the new wireless charging plate underneath the desk.



Replug the wireless charging cord to the new wireless charging plate. Then use the power cable to connect to a nearby outlet. Place your device right on your desk and watch as it fast charges.





Your Wildwood desk is all set!

If you have any further questions don't hesitate to email our team of lovely EFFY experts at team@effydesk.ca

In addition, you can always book an **in-person** or **virtual installation support appointment**. You can find these options on our website under the Resources tab on our main navigation menu.

EFFYDESK

#110 - 2440 Canoe Ave Coquitlam, BC V3K 6C2 team@effydesk.ca 604.715.7577 effydesk.com